



#Vape: Measuring E-Cigarette Influence on Instagram With Deep Learning and Text Analysis

Julia Vassey*, Catherine Metayer, Chris J. Kennedy and Todd P. Whitehead

The UC Berkeley Center for Integrative Research on Childhood Leukemia and the Environment, Berkeley, CA, United States

E-cigarette use is increasing dramatically among adolescents as social media marketing portrays "vaping" products as healthier alternatives to conventional cigarettes. In September 2018, the Food and Drug Administration (FDA) launched an anti-vaping campaign, in U.S. high schools, on social media and other platforms, emphasizing "The Real Cost" of e-cigarettes. Using a novel deep learning approach, we assessed changes in vaping-related content on Instagram from 2017 to 2019 and drew an inference about the initial impact of the FDA's Real Cost campaign on Instagram. We collected 245,894 Instagram posts that used vaping-related hashtags (e.g., #vape, #ejuice) in four samples from 2017 to 2019. We compared the "like" count from these posts before and after the FDA campaign. We used deep learning image classification to analyze 49,655 Instagram image posts, separating images of men, women, and vaping devices. We also conducted text analysis and topic modeling to detect the common words and themes in the posted captions. Since September 2018, the FDA-sponsored hashtag #TheRealCost has been used about 50 times per month on Instagram, whereas vaping-related hashtags we tracked were used up to 10,000 times more often. Comparing the pre-intervention (2017, 2018) and post-intervention (2019) samples of vaping-related Instagram posts, we found a three-fold increase in the median "like" count (10 vs. 28) and a 6-fold increase in the proportion of posts with more than 100 likes (2 vs. 15%). Over 70% of Instagram vaping images featured e-juices and devices, with a growing number of images depicting a "pod," the type of discrete vaping device that delivers high concentration of nicotine and is favored by novice e-cigarette users. In addition, the Instagram analytics data shared by the vaping influencers we interviewed showed underage Instagram users among their followers.

Keywords: vape, vaping, e-cigarettes, social media, instagram, deep learning, images

INTRODUCTION

Electronic nicotine delivery systems (ENDS), also known as e-cigarettes (National Institute on Drug Use, 2018), are now the most-commonly-used tobacco products among American teenagers (Centers for Disease Control and Preventions, 2019). According to the National Youth Tobacco Survey, the fraction of high-school students who reported using e-cigarettes jumped from 12% in 2017 to 28% in 2019 (Wang et al., 2019). In combination with stagnating declines in the use of other tobacco products, this considerable increase in e-cigarette consumption has reversed recent progress in controlling adolescent tobacco

OPEN ACCESS

Edited by:

Sunny Jung Kim, Virginia Commonwealth University, United States

Reviewed by:

Halil Bisgin, University of Michigan–Flint, United States Luis Mañas-Viniegra, Complutense University of Madrid, Spain

*Correspondence: Julia Vassey juliavassey@berkeley.edu

Specialty section:

This article was submitted to Health Communication, a section of the journal Frontiers in Communication

Received: 16 September 2019 Accepted: 17 December 2019 Published: 22 January 2020

Citation:

Vassey J, Metayer C, Kennedy CJ and Whitehead TP (2020) #Vape: Measuring E-Cigarette Influence on Instagram With Deep Learning and Text Analysis. Front. Commun. 4:75. doi: 10.3389/fcomm.2019.00075 use (The U.S. Food Drug Administration, 2018a; Gentzke et al., 2019; Wang et al., 2019). While the long-term health effects of e-cigarette consumption are not fully understood (American Cancer Society, 2017), e-cigarettes can harm the adolescent brain and increase susceptibility to tobacco addiction (The U.S. Department of Health Human Services, 2016; Fraga, 2019; Wang et al., 2019). As a result, youth who use e-cigarettes are more likely to subsequently try combustible cigarettes (The U.S. Food Drug Administration, 2018a). Beyond addiction, e-cigarettes pose a risk of breathing difficulties, inflammatory reactions, lowered defense against pathogens and lung diseases (Centers for Disease Control and Prevention, 2019a,b; The U.S. Food and Drug Administration, 2019d).

The design and portability of e-cigarette devices contribute to their growing popularity among young people. E-cigarettes deliver high concentrations of nicotine from a device the size of a USB flash drive (**Supplemental Figure 1**) while producing a *discreet* vapor cloud. Pod devices with disposable or refillable cartridge-based systems are particularly popular among beginner users due to their simple design and convenience (MistHub, 2015; Matt, 2018; Fraga, 2019). More experienced users may opt for larger tank systems (also called mods, box mods or subohm devices) (MistHub, 2015; Smoketastic, 2016) that must be manually-refilled with liquid (also called E-juice or E-liquid).

Young adults are exposed to e-cigarette endorsements from peers and influencers (Carbone, 2018; Dyer, 2019; The U.S. Food and Drug Administration, 2019b; VaporDNA, 2019), on social media. Exposure to social media marketing and other forms of visual advertising have been associated with increased e-cigarette use among adolescents (King et al., 2016; Maloney and Cappella, 2016; Pokhrel et al., 2017; Kim et al., 2019b; Wang et al., 2019). Instagram is one platform popular with U.S. teenagers and young adults (Lee et al., 2015; Smith and Anderson, 2018; Clement, 2019) through which e-cigarette brands have used visual advertising to market their products (Philips, 2018; Hatchinson, 2019). Tobacco companies like JUUL (which controls 70% of the U.S. e-cigarette market) (Centers for Disease Control and Prevention, 2018; Richtel and Kaplan, 2018; Huang et al., 2019; Sherman, 2019) have used Instagram to promote vaping and to brand their products as safe alternatives to conventional cigarettes (Brodwin, 2018; Dyer, 2019), perpetuating a "cost-free" mentality (The U.S. Food Drug Administration, 2018a) toward ecigarettes. In one national survey of high-school students, nearly 80% of the respondents perceived "no great risk of harm from regular use of e-cigarettes" (Johnston et al., 2019). One common misconception among users is that e-cigarette aerosol consists of innocuous water vapor (Richter, 2018). In reality, e-cigarette vapor can contain several harmful substances, including nicotine, lead, volatile organic compounds, and cancer-causing agents¹.

In September 2018 the U.S. Food and Drug Administration (FDA) launched "The Real Cost" Youth E-Cigarette Prevention Campaign in U.S. high schools as well as on social media platforms, including YouTube, Spotify, Pandora, Facebook and

Instagram. The campaign aims to educate nearly 10.7 million youth aged 12–17 about the hazards of e-cigarettes. It is a nearly \$60 million effort funded by fees collected from the tobacco industry (The U.S. Food Drug Administration, 2018a).

To further discourage youth tobacco use (The U.S. Food Drug Administration, 2018b), in November 2018, the FDA announced a restriction on fruity- or sweet-flavored e-liquids sales, allowing them to be purchased only at age-restricted stores or through online merchants that use age-verification (Kaplan and Hoffman, 2018; Kirkham, 2018; Morean et al., 2018; Kaplan, 2019), and a requirement that all ENDS must "bear the addictiveness warning statements on product packages and advertisements," including on social media (The U.S. Food and Drug Administration, 2019e). Despite this regulation, social media influencers have continued to post vaping content on behalf of e-cigarette manufacturers, often failing to include the required nicotine warning (The U.S. Food and Drug Administration, 2019b).

Here we provide a descriptive analysis of Instagram content related to e-cigarettes and comment on the initial impact of the FDA's social media intervention to reduce vaping among youth. We analyze samples of Instagram posts BEFORE and AFTER the FDA introduced The Real Cost campaign and other antivaping measures to evaluate changes in the volume, themes, and user-engagement (number of likes) of vaping-related posts.

MATERIALS AND METHODS

This mixed method study consisted of two parts: (1) Deep learning analysis of images and captions from Instagram posts; (2) focus groups with young social media users and interviews with Instagram vaping influencers. The goal of the focus groups and interviews was to reinforce, validate, and contextualize the data analysis. The study was approved by the Internal Review Board of the University of California, Berkeley Committee for Protection of Human Subjects (CPHS).

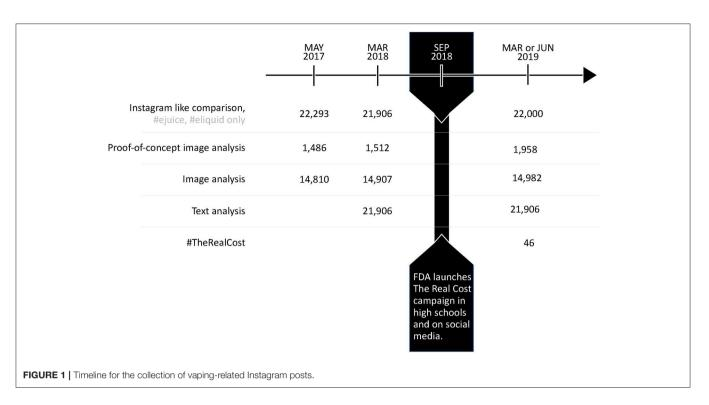
Qualitative and Quantitative Analysis of Instagram Posts

Instagram Data Collection

We collected vaping-related Instagram posts before and after the FDA started its anti-e-cigarette campaign and compared the preintervention (2017, 2018) and post-intervention (2019) samples. The posts were obtained by accessing the Instagram Application Programming Interface (API) using subscriptions to web-based applications designed for hashtag tracking. Access to the 2019 data was provided by the social network analyzer Keyhole (Toronto, Canada). The 2017 and 2018 data were collected as part of a prior study (Laestadius et al., 2019) that used the social network analyzer Netlytic (Toronto, Canada) and provided to the authors by the University of Wisconsin-Milwaukee.

For the 2019 sample, we collected **201,703** publicly available posts by tracking the following Instagram hashtags which were linked to the promotion and endorsement of vaping in previous content analysis (Laestadius et al., 2016, 2019; Chu et al., 2017): #vape, #ejuice, #eliquid, #vapecommunity, #vapefam, #vapelife, #vapelyfe, #vapenation, #vapeporn. We also collected **46** posts

¹Centers for Disease Control and Preventions (2019): About Electronic Cigarettes. Last reviewed November 15, 2018. https://www.cdc.gov/tobacco/basic_information/e-cigarettes/about-e-cigarettes.html.



from the FDA campaign by tracking the hashtag #TheRealCost (**Figure 1**).

For the 2017 and 2018 samples (**22,293** and **21,906** publicly available posts, respectively), Instagram posts were collected only if one of two hashtags—#ejuice or #eliquid—was among the terms used in the caption; however, at least several other hashtags (e.g., #vape or #vapenation) were always present as well.

Instagram posts were collected in real time during sampling periods of <2 weeks. Posts were captured 24 h a day at a rate determined by the API limit of about 100 posts per hour. The collected data included the URLs for images and videos, the date and time of posting, the like count and captions for each post.

Number of "Likes" on Instagram

"Likes" is a metric of user engagement (Chu et al., 2017; Boogaard, 2018; Sunshy Group of Companies, 2018) and an important indicator of a post's impact (Sherman et al., 2017; Martínez-Pecino and García-Gavilán, 2019). We compared the median *"like*" count and the proportion of posts with more than 100 *"likes"* on Instagram posts before and after the FDA campaign. For the purposes of this comparison, we replicated the protocol which was previously used by Laestadius et al. to collect the 2017 and 2018 Instagram samples (Laestadius et al., 2019), by restricting our June 2019 sample to the 22,000 Instagram posts containing *#ejuice* or *#eliquid* as one of the terms in the post's caption (**Figure 1**).

Image Analysis

We performed deep learning image classification analysis of #ejuice and #eliquid posts from the 2017 sample (N = 14,810), the 2018 sample (N = 14,907) and the June 2019 sample (N = 14,982). These samples excluded any images that were removed

from Instagram by the posts' authors during the data collection period (and prior to analysis). Based on image classification themes identified in the previous studies of vaping posts on Instagram (Laestadius et al., 2016, 2019; Chu et al., 2017) and the description of vaping devices available in the literature (MistHub, 2015; Smoketastic, 2016; Goniewicz et al., 2019), images were divided into the following six categories: (1) *man* and (2) *woman* (facial images of men or women, usually posing with vaping devices or vape juice bottles or exhaling smoke clouds), (3) *mod* and (4) *pod* devices, (5) *e-juice*, and (6) *other*. Male or female hands holding a vaping device or a bottle of e-juice were assigned to the appropriate vaping device categories.

Deep learning image classification analysis was based on the convolutional neural networks (CNN) framework (The University of Stanford, 2013; Keras, 2015; Deshpande, 2016; Zhang et al., 2018) that recognizes and classifies images by extracting features from an input image (as a matrix of pixel values) and generates a probability distribution over possible output classes (e.g., 0.80 for a man, 0.15 for a mod system device, and 0.05 for e-juice). For each image we selected the output class that had the highest predicted probability in our image classification analysis. We applied transfer learning and finetuning (TensorFlow, 2017) to create a customized image classifier capable of recognizing and classifying vaping images. We used the existing CNN called Inception v3² trained by Google on an image dataset consisting of over 1,000,000 images of about 1,000 different classes (ImageNet Library, 2016) as the basis for building our own classification model. We fine-tuned Inception

²Google Cloud: Advanced Guide to Inception v3 on Cloud TPU. https://cloud. google.com/tpu/docs/inception-v3-advanced.

v3 on a set of images identified on Google Images and Instagram using the query terms corresponding to the six identified classes (i.e., "man," "woman," "mod," "pod," "e-juice," and "other") and obtained via a Google Chrome extension downloader (Chrome Web Store, 2019), which allows for the rapid download of large batches of enumerated images. These images were manually reviewed, grouped and labeled according to the six identified classes. The resulting image dataset was divided into a training (1,745 images) and validation set (356 images) at a ratio of 5:1. To fine-tune the neural network we added a 128-unit dense layer, followed by dropout with 60% probability, and then a 6-unit output layer with softmax activation. The model was optimized for categorical cross-entropy loss over 8 epochs using stochastic gradient descent with a learning rate of 0.00001. The model achieved 0.90 validation accuracy and 0.32 validation loss (Supplementary Figure 2). The model was not trained to identify more than one class in a single image. For the images featuring more than one class (e.g., mod, e-juice, group of people), we considered the prediction correct if the classification was accurate for either of the classes.

The fine-tuned model was first evaluated on the smaller set of 4,956 images from the 2017 sample (N = 1,486 posts), the 2018 sample (N = 1,512 posts), and the March 2019 sample (N = 1,958 posts), which were labeled manually. The model correctly classified above 90% of the images with men, women, e-juices, mod system devices across all samples. The model correctly classified 90% of the images with pod system devices in the 2019 sample, 64% of those images in the 2018 sample and 30% in the 2017 sample (**Supplementary Figure 3**). As a final analysis, we applied the fine-tuned model to generate label predictions on our complete data set: 44,699 unlabeled images from the 2017 sample (N = 14,810), the 2018 sample (N = 14,907) and the June 2019 sample (N = 14,982, **Supplementary Figure 4**).

We also manually reviewed 1,958 posts for the presence of a warning label and a geographic location, and 4,956 posts for the presence of sexually-explicit imagery.

Text Analysis

We applied text mining and natural language processing methods using Tidytext software package in R to analyze and quantify the content of Instagram captions (Silge and Robinson, 2017). We counted the most frequently used words in Instagram captions from the pre- and post-FDA intervention samples. We ignored #eliquid and #ejuice as they were used in every caption (by design) as well as "stop words" such as connecting verbs, prepositions and articles in English and other languages (e.g., "the" "is," "to") that are not useful for analysis (Manning and Schütze, 1999). We also analyzed the context surrounding words commonly used in Instagram captions of the #eliquid and #ejuice posts compared to captions of #TheRealCost posts from the March 2019 sample. We used latent Dirichlet allocation (LDA) analysis topic modeling based on unsupervised clustering (Silge and Robinson, 2017). The LDA grouped the dataset of Instagram captions from our sampled posts into a mixture of topics by connecting similar words together and calculating the probability (Beta coefficient) that the grouped words would be part of a selected topic. The desired number of topics and the number of words per topic are user-defined parameters in LDA. Since Instagram captions are sparse and short texts with diverse themes (Hong and Davison, 2010), good results have been achieved in previous studies (Steinskog et al., 2017; Maier et al., 2018) by using a higher number of topics than what is needed for larger, more coherent corpora. We used 50 clusters (K = 50) and a threshold probability for topic inclusion of 2% (Beta = 1/K). We reviewed the words with the highest probabilities for each topic (top words) and attempted to label the substantive content of the topic, as has been done previously (Hong and Davison, 2010; Steinskog et al., 2017; Maier et al., 2018).

Focus Groups and Interviews With Instagram Influencers

The focus group participants were recruited in March-April, 2019 among undergraduate students of the University of California, Berkeley, and Berkeley City College and among other Berkeley residents who were not students. We included a racially-diverse group of male (N = 4) and female (N = 4) participants between 18 and 25 years of age who reported that they used social media daily. Although e-cigarette consumption was not an inclusion criterion, four of eight focus group participants reported vaping. The participants were asked to identify their preferred social media platform and the frequency of its use, as well as whether they often see social media posts related to vaping, including the FDA anti-vaping campaign images and videos. The participants were asked to share their impressions of a selection of images and videos related to vaping and the FDA campaign and were asked to describe what content they found most engaging.

We contacted ~ 100 influencers with public Instagram accounts to request an interview. The list of potential interviewees was seeded with popular influencers referenced in the literature and then expanded via algorithmic Instagram suggestions. Five influencers agreed to be interviewed. The group was comprised of three men and two women; one participant was from the U.K. and the other four were from the U.S. Group member followings ranged from 2,000 to over 200,000 Instagram users (Mean = 73000, SD = 74000). During the semi-structured interviews (Robert Wood Johnson Foundation, 2008) the participants were asked about their vaping habits, the motivation to promote vaping products, knowledge of influencers' marketing strategies and collaboration with vaping brands. They were also asked to share Instagram analytics data, which provided information on the age distribution of their followers.

RESULTS

As expected, our manual review of the posts and text analysis of the corresponding captions indicated that nearly all of the posts we collected by tracking #ejuice and #eliquid promoted or endorsed vaping. In contrast, the FDA posts featuring #TheRealCost hashtag were the only posts which we identified in our sample that contained anti-vaping sentiments.

Number of "Likes" on Instagram

Since August 2018, the FDA-sponsored "anti-vaping" hashtag #TheRealCost has been used about 50 times per month on Instagram, whereas "pro-vaping" hashtags like #ejuice or #eliquid were used 1,000 times more often. Comparing the preintervention (2017, 2018) and post-intervention (2019) #e-juice and #e-liquid samples, we found a three-fold increase in the median like count (10 vs. 28 likes) (**Figure 2**) and a 6-fold increase in the proportion of posts with more than 100 likes (2 vs. 15%). The median like count for the FDA campaign posts was comparable (23 likes) although, again, the volume of posts was much smaller.

Image Analysis

Quantitative Image Analysis

We performed a deep learning image classification analysis of Instagram posts with captions containing hashtags #ejuice or #eliquid from the samples collected in 2017 (N = 14,810), 2018 (*N* = 14,907) and June 2019 (*N* = 14,982, **Table 1**). Over 85% of Instagram vaping images featured Devices, and the sub-category E-juice was the most prevalent subject in all three samples. The proportion of *E-juice* images remained relatively consistent in 2017 (36%), 2018 (41%), and 2019 (40%). The proportion of Mod images decreased in 2019 (21%) compared to 2018 (27%) and 2017 (30%); correspondingly, Pod images became more popular, increasing from 2017 (0.9%), to 2018 (2%), to 2019 (9%). We observed a 3-fold increase in the median like count in the 2019 sample compared to the 2017 and 2018 samples for each class of images, which was consistent with the overall 3-fold increase in the median like count presented in Figure 2. Images of women had the highest median like count in all three samples (Table 1).

Qualitative Image Analysis

Warning labels

Despite the 2018 FDA requirement to add warning labels to tobacco-product advertising on social media, we found that

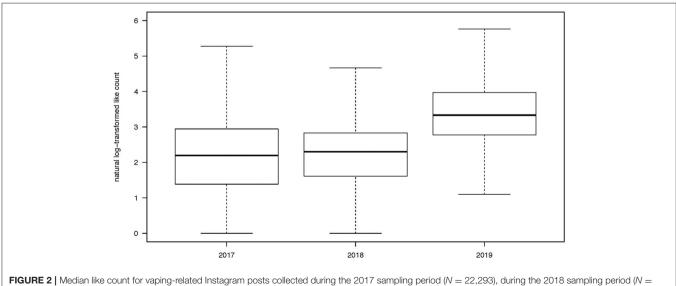
most of the images with the highest like count analyzed in our June 2019 sample (N = 1,958 posts, likes > 100) did not contain warning labels in compliance with the FDA requirements (The U.S. Food and Drug Administration, 2019c). The images featuring e-juice had the highest prevalence of warning labels (11%), followed by images of women and pod devices (5%), mod devices (4%) and men (3%). We found fewer than 1% of images with warning labels in both 2017 and 2018 samples, before the warning requirement was introduced.

Sexually-explicit imagery

Overall, we found that – among Instagram posts featuring women - about 1 in 8 posts in the June 2019 and 1 in 4 posts in the 2017 and 2018 samples contained sexually-explicit imagery. The median like count for sexually-explicit imagery in the June 2019 sample (106 likes) were twice as high as the median like count for images with no sexually-explicit features (47 likes). In posts from 2017 and 2018, we found no difference in the median like count for sexually-explicit imagery compared to fully clothed women.

Text Analysis

Several *E-juice*-related words were among the most frequently used in Instagram captions from the 2018 and March 2019 samples, with words like "*juice*," "*strawberry*," "*flavor*," "*liquid*," "*sweet*," "*eliquid*," and "60 ml" all used at least 500 times. Other words that were frequently used in both samples included "mod" and "kit." The words "Nicotine," "pod," "salt," (Innes, 2018) and "nic" appeared to grow in popularity from 2018 to March 2019. A comparative analysis of words that were used in the #TheRealCost campaign (46 posts, including the FDA and users' comments), vs. words that were used in the #e-juice and #eliquid posts showed very little overlap in the March 2019 sample (21,906 posts). Even in instances where a common lexicon could be identified (e.g., with frequently-used words like "Nicotine," "time," "brain," "addictive," "crave," and "stop"), the context was different. In captions from the #TheRealCost posts these words



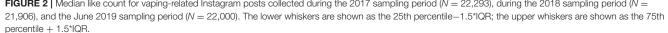


TABLE 1 | Predicted deep learning image classification for Instagram posts using #ejuice or #eliquid collected in 2017 (N = 14,810), 2018 (N = 14,907), and 2019 (N = 14,982).

	Number (%) of posts in each image/video classification			Number (%) of high-engagement posts (i.e., with 100+ "likes")			Median "like" count		
Classification of image/video	2017	2018	2019	2017	2018	2019	2017	2018	2019
FACIAL IMAGES									
Men	1,153 (8%)	1,096 (7%)	1,118 (7%)	42 (0.3%)	44 (0.2%)	225 (2%)	12	12	34
Women	825 (5%)	775 (5%)	829 (6%)	37 (0.2%)	49 (0.3%)	282 (2%)	13	15	48
DEVICES									
E-juice	5,316 (36%)	6,049 (41%)	6,043 (40%)	98 (0.7%)	90 (0.6%)	809 (5%)	9	9	27
Mods	4,404 (30%)	4,070 (27%)	3,102 (21%)	157 (1%)	131 (0.9%)	526 (4%)	10	11	32
Pods	130 (0.9%)	292 (2%)	1,335 (9%)	7 (0.05%)	13 (0.08%)	158 (1%)	8	10	24

Class "Other" is not included in the table.

TABLE 2 Commonly used words in captions of Instagram posts related to vaping from the March 2019 sample (N = 21,906) and the U.S. Federal Food and Drug Administration anti-vaping campaign "The Real Cost" (N = 46).

Commonly used words	#TheRealCost posts examples	Vaping posts examples
Nicotine	"Vaping can put nicotine in your brain, which can change the way your brain works, causing you to crave more and more."	"No nicotine" (in posts advertising e-juice without nicotine); "nicotine level: 30 mg bottle."
Time	"Don't be a guinea pig in an experiment only time will tell what the true effects."	"Giveaway time"; "Get ready for a great time"
Addictive	"Nicotine—the highly addictive drug in most vapes—can create powerful cravings that make it hard to think about anything else."	"Warning: This product is intended to be used with e-liquid that may contain nicotine. Nicotine is an addictive chemical."
Crave	"Over time, nicotine can change the way your brain works, causing you to crave more nicotine and vape more frequently."	"Crave salt nic now available;" The post also describes craving e-juice.
Brain	"An epidemic is spreading. It can harm your brain."	" this "brain coffee" is perfect!"
Stop	In reaction to one of the #TheRealCost posts, one Instagram user urged the campaign to "stop" the ads because they were making the user "cringe."	"Stop and stare." (in reaction to e-juice) "Stop smoking today" (as opposed to vaping.)

were used to warn of health consequences; whereas in captions from the #e-juice and #e-liquid posts these words promoted vaping content, promising a "high" and fun experience. The word "*nicotine*" was used both as a warning label and as a promotion in the pro-vaping captions (**Table 2**). The March 2019 sample included twice as many non-English-language topics (13 out of 50) compared to the 2018 sample (6 out of 50), including topics in German, Spanish, Italian, French, Malay, Indonesian, Japanese.

Based on the most commonly-used words from each of 50 caption topics detected via the latent Dirichlet Allocation analysis

(LDA) we identified four themes among the posts of March 2019: (1) *promotions*; (2) *flavors*; (3) *devices*; and (4) *user experience* (Figure 3). The themes in the May 2018 sample were very similar, except for the absence of *Pod* system-related and nicotine salts-related topics. LDA detected only pro-vaping topics. No anti-vaping topics were detected by LDA, presumably due to the relatively small number of anti-vaping posts (N = 46, Figure 3) identified in the #TheRealCost sample only.

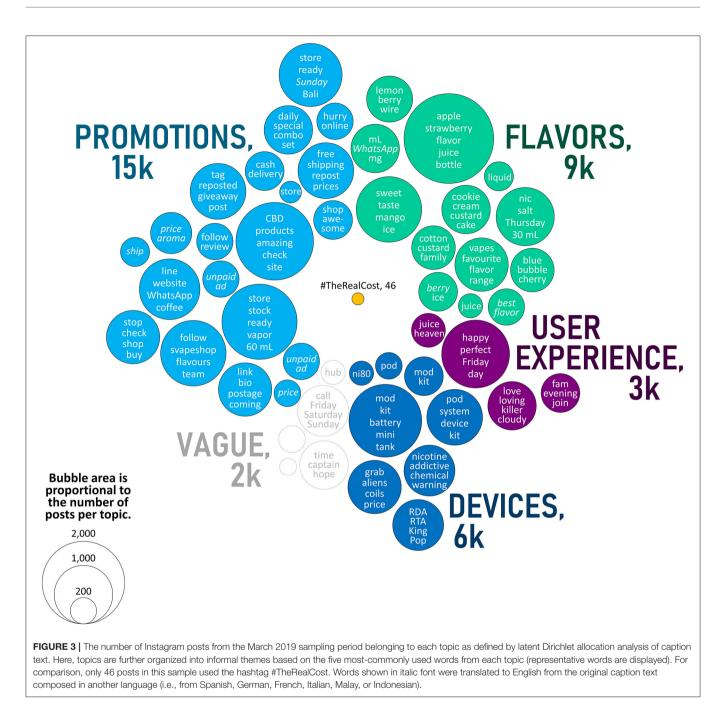
Focus Groups and Interviews With Instagram Influencers

Some focus group participants described e-cigarette users who follow vaping brands and influencers on Instagram as representatives of a sub-culture, different from mainstream ecigarette users. They also viewed e-cigarette consumption as distinct from vaping saying that those who smoke e-cigarettes use more consumer-oriented, small, "low key" devices like JUUL, which is "cool" and not as "in your face" as vaping (**Table 3**). However, Instagram videos featuring smoke-cloud exhalation, aka *vaping tricks*, presented during the focus groups elicited the most positive reaction, while several videos and images related to the FDA intervention were perceived more negatively (**Table 3**).

Vaping Influencers reinforce the tobacco industry's sales pitch that e-cigarette use is a healthier alternative to conventional combustion-cigarette smoking. We inferred from their answers (**Table 4**) that vaping youth are motivated to become influencers and promote vaping products on Instagram by financial incentives. The interviews also suggested an increasing growth of vaping content on Instagram, confirming the findings of our quantitative analysis. In addition, the influencers we interviewed shared their Instagram analytics (Canning, 2018) data revealing that underage users comprised as much as 16% of their followings (Mean = 9%, SD = 7%, Range = 15%).

DISCUSSION

This is the first study to apply large-scale deep learning image classification to social media posts about e-cigarettes. These deep learning methods allow for a fast, automated identification of



Instagram images, which offers savings of time and money. This is also the first study focused on e-cigarettes to combine quantitative and qualitative Instagram content analysis with interviews of vaping influencers and focus groups of young social media users.

The analysis from different time periods (2017–2019) allowed us to assess the change of vaping content on social media during a period of time when both Instagram and e-cigarettes use were growing in popularity among youth (Wang et al., 2019). This study design also allowed us to draw an inference about the initial impact of the FDA's Real Cost campaign on Instagram.

Assessing the Apparent Impact of the FDA Anti-vaping Campaign on Instagram Low Frequency of Posts

The FDA's Real Cost campaign was initially launched in 2014 to discourage smoking and the new anti-vaping focus was announced in September 2018 (The U.S. Food and Drug Administration, 2019a). Since then, pro-vaping Instagram hashtags like #vape were used up to 10,000 times more often than the FDA-sponsored hashtag #TheRealCost. Historically, the provaping hashtags we tracked for this study have accumulated as much as 10 million posts, whereas there have been only 3,129

TABLE 3 Quotes from focus groups with 18 to 25-year-old Berkeley residents (N = 8).

1.1

[They are] particular kind of people that vape. Not all vapers are the vapers that engage in the vaping sub-culture on social media. [They wear] certain kind of clothing, speak in a certain way. They are usually men, in their teens or 20s. Vapers have skateboard, [they are] skinny.

1.2

JUUL is a new thing. It is like e-cigarettes, it is different than vaping. I see a lot of them on social media and it is not seen in a same way as vapers. JUUL is so ubiquitous, it is everywhere. It becomes normalized, it is like a cool new thing and everyone does it.

When people look at you when you smoke a cigarette, they think that's bad for you and it is going to give you cancer. JUUL I guess is supposed to be healthier. JUUL is a different device, which produces less smoke and less vape. Design in general. JUUL is like slick. Not like a giant, really weird-looking devices. The design makes JUUL look low key. That is probably what draws people to it.

1.3

[The quote describes a video featuring a vaping influencer making a bubble out of e-liquid] With a bubble is a cool video, like a magic show.

1.4

I do not think this message is effective. It is super like a fancy way of reminding us that nicotine is addictive. I imagine myself scrolling on my phone, trying to enjoy myself and [the FDA anti-vaping campaign] is trying to tell me what to do.

#TheRealCost posts, including all of the anti-vaping and antismoking images and videos ever posted from the official FDA campaign account (\sim 16%) as well as from other users (\sim 84%). This stark imbalance in the volume of posts has caused the FDA message to be overwhelmed by direct and sponsored marketing from the vaping brands.

Low Impact on User Interaction With Vaping Images and Low Engagement

When comparing the user interaction with the #e-juice and #e-liquid Instagram posts from before and after the initiation of the FDA Real Cost campaign, we found a large increase in the median like count and in the proportion of posts with more than 100 likes. Our results indicate that the number of Instagram users exposed to vaping images and videos could be still growing, despite the FDA's intervention efforts on social media. Despite accumulating a large amount of followers during the four years of its existence (62,000), the most recent (2017-2019) anti-smoking and anti-vaping images and videos posted by the TheRealCost account have had a low engagement rate (Canning, 2018; Plann, 2019) of just \sim 0.8% per post. For comparison, a good engagement rate on Instagram is considered to be between 3 and 6% (Plann, 2019). Infrequent posting and low engagement have the potential to seriously limit the impact of the FDA's efforts on social media.

Persistence of Predatory Themes

There has been criticism of the predatory practice of e-cigarette and e-juice manufacturers to promote flavored nicotine products **TABLE 4** | Quotes from the interviews with the Instagram vaping influencers (N = 5).

2.1

[Among vaping enthusiasts], everybody knows someone whose life was changed by vaping. That's a point of inspiration. For example, if you talk to my mother or my grandmother, they stopped smoking and switched to vaping and now they are healthier. And they are happy they did it.

2.2

I post videos of me doing vape tricks. They [vaping brands] reach out to me because I have a lot of followers and get a decent/good amount of views. If they want promotions then they message me, we work out a deal, they ship products and I make the post requirements. I've worked with companies in America, China, The UK and Malaysia. I wouldn't call myself a model, I just do vape tricks. It's more like a hobby you make money out of. But within my area there's about probably 10 people in my area that I'm friends with that do what I do. Guys and girls.

2.3

[Instagram] is like going to a car show to see what's new. It's one of the only ways that the manufacturers could show their new products. And there are new products weekly, if not daily. Manufacturers give them away as a mean of advertising. They send me something new—I show it off.

that appeal to youth on social media (directly or through influencers) (Associated Press, 2019; Kong et al., 2019). In 2017, Laestadius et al. (Laestadius et al., 2019) conducted a qualitative-content analysis of Instagram posts featuring e-liquid to identify common themes, claims and product promotions. The study found that about 60% of the 1,000 images and videos analyzed contained promotions of e-liquids. We found that e*juice* remained the most prevalent topic in our samples before and after the FDA campaign, and the number of images featuring pod devices (commonly used by beginner e-cigarette users) has been growing. Aesthetically pleasing images of male and female models that could alter young users' perceptions (Harris and Bardey, 2019) were also frequent among the posts featuring vaping products in our samples. Moreover, Instagram analytics data collected from vaping influencers showed considerable proportions of underage (13-17 year-old) followers, indicating that youth will likely continue to be exposed to vaping content marketed on Instagram. This finding is consistent with a recent Kim et al. (Kim et al., 2019a) which demonstrated that over 40 percent of JUUL Twitter account followers are underage (13-17 years old). Exposure to potentially harmful social media content is even more concerning, as previous studies here demonstrated that teenagers often relate to Instagram influencers more than to their physical friends (Mañas-Viniegra et al., 2019).

Non-compliance With Warning Label Requirements

Despite the 2018 FDA requirement that all ENDS "bear the addictiveness warning statements on product packages and advertisements" on social media, we found that, overall, only about 7% of the posts in our June 2019 sample contained warnings in compliance with the FDA requirements (The U.S. Food and Drug Administration, 2019c). Posts uploaded from locations within the U.S. had the highest prevalence of warning

labels, while posts uploaded from other countries were less likely to include warnings. Most of the international posts featured vaping products distributed in the U.S. and would therefore still be subject to compliance with the FDA warning-label regulations (The U.S. Food and Drug Administration, 2019c). This finding indicates that there should be increased enforcement of the warning-label regulation, especially among the international network of influencers, distributors and retailers.

Participatory Strategies for Discouraging Youth Vaping

One major challenge facing the FDA's anti-vaping campaign is the common perception among youth that vaping is a harmless activity (Kim et al., 2019b; Wang et al., 2019), a misconception perpetuated by tobacco-industry marketing (Huang et al., 2019). In an attempt to disabuse teenagers of this "cost-free" mentality toward vaping (The U.S. Food Drug Administration, 2018a)¹, the FDA campaign features images and videos of distorted faces and brains that are meant to reveal the real (but hard to see) detrimental health effects (The U.S. Department of Health Human Services, 2016, 2017; American Cancer Society, 2017; Chung et al., 2018; Centers for Disease Control and Preventions, 2019; Gentzke et al., 2019; Wang et al., 2019) of e-cigarette consumption. Most of our focus-group participants found these images and videos repulsive and scary; however, seeing them did not motivate any e-cigarette users in our group (N = 4of 8) to quit vaping. Generally, appealing to fear in order to raise awareness about health concerns such as smoking can be a valid approach if the messaging is based on evidence or reason (Simpson, 2017). However, fear-inducing tactics can only be effective when an intervention target is perceived as a threat (Albarracin et al., 2005). While smoking is viewed by many consumers as a risky behavior, vaping is not. Some Instagram users responded to the FDA warnings about the danger of vaping aerosol with comments disputing the FDA claims of damaging health effects from nicotine or by asking public health officials to provide a list of toxic chemicals that are present in ecigarettes as a proof of their harmfulness. The users also referred to the FDA campaign as "propaganda" that people should not take "seriously" and suggested that the campaign's anti-vaping ads just scared people without actually encouraging them to quit vaping.

Previous research (Albarracin et al., 2005) indicates that participatory, active intervention strategies could be more effective than passive educational campaigns. Indeed, our focusgroup participants suggested that sharing vaping experiences in group discussions might be an alternative cessation strategy. Similar interventions were described as effective elsewhere (Ramo et al., 2014). Vaping brands are already using participatory strategies to effectively engage both legal-age and underage vapers as social-media promoters and brand ambassadors. In exchange for posting images featuring vaping products on social media, brands offer influencers commissions on sales of vaping products (VaporDNA, 2019), promotional giveaways and prospects of online exposure. Our interviews indicate that vaping enthusiasts and influencers view these incentives as alluring. Perhaps, public health officials could use participatory interventions to thwart the vaping brands' marketing strategies and engage youth in developing and market-testing anti-vaping messages.

Legislative Intervention for Discouraging Youth Vaping

National, state, and local programs have been shown to reduce and prevent youth tobacco use (Centers for Disease Control and Preventions, 2019), for example by raising taxes for tobacco products or by raising the minimum age of sale to 21 years. The legal minimum age to purchase e-cigarettes differs by state, ranging from 18 to 21, but a majority of states have no legislative restrictions in place prohibiting the use of e-cigarettes by youth who have not yet reached the legal minimum age of sale. Businesses violating restrictions on the sale of e-cigarettes to youth can face a range of minor penalties including a simple warning (in 3 states), a fine (in 31 states), or a misdemeanor criminal charge (in 16 states) (Centers for Disease Control and Prevention, 2019c). Only a handful of states have excise tax on e-cigarette sales (Centers for Disease Control and Prevention, 2019c). Youth E-cigarette use could be further discouraged by raising the legal age for e-cigarette purchase to 21 in all states, by introducing stricter penalties for underage sales or use, and by increasing taxes on products.

LIMITATIONS AND FUTURE RESEARCH

Although the classification accuracy of the deep learning image analysis was sufficient for descriptive content analysis, it was not perfectly accurate. For device classification, the model was only trained to recognize one class per image, whereas some images had two classes (e.g., "e-juice" and "mod"). Distinguishing pod and mod systems by machine algorithm was also a challenging task as some traditional mod devices are being redesigned to resemble smaller modern pod devices. Additional model training would be required to enable further deep learning image analyses to conduct the following tasks: more precise gender detection of blurred images and recognition of fullbody background, identification of faces obscured by smoke, prediction of more than one class in a single image, and integration of post image pixels and post texts to evaluate compliance with the FDA requirements to add warning labels and sponsorship disclosures.

To assess Instagram-user engagement with vaping posts we focused on "like" count as a surrogate for Instagramuser engagement with vaping posts; however a "like" does not necessarily indicate a user's approval of or support for e-cigarette use. Still, since "likes" are often perceived by adolescent users as determinants of appropriate social behavior (Sherman et al., 2017), the exposure to social media vaping images with many "likes" could be interpreted by youth as a signal of approval of a risky behavior, e.g., vaping.

We did not calculate engagement rates (Canning, 2018; Plann, 2019). Engagement rate per post depends on the follower count of the poster, data which were not available in our samples

due to Instagram's data-access restriction policy. Similarly, dataaccess restrictions prohibited us from identifying the geographic locations for \sim 80% of the posts. As data-access policies on social media platforms grow increasingly restricted, collaborations between platforms like Instagram and academic institutions will be necessary to conduct ethical, responsible, and useful research about the impacts of social media.

Our interviews and focus groups indicate that the followers of Instagram vaping accounts might represent a subculture of avid enthusiasts, who enjoy watching vape tricks and monitoring the latest models of vaping devices (mostly mods that produce vaping clouds). This group of enthusiasts may not be representative of most young e-cigarette users (including the teenagers targeted by the FDA campaign) who tend to prefer consumer-oriented devises like JUUL pods (and other non-sub ohm devices) (Matt, 2018; Tolentino, 2018). Further study is warranted to characterize the broader influence of social media marketing on youth ecigarette use: by measuring the attention that youth pay to vaping advertising, by analyzing the emotional intensity of young people reacting to these stimuli, and by conducting focus groups and surveys among diverse groups of adolescents to gauge their perceptions of this content. Likewise, because our analysis of the initial impact of the FDA campaign was based on a limited number of Instagram comments and responses from a small number of focus group participants from one location of Berkeley, CA, a more comprehensive study of the effect of the campaign in middle and high schools (The U.S. Food Drug Administration, 2018a) is warranted. Finally, further study is warranted to include interviews with a larger number of vaping influencers.

DATA AVAILABILITY STATEMENT

The 2019 raw data supporting the conclusions of this manuscript will be made available by the authors, without undue reservation and in compliance with the IRB protocol, to any qualified researcher. The 2017 and 2018 data analyzed in this study was obtained from the University of Wisconsin-Milwaukee. Requests to access these datasets should be directed to Linnea Irina Laestadius, llaestad@uwm.edu.

ETHICS STATEMENT

The studies involving human participants were reviewed and approved by The Internal Review Board of the University of California, Berkeley Committee for Protection of Human Subjects (CPHS). The patients/participants provided their written informed consent to participate in this study.

AUTHOR CONTRIBUTIONS

JV developed the study idea and design, collected and analyzed the social media data, conducted the deep learning image

classification and text analysis, organized and conducted the focus groups and interviews, wrote the manuscript. CM provided guidance in the IRB application process, reviewed the study and provided critical feedback. CK assisted with the deep learning text and image classification. TW collaborated on developing the study idea, supervised the data analysis, edited the manuscript, and designed **Figures 1**, **3**.

FUNDING

This study was conducted in collaboration and with funding provided by the UC Berkeley Center for Integrative Research on Childhood Leukemia and the Environment (CIRCLE). Research reported in this publication was supported in part by the National Institute of Environmental Health Sciences of the National Institutes of Health under Award Number P50ES018172. This project has also been funded in part by the United States Environmental Protection Agency under assistance agreement RD83615901 to the University of California, Berkeley. The content is solely the responsibility of the authors and does not necessarily represent the official views or policies of the National Institutes of Health or the Environmental Protection Agency, nor does the NIH or EPA endorse trade names or recommend the use of commercial products mentioned in this document.

ACKNOWLEDGMENTS

The authors acknowledge the contribution of Lucie McCoy, MPH, the Academic Coordinator/Program Manager of CIRCLE and Alice Kang, MPH, CPH, ICARE's Assistant Director for their assistance in the IRB application process and logistical support with the focus groups; Karen Sokal-Gutierrez MD, MPH, Clinical Professor, the UC Berkeley School of Public Health and Anke Hemmerling, MD, Ph.D., MPH, the program director of the UC Berkeley School of Public Health Interdisciplinary MPH program for providing general consultations; Weijie Yuan, Master's student at the UC Berkeley Department of Statistics for his assistance with the deep learning image classification for this study; Linnea Irina Laestadius, Ph.D., MPP, Associate Professor, Public Health Police and Administration, the University of Wisconsin-Milwaukee for providing the 2017 and 2018 Instagram data; and the focus groups participants and interviewees for being part of this project.

SUPPLEMENTARY MATERIAL

The Supplementary Material for this article can be found online at: https://www.frontiersin.org/articles/10.3389/fcomm. 2019.00075/full#supplementary-material

REFERENCES

- Albarracin, D., Gillette, J. C., Earl, A. N., Glasman, L. R., Durantini, M. R. (2005). A test of major assumptions about behavior change: a comprehensive look at the effects of passive and active HIV-prevention interventions since the beginning of the epidemic. *Psychol. Bull.* 131, 856–897. doi: 10.1037/0033-2909.1 31.6.856
- American Cancer Society (2017). *Harmful Chemicals in Tobacco Products*. Last revised April 5, 2017. Available online at: https://www.cancer.org/cancer/ cancer-causes/tobacco-and-cancer/carcinogens-found-in-tobacco-products. html
- Associated Press (2019, June 7). FDA warns vaping companies about using social media "influencers." *The Associated Press*. Available online at: https://www.nbcnews.com/health/kids-health/fda-warns-vaping-companies-about-using-social-media-influencers-n1015006
- Boogaard, K. (2018). 10 Instagram Metrics that Matter (And How to Track Them). Available online at: https://skedsocial.com/blog/10-instagram-metricsthat-matter/ (accessed August 30, 2018).
- Brodwin, E. (2018, November 17). Silicon Valley's favorite e-cig company shut down its social media accounts — but Juul's advertising now has a life of its own. *Business Insider*. Available online at: https://www.businessinsider.com/ why-juul-shut-down-social-media-facebook-instagram-vaping-2018-11
- Canning, N. (2018, November 30). The ultimate guide to instagram analytics. *Later Blog.* Available online at: https://later.com/blog/instagram-analytics/
- Carbone, L. (2018). Here's Why Brands Are Taking Instagram Influencers on Vacation. Available online at: https://later.com/blog/instagram-influencervacations/ (accessed April 15, 2018).
- Centers for Disease Control and Prevention (2018). Sales of JUUL E-Cigarettes Skyrocket, Posing Danger to Youth. Available online at: https://www.cdc.gov/ media/releases/2018/p1002-e-Cigarettes-sales-danger-youth.html (accessed October 2, 2018).
- Centers for Disease Control and Prevention (2019a). *CDC Director's Statement on the First Death Related to the Outbreak of Severe Lung Disease in People Who Use E-cigarette or "Vaping" Devices.* Available online at: https://www.cdc.gov/media/releases/2019/s0823-vaping-related-death.html (accessed August 23, 2019).
- Centers for Disease Control and Prevention (2019b). CDC, FDA, States Continue to Investigate Severe Pulmonary Disease Among People Who Use E-cigarettes. Available online at: https://www.cdc.gov/media/releases/2019/s0821-cdc-fdastates-e-cigarettes.html (accessed August 21, 2019).
- Centers for Disease Control and Prevention (2019c). *State Tobacco Activities Tracking and Evaluation (STATE) System*. Available online at: https://www.cdc.gov/STATESystem/
- Centers for Disease Control and Preventions (2019). "Youth and Tobacco use." Smoking and Tobacco Use. Available online at: https://www.cdc.gov/tobacco/ data_statistics/fact_sheets/youth_data/tobacco_use/index.htm
- Chrome Web Store (2019). Fatkun Batch Download Image Pro. Available online at: https://chrome.google.com/webstore/detail/fatkun-batch-download-ima/ ddicoofdkbcdkkeecgafcoabogcgicfp?hl=en
- Chu, K. H., Allem, J., Cruz, T. B., and Unger, J. B. (2017). Vaping on Instagram: cloud chasing, hand checks and product placement. *Tobacco Control* 26, 575–578. doi: 10.1136/tobaccocontrol-2016-053052
- Chung, S., Zheng, J. S., Kwong, C. S., and Lai, V. W. Y. (2018). Harmful flame retardant found in electronic cigarette aerosol. *J. Clean. Prod.* 171, 10–16. doi: 10.1016/j.jclepro.2017.09.286
- Clement, J. (2019). Number of monthly active Instagram users from January 2013 to June 2018 (in millions). *Statista*. Last edited September 2, 2019. Available online at: https://www.statista.com/statistics/253577/number-ofmonthly-active-instagram-users/
- Deshpande, A. (2016). A Beginner's Guide To Understanding Convolutional Neural Networks. Available online at: https://adeshpande3.github.io/A-Beginner%27s-Guide-To-Understanding-Convolutional-Neural-Networks/
- Dyer, O. (2019). E-cigarette makers under fire for marketing to young people. BMJ 365:12261. doi: 10.1136/bmj.l2261
- Fraga, J-A. (2019). *The Dangers of Juuling*. National Center for Health Research. Available online at: http://www.center4research.org/the-dangers-of-juuling/

- Gentzke, A. S., Creamer, M., Cullen, K. A., Ambrose, B. K., Willis, G., Jamal, A., et al. (2019). *vital signs:* tobacco product use among middle and high school students — United States, 2011–2018. *Morbid. Mortal. Week. Rep.* 68, 157–164. doi: 10.15585/mmwr.mm6806e1
- Goniewicz, M. L., Boykan, R., Messina, C. R., Eliscu, A., and Tolentino, J. (2019). High exposure to nicotine among adolescents who use Juul and other vape pod systems ('pods'). *Tobacco Control* 28, 676–677. doi: 10.1136/tobaccocontrol-2018-054565
- Harris, E., and Bardey, A. C. (2019). Do instagram profiles accurately portray personality? an investigation into idealized online self-presentation. *Front. Psychol.* 10:871. doi: 10.3389/fpsyg.20 19.00871
- Hatchinson, A. (2019). New report looks at social platform performance benchmarks by industry. *Social Media Today*. Available online at: https://www.socialmediatoday.com/news/new-report-looks-at-social-platform-
- performance-benchmarks-by-industry/548946/ (accessed February 22, 2019).
- Hong, L., and Davison, B.D. (2010). "Empirical Study of Topic Modeling in Twitter," in SOMA '10 Proceedings of the First Workshop on Social Media Analytics (Bethlehem, PA), 80–88.
- Huang, J., Duan, Z., Kwok, J., Binns, S., Vera, L. E., Kim, Y., et al. (2019). Vaping versus JUULing: how the extraordinary growth and marketing of JUUL transformed the US retail e-cigarette market. *Tobacco Control* 28, 146–151. doi: 10.1136/tobaccocontrol-2018-0 54382
- ImageNet Library (2016). *Stanford Vision Lab.* Stanford University. Princeton University. Available online at: http://www.image-net.org/
- Innes, C. (2018, March 2). "What is Nicotine Salt?" *Elevated Vaping Weekly Blog.* Available online at: https://www.elevatedvaping.com/blogs/news/what-is-nicotine-salt
- Johnston, L., Miech, R., O'Malley, P. M., Bachman, J. G., Schulenberg, J. E., and Patrick, M. E. (2019). National Survey Results on Drug Use 1975-2018. Monitoring the Future. Institute for Social Research. Available online at: http:// www.monitoringthefuture.org/pubs/monographs/mtf-overview2018.pdf
- Kaplan, S. (2019, March 13). F.D.A. moves to restrict flavored E-Cigarette sales to teenagers. *New York Times*. Available online at: https://www.nytimes.com/ 2019/03/13/health/e-cigarettes-teenage-vaping.html
- Kaplan, S., and Hoffman, J. (2018, November 13). Juul suspends selling most E-Cigarette flavors in stores. *The New York Times*. Available online at: https:// www.nytimes.com/2018/11/13/health/juul-ecigarettes-vaping-teenagers.html
- Keras (2015). *Keras: The Python Deep Learning library*. Keras Documentation. Available online at: https://keras.io/
- Kim, A. E., Chew, R., Wenger, M., Cress, M., Bukowski, T., and Farrelly, M. (2019a). Estimated ages of JUUL twitter followers. *JAMA Pediatr.* 173, 690–692. doi: 10.1001/jamapediatrics.201 9.0922
- Kim, M., Popova, L., Halpern-Felsher, B., and Ling, P. M. (2019b). Effects of e-Cigarette advertisements on adolescents' perceptions of cigarettes. *Health Commun.* 34:3. doi: 10.1080/10410236.2017.14 07230
- King, A. C., Smith, L. J., Fridberg, D. J., Matthews, A. K., McNamara, P. J., and Cao, D. (2016). Exposure to electronic nicotine delivery systems (ENDS) visual imagery increases smoking urge and desire. *Psychol. Addict. Behav.* 30, 106–112. doi: 10.1037/adb0000123
- Kirkham, C. (2018, November 15). FDA to ban flavored e-cigarettes at U.S. convenience stores. *Reuters*. Available online at: https://www.reuters.com/ article/us-usa-vaping-flavors/fda-to-ban-flavored-e-cigarettes-at-u-sconvenience-stores-idUSKCN1NK26T.
- Kong, G., LaVallee, H., Rams, A., Ramamurthi, D., and Krishnan-Sarin, S. (2019). Promotion of vape tricks on youtube: content analysis. J. Med. Internet Res. 21:e12709. doi: 10.2196/12709
- Laestadius, L. I., Wahl, M. M., and Cho, Y. I. (2016). #Vapelife: an exploratory study of electronic cigarette use and promotion on instagram. *Subst. Use Misuse* 51:12. doi: 10.1080/10826084.2016.1188958
- Laestadius, L. I., Wahl, M. M., Pokhrel, P., Cho, Y. I. (2019). From Apple to Werewolf: a content analysis of marketing for e-liquids on Instagram. *Addict. Behav.* 91, 119–127. doi: 10.1016/j.addbeh.201 8.09.008

- Lee, E., Lee, J., Moon, J. H., and Sung, Y. (2015). Pictures Speak louder than words: motivations for using instagram. *Cyberpsychol. Behav. Soc. Netw.* 18, 552–556. doi: 10.1089/cyber.2015.0157
- Maier, D., Waldherr, A., Miltner, P., Wiedemann, G., Niekler, A., and Keinert, A. (2018). Applying LDA topic modeling in communication research: toward a valid and reliable methodology. *Commun. Methods Meas.* 12, 2–3. doi: 10.1080/19312458.2018.1430754
- Maloney, E. K., and Cappella, J. N. (2016). Does vaping in E-cigarette advertisements affect tobacco smoking urge, intentions, and perceptions in daily, intermittent, and former smokers? *Health Commun.* 31:1. doi: 10.1080/10410236.2014.993496
- Mañas-Viniegra, L., Veloso, A. I., and Cuesta, U. (2019). Fashion promotion on Instagram with eye tracking: curvy girl influencers versus fashion brands in Spain and Portugal. *Sustainability* 11:e3977. doi: 10.3390/su111 43977
- Manning, C., and Schütze, H. (1999). Foundations of Statistical Natural Language Processing. Cambridge: The MIT Press.
- Martínez-Pecino, R., and García-Gavilán, M. (2019). Likes and problematic instagram use: the moderating role of self-esteem. *Cyberpshychol. Behav. Soc. Network.* 22, 412–416. doi: 10.1089/cyber.201 8.0701
- Matt (2018). Pod Mods. What Are They? Want One? Apollo. Fine Electronic Vaping. Available online at: https://www.apolloecigs.com/blog/what-are-podmods/ (accessed February 14, 2018).
- MistHub (2015). Tutorial: Guide to Sub-Ohm Vaping. Available online at: https:// www.misthub.com/blogs/vape-tutorials/76789189-tutorial-guide-to-subohm-vaping (accessed February 9, 2015).
- Morean, M. E., Butler, E. R., Bold, K. W., Kong, G., Camenga, D. R., Cavallo, D. A. et al. (2018). Correction: preferring more e-cigarette flavors is associated with e-cigarette use frequency among adolescents but not adults. PLoS ONE 13:e0204349. doi: 10.1371/journal.pone.02 04349
- National Institute on Drug Use (2018). *What are Electronic Cigarettes*? Available online at: https://www.drugabuse.gov/publications/drugfacts/electronic-cigarettes-e-cigarettes
- Philips, A. (2018, December 4). 21 Tips to massively increase instagram engagement in 2019. Falcon. Available online at: https://www.falcon.io/ insights-hub/topics/social-media-strategy/21-tips-increase-instagramengagement/
- Plann (2019). How Do I Calculate the Engagement Rate on Instagram. Available online at: https://www.plannthat.com/calculate-engagement-rateon-instagram/
- Pokhrel, P., Fagan, P., Herzog, T. A., Laestadius, L., Buente, W., Kawamoto, C. T., et al. (2017). Social media e-cigarette exposure and e-cigarette expectancies and use among young adults. *Addict. Behav.* 78, 51–58. doi: 10.1016/j.addbeh.201 7.10.017
- Ramo, D. E., Rodrigez, T. M. S., Chavez, K., Sommer, M. J., Prochaska, J. J. (2014). Facebook recruitment of young adult smokers for a cessation trial: methods, metrics, and lessons learned. *Intern. Interv.* 1, 58–64. doi: 10.1016/j.invent.2014.05.001
- Richtel, M., and Kaplan, S. (2018, December 19). Juul may get billions in deal with one of World's Largest Tobacco Companies. *The New York Times*. Available online at: https://www.nytimes.com/2018/12/19/health/juul-altria-ecigarettes.html
- Richter, L. (2018). What is Vaping? The Center on Addiction. Available online at: https://www.centeronaddiction.org/e-cigarettes/recreational-vaping/what-vaping
- Robert Wood Johnson Foundation (2008). *Qualitative Research. Guidelines Project.* Available online at: http://www.qualres.org/HomeSemi-3629.html.
- Sherman, L. E., Greenfield, P. M., Hernández, L. M., and Dapretto, M. (2017). Peer influence via instagram: effects on brain and behavior in adolescence and young adulthood. *Child Dev.* 89, 37–47. doi: 10.1111/cde v.12838
- Sherman, N. (2019, *January* 6). Juul: The Rise of a \$38bn E-cigarette Phenomenon. *BBC News*. Available online at: https://www.bbc.com/news/business-46654063
- Silge, J., and Robinson, D. (2017). *Text Mining with R*. Available online at: https://www.tidytextmining.com/preface.html#topics-this-book-does-not-cover

- Simpson, J. K. (2017). Appeal to fear in health care: appropriate or inappropriate? Chiropr. Man Ther. 25:27. doi: 10.1186/s12998-017-0157-8
- Smith, A., and Anderson, M. (2018). Social Media Use in 2018. Pew Research Center. Available online at: https://www.pewinternet.org/2018/03/01/socialmedia-use-in-2018/ (accessed March 1, 2018).
- Smoketastic (2016). Difference Between Mouth-to-Lung and Direct-Lung Inhale. Available online at: https://www.smoketastic.com/mouth-lung-direct-lunginhale/ (accessed May 26, 2016).
- Steinskog, A., Foyn, J., and Gambäck, T.B. (2017). "Twitter Topic modeling by tweet aggregation," in ACL Anthology, W17-0210 (Gothenburg), 77-86.
- Sunshy Group of Companies (2018). Grow you Instagram Followers and Engagement with Power-like Comments. Available online at: https://www. journeytoamilliondollars.com/blog/instagram
- TensorFlow (2017). *Transfer Learning Using Pretrained ConvNets*. Available online at: https://www.tensorflow.org/tutorials/images/transfer_learning
- The U.S. Department of Health and Human Services (2016). *E-cigarette Use Among Youth and Young Adults*. A Report of the Surgeon General. Available online at: https://e-cigarettes.surgeongeneral.gov/documents/2016_SGR_Full_ Report_non-508.pdf
- The U.S. Department of Health and Human Services (2017). *Preventing Tobacco Use Among Youths, Surgeon General Fact Sheet.* Office of the Surgeon General. *Content last reviewed on June* 6, 2017. Available online at: https://www. surgeongeneral.gov/library/reports/preventing-youth-tobacco-use/factsheet. html
- The U.S. Food and Drug Administration (2018a). FDA Launches New, Comprehensive Campaign to Warn Kids About the Dangers of E-Cigarette Use as Part of Agency's Youth Tobacco Prevention Plan, Amid Evidence of Sharply Rising Use Among Kids. Last modified September 18, 2018. Available online at: https://www.fda.gov/news-events/press-announcements/fda-launchesnew-comprehensive-campaign-warn-kids-about-dangers-e-cigarette-usepart-agencys-youth
- The U.S. Food and Drug Administration (2018b). Statement from FDA Commissioner Scott Gottlieb, M.D., on Proposed New Steps to Protect Youth by Preventing Access to Flavored Tobacco Products and Banning Menthol in Cigarettes. Last modified November 15, 2018. Available online at: https://www. fda.gov/news-events/press-announcements/statement-fda-commissionerscott-gottlieb-md-proposed-new-steps-protect-youth-preventing-access
- The U.S. Food and Drug Administration (2019a). *The Real Cost Campaign*. Last modified September 11, 2019. Available online at: https://www.fda.gov/ tobacco-products/public-health-education-campaigns/real-cost-campaign
- The U.S. Food and Drug Administration (2019b). FDA, FTC Take Action to Protect Kids by Citing Four Firms that Make, Sell Flavored E-liquids for Violations Related to Online Posts by Social Media Influencers on Their Behalf. Available online at: https://www.fda.gov/news-events/press-announcements/ fda-ftc-take-action-protect-kids-citing-four-firms-make-sell-flavored-eliquids-violations-related (accessed June 7, 2019).
- The U.S. Food and Drug Administration (2019c). Section 201 of the Tobacco Control Act – Cigarette Label and Advertising Warnings. Last modified May 15, 2019. Available online at: https://www.fda.gov/tobacco-products/rulesregulations-and-guidance/section-201-tobacco-control-act-cigarette-labeland-advertising-warnings
- The U.S. Food and Drug Administration (2019d). Understanding the Health Impact and Dangers of Smoke and 'Vapor.' Last modified March 04, 2019. Available online at: https://www.fda.gov/news-events/fda-voices-perspectivesfda-leadership-and-experts/understanding-health-impact-and-dangerssmoke-and-vapor
- The U.S. Food and Drug Administration (2019e). Vaporizers, E-Cigarettes, and Other Electronic Nicotine Delivery Systems (ENDS). Last modified June 19, 2019. Available online at: https://www.fda.gov/tobacco-products/productsingredients-components/vaporizers-e-cigarettes-and-other-electronicnicotine-delivery-systems-ends
- The University of Stanford (2013). *Convolutional Neural Network*. Available online at: http://deeplearning.stanford.edu/tutorial/supervised/ ConvolutionalNeuralNetwork/
- Tolentino, J. (2018, May 14) The promise of vaping and the rise of JUUL. *The New Yorker*. Available online at: https://www.newyorker.com/magazine/2018/ 05/14/the-promise-of-vaping-and-the-rise-of-juul

- VaporDNA (2019). VaporDNA Influencer Program. Available online at: https:// vapordna.com/pages/influencer-program
- Wang, T. W., Gentzke, A. S., Creamer, M. R. Cullen, K. A., Holder-Hayes, E., Sawdey, M. D., et al. (2019). Tobacco product use and associated factors among middle and high school students - United States, 2019. Morbid. Mortal. Week. Rep. 68, 1–22. doi: 10.15585/mmwr.ss6 812a1
- Zhang, Y., Allem, J. P., Unger, J. B., and Boley Cruz, T. (2018). Automated identification of hookahs (waterpipes) on instagram: an application in feature extraction using convolutional neural network and support vector machine classification. J. Med. Internet Res. 20:e10513. doi: 10.2196/10513

Conflict of Interest: The authors declare that the research was conducted in the absence of any commercial or financial relationships that could be construed as a potential conflict of interest.

Copyright © 2020 Vassey, Metayer, Kennedy and Whitehead. This is an open-access article distributed under the terms of the Creative Commons Attribution License (CC BY). The use, distribution or reproduction in other forums is permitted, provided the original author(s) and the copyright owner(s) are credited and that the original publication in this journal is cited, in accordance with accepted academic practice. No use, distribution or reproduction is permitted which does not comply with these terms.