



Resistance and Resilience of Hyrcanian Mixed Forests Under Natural and Anthropogenic Disturbances

Mehdi Vakili^{1*}, Zahed Shakeri², Saeed Motahari¹, Maryam Farahani¹, Zachary James Robbins³ and Robert M. Scheller³

¹ Environment Department, Islamic Azad University, Roudehen, Iran, ² Faculty of Organic Agricultural Sciences, University of Kassel, Witzenhausen, Germany, ³ Department of Forestry and Natural Resources, North Carolina State University, Raleigh, NC, United States

OPEN ACCESS

Edited by:

Axel Tim Albrecht, Forstliche Versuchs- und Forschungsanstalt Baden-Württemberg (FVA), Germany

Reviewed by:

Kevin J. Dodds, United States Forest Service, United States Department of Agriculture (USDA), United States Victor Danneyrolles, Université de Sherbrooke, Canada

*Correspondence: Mehdi Vakili mehdi.environment82@gmail.com

Specialty section:

This article was submitted to Forest Disturbance, a section of the journal Frontiers in Forests and Global Change

Received: 11 December 2020 Accepted: 23 June 2021 Published: 21 July 2021

Citation:

Vakili M, Shakeri Z, Motahari S, Farahani M, Robbins ZJ and Scheller RM (2021) Resistance and Resilience of Hyrcanian Mixed Forests Under Natural and Anthropogenic Disturbances. Front. For. Glob. Change 4:640451. doi: 10.3389/ffgc.2021.640451

Biological disturbances are integral to forest ecosystems and have pronounced effects on forest resistance, resilience, and diversity. The Hyrcanian mixed forest, in northern Iran, is at risk of declining resistance, resilience, and diversity due to ongoing pressure from land use change, harvesting, and biological disturbances. We analyzed the resistance and resilience of this area under two biological disturbances (i.e., oak charcoal fungus, Biscogniauxia mediterranea, and alder leaf beetle, Galerucella lineola) and in concert with proposed harvesting. We used a simulation modeling approach whereby we simulated 12 combinations of biological disturbances and harvesting scenarios using the LANDIS-II landscape change model. We estimated the correlation between forest resistance and resilience and tree species diversity to harvesting and biological disturbance. We analyzed the full species composition and age class for 30 and 100 years after disturbances in order to assess resistance as the change in species composition over time. We considered resilience as the ability to recover from a disturbance back to a similar initial state. Results indicate a positive effect of biological disturbances and harvesting on diversity. Our simulations resulted in a negative relationship between diversity-resistance and diversity-resilience within high diversity areas. Our simulation of the Hyrcanian forest reveals that harvesting and biological disturbances, as tested, fulfill the goal of maintaining forest diversity. However, increasing diversity does not always follow by increasing forest resistance and resilience. Scenarios with oak charcoal fungus, both with and without harvesting indicate the lowest decrease in resilient and resistant.

Keywords: forest management, Hyrcanian forest, insect outbreak, LANDIS-II, oak charcoal disease, resilience, resistance

INTRODUCTION

Forest landscapes are subject to a broad range of disturbances. Biological disturbances, those caused by insect and disease outbreaks, are among the principle agents of forest change and cause tree mortality at scales ranging from individual trees to entire regions (Wood and Van Sickle, 1994; Unger and Stewart, 1995; MacLean, 2008; Sturtevant et al., 2004; Trumbore et al., 2015).

Insects and pathogens play an important role in regulating forest ecosystem functions, and there is increasing evidence that these organisms are one of the primary determinants of forest structure and composition (Lewis and Lindgren, 2000).

Biological disturbances are one of the most prevalent disturbances in the Hyrcanian forests bordering the Caspian Sea. These forests stretch like a green belt over the northern slopes of the Alborz mountain range and along the southern borders of the Caspian Sea. Their range extends across three provinces of Iran (i.e., Gilan, Mazandaran, and Golestan) from Astara in the northwest of Iran to the vicinity of Gorgan (Golidaghi) in the northeast of Iran, and also include a small western portion in the country of Azerbaijan (Figure 1A). This covers an area of 1.85 million ha, and contains $\sim 15\%$ of the total Iranian forests and 1.1% of the country's area (Sagheb-Talebi et al., 2004). The Hyrcanian forests contain a unique assemblage of endemic tree species (Tohidifar et al., 2016), yet are threatened by land-use change and mortality from biological disturbances. Several pathogen and insects species have caused extensive tree mortality in Hyrcanian forests (Hajizadeh et al., 2016), including oak charcoal disease [Biscogniauxia mediterranea (De Not.) Kuntze], and brown alder leaf beetle [Galerucella lineola Fabricius] (Sadeghi et al., 2004; Karami et al., 2018). Tohidifar et al. (2016) noted that since 1950, the total area of Hyrcanian forests has declined from 2,750,000 ha to 1,850,000 ha (32.7%) due to a wide range of perturbation (anthropogenic and biological disturbances).

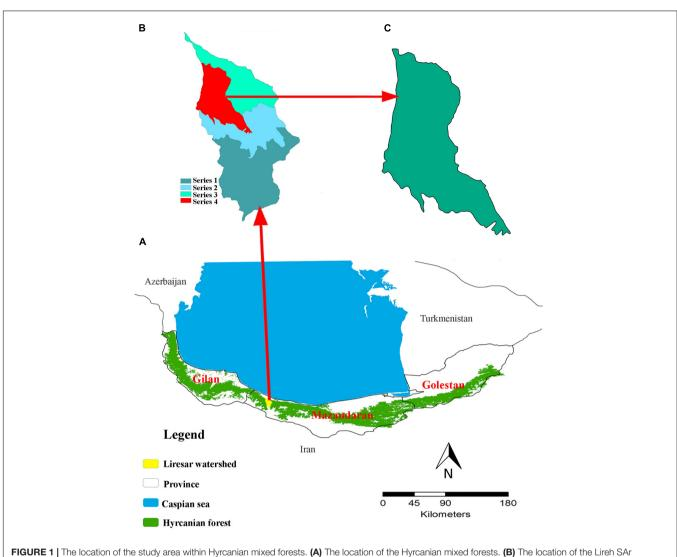
Harvesting also occurs within the Hyrcanian forests through land use change and logging. Homogenous harvesting (e.g., clear-cut) can result in greater landscape scale susceptibility to other disturbances, reducing both resistance and resilience (Drever et al., 2006). Harvesting alters the disturbance legacy of a region and has the potential to remove the ecological memory (such as soil build-up, seedbanks, or heterogeneity) reducing its resilience to subsequent disturbance (Johnstone et al., 2016). Other silvicultural treatments, however, may increase the resilience of forests by increasing heterogeneity, reducing the drivers of initiation or spread of a disturbance, or increasing the likelihood of regeneration of a given species (DeRose and Long, 2014). It is therefore crucial to understand whether the Hyrcanian forests will remain ecologically resilient under this disturbance regime (the long term pattern of a disturbance acting on particular location), or whether tree species composition of the area will be permanently altered in the coming century.

Resilience is a key component of forest ecosystems (Yan et al., 2011). While the concept of resilience is ubiquitous in ecology, researchers are still uncertain on the definitive characterization or demarcation of ecosystem resilience. As mentioned by Klein et al. (2003), there are a vast number of definitions of resilience with various characteristics. Engineering resilience is defined as the time required for a system to return to predisturbance conditions, following a disturbance event (Holling, 1973; Pimm, 1984). This is how we will define "resilience" throughout this paper.

Some authors have regarded resistance as an integral part of resilience (Walker et al., 2004), while Grimm and Wissel (1997) have considered it as a separate property, which measures the degree to which a system remains unchanged despite perturbation, likewise, we use this definition of resistance here. Newton and Cantarello (2015) noted that if the maintenance of a forest ecosystem in its current state is a priority, despite a changing disturbance regime, then resistance could provide an appropriate objective. Resistance can also be regarded as synonymous with the stability of a landscape. Higher diversity may lead to greater stability and resistance (Elton, 1958; Tilman and Downing, 1994; McCann, 2000; Tilman et al., 2006; Moore et al., 2011). It is also important to understand the resistance and resilience of the Hyrcanian forests, given the magnitude of the damage of alder beetle and oak fungus outbreaks, and the economic significance of the host trees (Sadeghi et al., 2004; Karami et al., 2018).

Ecological resilience is hard to quantify (Grimm and Calabrese, 2011), and consequently it is still controversial how to measure it directly (Webb, 2007). Holling (1973) and Gunderson (2000) defined ecological resilience as the magnitude of the maximum disturbance the ecosystem can absorb before it changes into another state. Others have estimated the time for the system to recover back to the stable state following disturbance (Grimm and Calabrese, 2011) or the maximum stress the ecosystem can absorb without changing (Mitchell et al., 2000). In contrast, Martin et al. (2011) used engineering resilience, the time required following disturbance to come back to its initial state. Such analyses can be carried out with simulation models (Pimm and Lawton, 1977; Duveneck and Scheller, 2016).

It is important to quantify the resistance of the Hyrcanian forest to disturbances as it is a refuge for many quaternary species and considered as a national treasure mainly due to its high species diversity (Shakeri et al., 2012; Sagheb-Talebi et al., 2014). These Hyrcanian forests are considered as one of the oldest and most threatened temperate forests globally. These forests are a mixture of uneven-aged deciduous broadleaf tree species (Sagheb-Talebi et al., 2014). The mixed Hyrcanian forests rise from 20 m to an altitude of 2,800 m, and encompass a variety of different forest types. Fagus orientalis, Quercus castaneifolia, Carpinus betulus, Parrotia persica, Acer velutinum, Alnus subcordata, and Alnus glutinosa are among the most important tree species and can form either pure stands (i.e., if dominant tree covers more than 80% of the area) or mixed stands (if none of the dominant species can cover more than 80% of the stand). The management objective of Iranian forest organization is to preserve the current composition of forest stands and avoid any shift in the composition of commercial forest types (e.g., pure Fagus orientalis, Quercus castaneifolia, and other mixed types). Therefore, we explored how biological disturbances and harvesting may alter the long-term resistance and resilience of Hyrcanian forests via forest change simulations. Our main objective was to determine whether Hyrcanian forests will be resilient and resistant following insect and fungal outbreaks under ongoing harvesting operations.



watershed within the Hyrcanian forests included 4 series. (C) The location of the study area in series 4.

MATERIALS AND METHODS

Study Location

Our study area covered a section of the Hyrcanian mixed forests along the southern coast of the Caspian sea and northern slopes of the Alborz mountains (**Figure 1B**). We selected this study area due to its detailed records of forest management practices and frequent reports by local experts about the alder leaf beetle and oak charcoal outbreak. Our focal watershed has an area of 2,567 ha (**Figure 1C**). Elevation ranges from 220 to 700 m. The slope varies between 0 and 30%. The climate is temperate and humid with an average annual precipitation of 1188.6 mm and mean annual temperature of 15.2°C.

Forest Types Classification

The dominant tree species are common hornbeam (*Carpinus betulus*), caucasian alder (*Alnus subcordata*), chestnut-leaved oak (*Quercus castaneifolia*), date-plum (*Diospyros lotus*) and

persian ironwood (Parrotia persica). Caucasian alder constitutes over 7% the land of the northern forests of Iran, and is considered as the fourth most commercially important tree of the Hyrcanian forests after the oriental beech (Fagus orientalis), common hornbeam and chestnut-leaved oak trees (Sadeghi et al., 2004). Caucasian alder is a native species to the Hyrcanian forest and has an important ecologic and economic role in the region (Sagheb-Talebi et al., 2004). To classify forests we followed the forest type identification used by the Iranian forest service [modified from Küchler and Zonneveld (2012)]. If a dominant tree species makes up more than 80% of the stand composition, the stand is classified as a pure type, otherwise if the second species makes up more than 20%, the classification will be composed of the first and second dominant tree names. In case the stand contains more than three codominant tree species, it will be called mixed broadleaf type. Mixed broadleaf is the second main forest type after Fagus orientalis type in the Hyrcanian forest. It is both the most diverse

group and contains the most economically valuable tree species such as chestnut-leaved oak, Velvet maple (*Acer velutinum*), Cappadocian Maple (*Acer cappadocicum*) and Caucasian alder. Other major remaining forest types include *Carpinus*, *Carpinus-Diospyros*, and *Carpinus-Parrotia* and *Alnus-Carpinus* (Forests, Rangelands and Watershed Management Organization).

Dominant Biological Agents

Oak charcoal fungus can survive in aerial organs of chestnutleaved oak and acts as a pathogen when chestnut-leaved oak is under stress, particularly during drought (Capretti and Battisti, 2007). Oak Charcoal disease results in cambium necrosis which can initiate a decline in tree health leading to the death of the host trees. The first symptoms of charcoal disease are the discolorations and browning of the leaves, the drying of foliage, viscous liquid exudates and lengthwise bark cracks. Subsequently, the outer bark begins to slough off the area of infection, this can be identified by recognizing pieces of bark at the base of the tree (Ragazzi et al., 2012). Cankers are usually localized in the bark of stems or twigs of trees and can rapidly enlarge lengthwise in humid weather conditions. The pathogen results in cambium necrosis and kills portions of the sapwood; hence increasing potential for stem breakage. If cankers girdle the stem, the branches will die. These weakened trees are predisposed to secondary infection through branch stubs and other wounds (Inácio et al., 2011). The infection and mortality rate caused by charcoal fungus were 69 and 3% per year, respectively, in the Hyrcanian forests (these values related to the study that was conducted in the east part of Hyrcanian forests of Iran) (Karami et al., 2018). Oak charcoal fungus may cause irreversible damages to the wood quality and subsequently to the forest (Inácio et al., 2011; Henriques et al., 2014).

Brown alder leaf beetles (*Galerucella lineola* Fabricius) are herbaceous defoliators that use species of Salicaceae family for feeding and oviposition (Hambäck et al., 2013). Both larvae and adults feed on the plants emerging buds leading sometimes to quite severe and extensive damage (Escherich, 1923; Kovačevič, 1957; Hunter, 1992; Hoeglund et al., 1999; Sage et al., 1999). High activity of the alder leaf beetles is known on alder trees (*Alnus subcordata*) in Iran (Sadeghi et al., 2004). Separately Gharadjedaghi (1997) studied the occurrence and dynamics of the abundance of *G. lineola* in the vicinity of Bayreuth (northern Bavaria). According to the author there was a heavy outbreak of the chrysomelid on alder trees.

The larger understanding of the brown leaf alder beetle life cycle is as follows: after over-wintering, adults emerge in April and start their feeding period, followed by copulation and oviposition (egg-laying). The larval stages are generally found from May–July. Then the new generation of adult beetles appeared in July–August and feeds before hibernating (Kendall and Wiltshire, 1998). However, in Iran imagoes activate already at the end of March (Sadeghi et al., 2004). The damage is mostly related to adult wintering insects because these insects are veracious feeders and consume a large amount of plant material while growing. When adults feed it leads to irregular holes in the leaf surface destroying the leaves and reducing photosynthesis and weaking the tree, therefore it increase the mortality rate (Sadeghi et al., 2004). Caucasian alder trees are among the most dominant species in Hyrcanian forests, and the incidence of the beetle could considerably alter forest composition (Sadeghi et al., 2004).

Simulation Model Framework and Parameterization

We quantified the effects of biological disturbances and harvesting on resilience and resistance using LANDIS-II (v6.1) a forested landscape succession and disturbance model (Scheller et al., 2007). LANDIS-II is a spatially explicit and stochastic model that simulates how ecological processes (including growth, succession, dispersal, and disturbances) affect a forested landscape over time. LANDIS-II requires unique life history parameters for each tree species, such as shade tolerance and dispersal distance (Table 1). Tree species age classes are mapped onto a grid of sites representing the landscape. The sites were initialized to represent the contemporary tree species and age classes present (Scheller et al., 2007). For each species present on a forest site, individual trees classified into age classes. Here, we refer to age classes by the upper bound of its range. For example, a tree cohort aged 11 to 20 would be referred to as age class 20 (Scheller et al., 2007). Our age classes were spaced by 10 years.

LANDIS-II requires an initial community layer (tree species that are present on each site categorized by age class) and ecoregions (areas of similar abiotic characteristics). We developed the initial community layer from our field work that identified the species of each tree and estimated age by measuring tree diameter (see **Supplementary Material**, section 1 for sampling design). To prepare the initial community layer, we field inventoried the Hyrcanian forests using a randomsystematic sampling with a circular plot. The inventory included 667 systematic random (SR) sampling plots of size 1,000 m², designed within a 200 × 200 m grid (the cells resolution in the software was reduced; cell length: 5×5 m = 0.001 ha). Existing stands were used to map the initial communities onto the landscape, however, each cell simulates succession independently when the model run begins.

Landscape ecoregions and species life history were defined using forest and natural resource organization data and forest expert consultation, respectively. We divided our landscape into four ecoregions as identified by soil type.

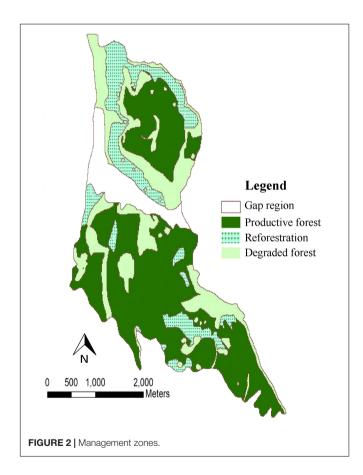
We used Age-only Succession extension v4.1 of LANDIS II to simulate forest succession (Mladenoff and He, 1999). The extension simulates the establishment, aging and mortality of each cohort on each site. To calculate establishment, it uses algorithms that consider species-specific life history attributes (e.g., longevity, shade tolerance, and age) (**Table 1**). The Ageonly Succession Extension also simulates tree mortality caused by senescence and age.

Description and Parameterization of Biological Disturbances Extension

We used the Biological Disturbance Agent extension (BDA) v3.0 (Sturtevant et al., 2004) which simulates tree mortality following major outbreaks of insects and disease at every 5-year time step.

Scientific name	Lng	Mat	Shd	Fire	EffD	MaxD	VRP	MinSA	MaxSA	PF
Alnus subcordata	140	15	2	3	10	40	0.8	20	70	None
Carpinus betulus	200	25	3	2	20	75	0.5	40	100	Resprout
Diospyros lotus	120	12	2	2	6	70	0.4	20	70	Resprout
Acer velutinum	350	27	1	2	20	300	0.6	50	200	Resprout
Acer cappadocicum	250	22	3	2	20	100	0.3	40	100	Resprout
Fraxinus excelsior	225	32	2	2	20	200	0.5	30	100	Resprout
Tilia platyphyllos	250	20	3	3	10	50	0.5	28	100	Resprout
Ulmus glabra	200	20	1	1	30	1000	0.6	30	100	None
Gleditsia caspica	130	20	2	1	10	20	0.5	25	100	Resprout
Albizia julibrissin	90	18	2	1	6	9	0.4	20	70	None
Parrotia persica	275	27	3	2	6	23	0.6	30	200	Resprout
Pterocarya fraxinifolia	175	21	3	3	6	20	0.5	20	80	Resprout
Quercus castaneifolia	750	35	1	3	10	100	0.9	10	400	Resprout
Fagus orientalis	300	30	5	3	10	100	0.6	40	170	None
Populus nigra	175	8	1	1	50	1000	0.9	5	100	None
Salix alba	175	8	2	3	50	1000	0.9	5	100	Resprout

Lng, Longevity; Mat, Maturity; Shd, Shade tolerance; Fire, Fire tolerance; EffD, effective seeding distance; MaxD, Maximum seeding distance; VRP, vegetative reproduction probability; MinSA, Minimum sprout age; MaxSA, Maximum sprout age; PF, Post fire regeneration.



Biological disturbances in LANDIS II are probabilistic at the site (i.e., cell) scale, where each site is assigned a probability value called the biological disturbance probability (BDP). After the BDP is calculated, it is compared to a uniform random number to determine whether the site is disturbed or not. Disturbance causes species- and age cohort-specific mortality in the cell. In the simplest case, BDP is equal to the Site Resource Dominance. This number is calculated on the tree species and age cohorts present and ranges from 0.0 (no host) to 1.0 (most preferred host). In total, five main elements control the probability of biological disturbance within the extension: (1) local resource dominance; (2) host value modifiers that reflect environmental conditions and recent disturbance history; (3) host dominance within a user-specified neighborhood; (4) the temporal outbreak pattern characteristic of the BDA (as parameterized by the user); and (5) BDA dispersal. Additionally, the BDA allows us to simulate multiple biological disturbances concurrently. In this extension, species parameters for each biological agent comprise the host susceptibility classes (1, 2, 3) which are ranked in terms of the probability of sustaining an outbreak (class 1 being the least susceptible and class 3 the most). Each host species has susceptibility class ages indicate the minimum age at which a species enters a respective susceptibility class. These classes determine the age cohorts are subject to mortality if a site is disturbed. Cohorts younger than the minimum age for youngest susceptibility class are immune to the BDA. This helps differentiate young cohorts that are not yet susceptible to certain biological disturbance (Sturtevant et al., 2015). Both biological disturbances represented in this study result in the loss of growth and subsequent decline of the species impacted. This can result in additional effects beyond mortality, however, given the limitation of the modeling framework, we are only able to represent here the eventual mortality that occurs among a portion of the population. See Supplementary Material, sections 2, 3, and 4 for oak charcoal fungus (Supplementary Table 1), alder leaf beetle in non-equilibrium state (Supplementary Table 2) and

alder leaf beetle in equilibrium state (**Supplementary Table 3**) parameterization, respectively.

Description and Parameterization of Harvest Extension

We also utilized Base Harvest Disturbance Extension v3 (Gustafson et al., 2000) at every 5-year time step to implement harvest prescriptions. The harvest simulations were carried out within management areas. Each of the management area consist of a unique collection of stands. Each of the management areas and stands also requires its own input map (Scheller et al., 2015). To simulate harvesting, we set a 5-year time step. Three management areas were specified based on Forests, Rangelands and Watershed Management Organization classification which is formed from the quality, quantity and type of tree species in various parts of the forest. The management areas were classified as productive forest (Area 1), degraded forest (Area 2) and reforestation (Area 3) (Figure 2). Within each management area, we designated stands based on the type of tree species and their dominance on the forest landscape resulting in 193 stands. Each management area had one harvesting prescriptions. Hence, the three prescriptions were parameterized according to the policy of the Forests, Rangelands and Watershed Management Organization (FRWO). For the Hyrcanian mixed forests the management goal is to conserve forests as a diverse and mixed uneven-aged structure. According to forest expert's views, selecting an appropriate cutting method with respect to characteristics of each management areas would be a proper tool for implementing the policy. The productive forest management area prescription was based on the single-tree selection system wherein harvest is based on the longevity of each species. Therefore, we ranked these stands by weighting stand selection based the number of the trees available for each species per hectare; the most trees per hectare were ranked highest. Cohorts within the stand were harvested based on their longevity. This harvesting prescription increases tree regenerating, thus helping to restore the forest to its natural state (mixed and uneven-aged forest). The reforestation management area was parameterized according to the forest organization plan for the thinning cuts. Stands were ranked to target shade intolerant and pioneer tree species planted in the reforestation areas (e.g., Caucasian alder and Velvet maple). Cohorts were removed based on the typical thinning regimes (ages from 15 to 30). This prescription allowed reproduction of other tree species to turn these areas into mixed and diverse forests. The forest organization's plan for the degraded management area was a clear-cutting prescription; all trees were removed from stands that were randomly selected. We simulated planting of shade intolerant tree species including Caucasian alder, Velvet maple and chestnut-leaved oak. In this harvest prescription, planting shade intolerant and pioneer tree species resulted in a more diverse forest. We fixed harvesting rate at 5% of each management area at each time step.

TABLE 2 | Twelve scenarios that combined two Biological Disturbance Agents

 (BDA) and harvesting for simulation in the LANDIS-II simulation framework.

Scenarios	Descriptions		
ND	No disturbance		
НО	Harvest only		
OCF-NH	Oak charcoal fungus/no harvest		
OCF-H	Oak charcoal fungus/harvest		
ALB-NH	Alder leaf beetle/no harvest		
ALB-H	Alder leaf beetle/harvest		
ALBE-NH	Alder leaf beetle equilibrium/no harvest		
ALBE-H	Alder leaf beetle equilibrium/harvest		
BD-NH	Both disturbance/NO harvest		
BDE-NH	Both disturbance equilibrium/no harvest		
BD-H	Both disturbance/harvest		
BDE-H	Both disturbance equilibrium/harvest		

Experimental Design

Our experimental design contained 12 scenarios by which we examined whether each stand was resistant or resilient (or neither) following biological disturbances and harvesting operation (Table 2). We tested oak charcoal fungus by itself, alder leaf beetle by itself, and both together. Because there is limited data on the ultimate mortality caused by LAB, we designed two scenarios for alder leaf beetle disturbance regime; one where the ultimate morality is slight (equilibrium state; only older cohorts would be killed), and the other where the alder leaf beetle results in a high level of mortality (non-equilibrium state; all age-class cohorts could be killed). We ran each of the two biological disturbance scenarios separately and combined, both with the presence and absence of harvest activity to evaluate the effect of harvesting on landscape resilience and resistance. All scenarios were simulated for 100 years. Our simulations had a 10 m² (0.001-hectare) resolution and our landscape was 2,567 ha. Each scenario was replicated three times. We analyzed the patterns with a classification scheme based on forest types as defined by FRWO of Iran.

Measuring Resilience and Resistance

To measure the resistance and resilience of our study area, we used a method similar to Duveneck and Scheller (2016). We assessed simulated forest resistance by measuring the dissimilarity of initial species composition and age class under effects of biological disturbances outbreak over the course of 100 years. Following their method, we used the Hyrcanian forest manager point of views to define a proper resistance criterion for the Hyrcanian forest. If the forest type classification was the same and the maximum age did not decrease by more than 5%, the stand was considered resistant, otherwise it was not. To measure resilience, we evaluated the recovery of species composition from the initial point over a 30-year period. Each cell was checked against its future self every 10 years that followed. For this, we looked at each cell deemed not to be resistant then we looked at whether it recovers to its initial state over the next 30 years (or at all). Those that recovered to the original state any time in the next 30 years are classified resilient.

RESULTS

Species Composition

Species composition changed between the years 0 and 100 dependent on disturbance and harvest scenario (**Figures 3, 4**). In the oak charcoal fungus scenario without harvest (OCF-NH), pure *Carpinus* type remained dominant and relatively unchanged by the year 80, and then it decreased rapidly and was replaced primarily by *Alnus-Carpinus* type in the year 100 (**Figure 3D**). Mixed broadleaf type was the second most dominant at the end of simulation. Whereas, with forest management (OCF-H), *Carpinus* declined gradually by the year 50 and then plunged sharply. *Carpinus* was replaced by mixed broadleaf and *Alnus-Carpinus* (**Figure 3C**).

The ALB-NH (alder leaf beetle/no harvest, Figure 3H) and BD-NH (both disturbance/no harvest, Figure 3F) scenarios showed that in the absence of harvest management, the number of pure Carpinus type stands experienced a relatively steep decline from the start of the period and was nearly eliminated by the year 100. There was a corresponding rise in the number of Carpinus-Diospyros stands which exceeded that of pure Carpinus stands around the year 50. Carpinus-Diospyros stands peaked around the year 60, climbing to between 300 ha in ALB-NH and BD-NH scenarios. Following this, Carpinus-Diospyros declined and was supplanted with Carpinus-Parrotia and Alnus-Carpinus stands. Carpinus-Parrotia became dominant in ALB-NH and BD-NH scenarios (Figures 3H,F). By contrast, when the alder leaf beetle was parameterized in the equilibrium state under the same condition as ALBE-NH and BDE-NH scenarios, there was not a sharp and constant reduction in the amount of pure *Carpinus* stands (Figures 4A,C). However, these stands do decline by the year 80 and then pure Carpinus sites undergo a steep decline. Additionally, there was negligible growth in the number of other stand types especially in Carpinus-Diospyros and Carpinus-Parrotia stands unlike the non-equilibrium state. Harvesting accelerated the decline of pure Carpinus stand and slowed the increase of Carpinus-Diospyros in all scenarios (Figures 3A,C,E,G). Harvesting increased other species dominance, especially mixed broadleaf species. Harvesting generated similar behavior in the alder leaf beetle equilibrium/non-equilibrium scenarios (Figures 4B,D).

Forest Resistance

We analyzed each scenario to assess how the number of resistant cells changed through time (**Table 3**). After 100 years, we forecast that the number of resistant sites will decline around 46% for the no disturbance (ND) scenario as baseline, suggesting that a majority of the forest will not be resistant under any of the scenarios examined. For the scenarios without harvesting, the greatest decline in resistant sites after 30 years was under BD-NH scenario. Compared to a no disturbances (ND) scenario,

BD-NH (oak charcoal fungus plus alder leaf beetle without harvest) had 30% fewer resistant sites. The alder leaf beetle in non-equilibrium without harvest operation (ALB-NH) was about 19% less resistance than the ND scenario. The scenarios of ALBE-NH and BDE-NH are in the third and fourth place, respectively, with about 7 and 3% less resistant area (**Table 3**). The least reduction in the number of resistant sites was OCF-NH scenario. In the year 100, the order of the decreasing effect of the scenarios on the number of resistant sites remained similar to year 30 (**Table 3**).

These patterns changed when we included harvesting (Table 4). After 30 years, the greatest difference in the area of resistant sites was between the ALB-H and the scenario of no disturbances (ND), a 37% decline in resistant sites. This was followed by BD-H with a 37% decrease in resistant sites compared to the control scenario (Table 4). Other important declines due to harvesting came from BDE-H and ALBE-H scenarios with 16 and 16% drop in resistant sites, respectively. The smallest reduction was under the OCF-H scenario with a 13% decline in resistant sites. After 100 years, this trend changed so that in a descending order from the largest decline to the lowest is as follows: scenario ALB-H with a 70% decrease, BD-H scenario with a 69% decrease, BDE-H scenario with a 67% decrease, ALBE-H and OCF-H scenarios with 65 and 57% reduction in the amount of resistant sites (Table 4).

Forest Resilience

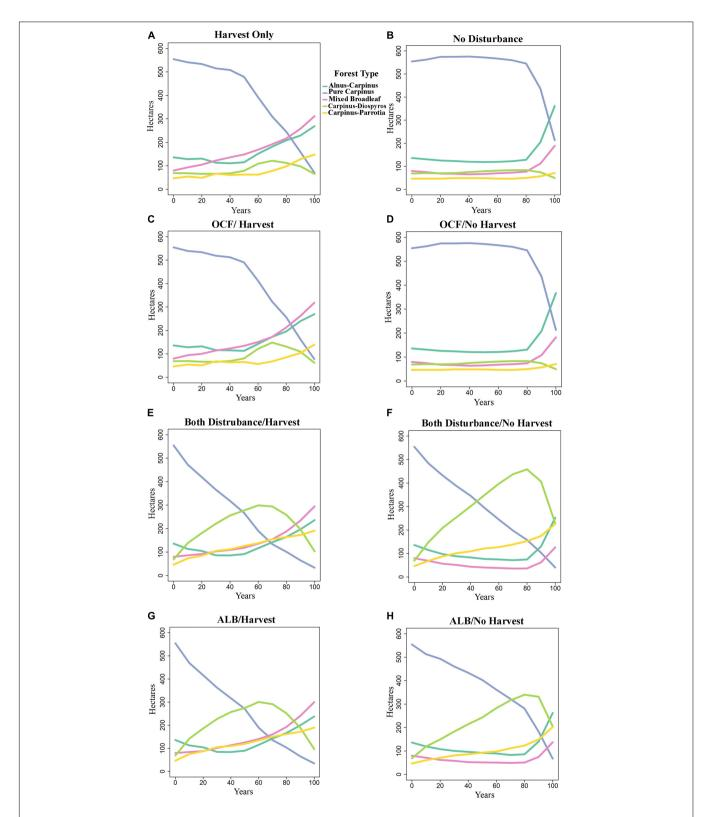
We forecast the number of resilient sites (measured as recovery from initial point after 30 years) and its changes under different biological disturbance. Throughout the simulated period the forest was resilient (>50% cells recovered) under the no disturbance (ND) and OCF-NH (oak charcoal fungus/NH) scenarios (**Table 5**).

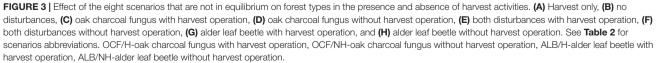
The simulated forest landscape was not resilient (<50% cells recovered) under any of the scenarios in the presence of harvest (**Table 6**).

Effect of Biological Disturbances on Species Dissimilarity

The species dissimilarity remained unchanged under outbreaks of oak charcoal fungus (OCF; **Figure 3D**) from the control scenario of no disturbances (ND; **Figure 3B**). This suggests that forest demography along may lead to these successional shifts over time regardless of disturbance.

Unlike our hypothesis (decreasing trend of dissimilarity under biological disturbances in the future), the results also show that the most and second most dissimilarity will happen under outbreak of alder leaf beetle (ALB-NH; **Figure 3H**) and both of biological agent together (BD-NH; alder leaf beetle plus oak charcoal fungus, **Figure 3F**), respectively, in comparison of no disturbances scenario simulation (ND; **Figure 3B**). As the area of pure *Carpinus* forest type will decline, the area of *Carpinus* species combined with other tree species will increase simultaneously (*Carpinus-Diospyros and Carpinus-Parrotia*).





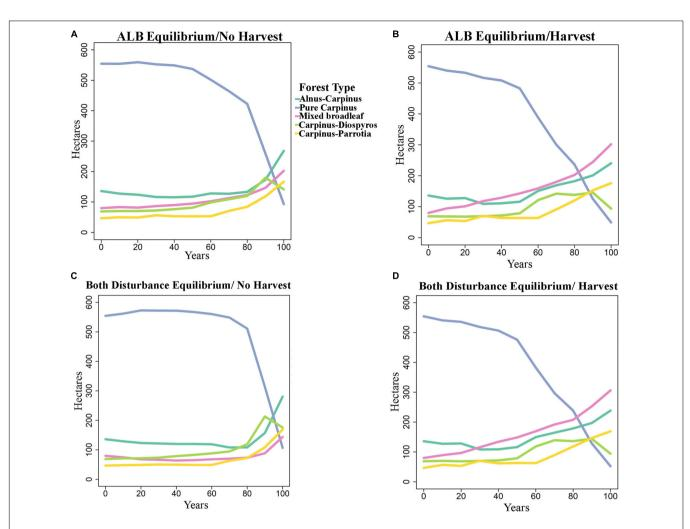


FIGURE 4 | Effect of four equilibrium scenarios on forest type composition in presence and absence of harvest activities. (A) Alder leaf beetle in equilibrium state without harvest operation, (B) alder leaf beetle in equilibrium state with harvest operation, (C) oak charcoal fungus plus alder leaf beetle in equilibrium state without harvest operation, and (D) oak charcoal fungus plus alder leaf beetle in equilibrium state with harvest operation. See Table 2 for scenarios abbreviations.

ABLE 3 Effect of biological disturbance on forest resistance in the absence of harvesting.

Scenarios runs	Year 30 NR	Year 30 R	Year 100 NR	Year 100 R
mean (ha)	mean (ha)	mean (ha)	mean (ha)	mean (ha)
ALB-N	213 (137–290)	672 (596–748)	650 (611–687)	236 (197–273)
ALBE-NH	119 (75–164)	766 (721–810)	634 (581–688)	251 (196–305)
BD-NH	304 (296–312)	581 (572–589)	688 (684–691)	197 (194–200)
BDE-NH	85 (84–86)	800 (800–801)	599 (596–602)	286 (283–289)
OCF-NH	62 (62–62)	823 (823–823)	446 (446–446)	440 (440–440)
ND	58 (58–58)	827 (827–827)	440 (440–400)	446 (446-446)

Not resistant (NR), Resistant (R), 95% Cl in parentheses. See Table 2 for scenarios abbreviations.

DISCUSSION

Biological Disturbances

The simulated forest landscape became not-resilient (<50% resilient) after 30 years except in the OCF-NH (oak charcoal fungus/no harvest) disturbance regime (**Table 5**). Over the same time period the forest was resistant following all biological outbreak scenarios, despite the decreasing trend in the number

of resistant stands, after 100 years the cumulative decrease in resistant stands resulted in a non-resistant landscape under all scenarios (**Table 3**).

Pathogenic organisms and herbivorous insects are integral components of forest ecosystems, altering the diversity of those ecosystems in many ways (Goheen and Hansen, 1993; Hansen et al., 1997). It is the subject of debate whether or not biological disturbances increase diversity; it has been TABLE 4 | Effect of biological disturbance on forest resistance in the presence of harvesting.

Scenarios runs	Year 30 NR	Year 30 R	Year 100 NR	Year 100 R mean (ha)
mean (ha)	mean (ha)	mean (ha)	mean (ha)	
ALB-H	368 (365–372)	517 (513–521)	751 (749–753)	135 (133–136)
ALBE-H	187 (181–194)	699 (692–704)	729 (728–731)	156 (155–157)
BD-H	367 (364–371)	518 (515–521)	749 (746–752	136 (133–139)
BDE-H	195 (188–201)	691 (684–697)	738 (736–740)	147 (145–149)
OCF-H	172 (166–178)	713 (707–719)	695 (691–700)	190 (186–194)
НО	180 (177–182)	706 (703–709)	700 (700–701)	185 (184–186)
ND	58 (58–58)	827 (827–827)	440 (440–440)	446 (446-446)

Not resistant (NR), Resistant (R), 95% CI in parentheses See Table 2 for scenarios abbreviations.

TABLE 5 | Effect of biological disturbance on forest resilience in the absence of harvest scenario over the 30 years, 95% CI in parentheses See Table 2 for scenarios abbreviations.

Scenarios runs	Total resilience (ha)	Not-resilient (ha)	Percent resilient
ALB-NH	49 (44–53)	164 (92–236)	23.0% (15–36%)
ALBE-NH	56 (40–72)	64 (36–92)	46.7% (29–66%)
BD-NH	52 (51–53)	252 (245–259)	17.1% (17–18%)
BDE-NH	42 (42–42)	43 (43–43)	49.4% (49–50%)
OCF-NH	35 (35–35)	27 (27–27)	56.5% (56–57%)
ND	35 (35–35)	23 (23–23)	60.3% (60–61%)

TABLE 6 | Effect of biological disturbance on forest resilience in the presence of harvest scenario over the 30 years, 95% Cl in parentheses See Table 2 for scenarios abbreviations.

Scenarios runs	Total resilience (ha)	Not-resilient (ha)	Percent resilient
ALB-H	73 (73–74)	295 (291–299)	19.8% (19–20%)
ALBE-H	84 (84–85)	103 (97–109)	44.9% (43–47%)
BD-H	74 (72–75)	294 (289–298)	20.1% (19–21%)
BDE-H	83 (83–83)	112 (105–118)	42.6% (41–44%)
OCF-H	79 (79–80)	93 (87–99)	45.9% (44–48%)
НО	81 (80–81)	99 (97–101)	45.0% (44–46%)
ND	35 (35–35)	23 (23–23)	60.3% (60–61%)

proposed that endemic pathogens increase the diversity of forests (van der Kamp, 1991; Goheen and Hansen, 1993; Thom and Seidl, 2016), On the contrary, exotic pathogens may destroy diversity (Hansen, 1999). Our results using an endemic biological disturbance suggest that they generate higher diversity through increasing tree species dissimilarity by decreasing the dominate forest type (pure Carpinus), thus leading to the increase the amount of other forest types (*Carpinus-Diospyros* and *Carpinus-Parrotia*).

The biological disturbances on the landscape increased the diversity in the forest via increasing the dissimilarity of tree species. The disturbances with the greatest mortality (BD-NH and ALB-NH scenarios; **Figures 3F,H**, respectively) drastically increased tree species dissimilarity by causing a significant decrease in the single dominant forest type and therefore generated higher total forest diversity. During severe outbreaks of the alder leaf beetle, the dominate forest type (*Carpinus*) experienced a noticeable reduction, leading to an increase of the less dominant (*Carpinus-Diospyros* and *Carpinus-Parrotia*) forest types (**Figures 3F,H**). The less severe disturbance scenarios (BDE-NH and ALBE-NH scenarios) showed a similar trend but to a lesser affect (**Figures 4A,C**).

The response of the forest to the alder leaf beetle may depend on the intensity of the outbreaks. Because this is not known, we ran two alder leaf beetle disturbance regimes. In the first only older cohorts would be killed (equilibrium), and in the second all age-class cohorts could be killed (non-equilibrium). In the equilibrium state (alder leaf beetle equilibrium/No harvest; ALBE-NH; **Figure 4A**), forests showed less dissimilarity than the same as the scenarios in non-equilibrium state (ALB-NH, **Figure 3H**), but the reproduction of Caucasian alder was greater in the non-equilibrium state and the reproduction of young and middle-aged cohort of Caucasian alder tree allowed the species to survive (**Figure 4A**).

The difference between these two disturbance regimes is accounted for in the uncertainty in the alder leaf beetle mortality pattern. During the strongest outbreak (class 3), the scenarios with more severe mortality (ALB-NH, BD-NH) considered that Caucasian alder trees in all age classes (healthy and susceptible trees) would be killed (**Table 3**). In the equilibrium model (ALBE-NH, BDE-NH), only age classes greater than 90 would be killed (only susceptible and weakened trees) (**Supplementary Table 3**). This in turn leads to a period between the years of 40 to 100 in which common hornbeam mixed forest becomes the dominant species. This same pattern can be seen in the harvest only scenario with the window for alder domination being shorter. This difference in susceptible ages allows changes the establishment of new species, which then contribute to the shift in forest type.

The selection pressure, and the timing of the decline in *Carpinus* trees, however, did not affect the final forest composition as *Carpinus* and *Carpinus-Diospyros* declines and the other forest types establish more readily (**Figures 3**, **4**). Given that alder leaf beetle (ALB-NH) scenario was parameterized by local forest expert assumptions, entomologist knowledge and observational accounts, future scientific research are necessary to determine correlations of age, host preference, and susceptibility to improve these scenario parameterizations. This difference in heuristic understanding seems to determine a large amount of the forest composition difference.

The oak charcoal fungus did not have a substantial effect on forest type, likely because oak is only a component of the mixed broadleaf forest type. It additionally had a minimum impact on the resilience or resistance on the landscape, likely because it affected only a minor component.

Harvesting

Although harvesting created more diversity by increasing tree species dissimilarity via raising mixed broad leaf forest type (as the most diverse forest type) in all scenarios (Figures 3A,C,E,G, 4B,D), it did not increase the number of resistant and resilient sites over time and rather decreased them (Tables 4, 6). Harvesting did, however, increase the mixed broadleaf forest type, the most diverse group, and other composition types (Figures 3A,C,E,G, 4B,D). The impact of harvesting and total diversity was location and forest structure specific. Peltzer et al. (2000) found a positive correlation of harvesting and diversity while others emphasize negative association of diversity and harvesting (Brown and Gurevitch, 2004; Jafari et al., 2013). Given the intermediate disturbance hypothesis, mild disturbance would increase species richness while species richness is markedly decreased by the intense and low disturbances (Mackey and Currie, 2001; Mishra et al., 2004).

We had anticipated that harvest would increase the forest resilience (measured as recovery from initial point) by increasing the total landscape diversity over time, and the forest would therefore be more resilient under harvesting scenario. However, OCF-NH is the only scenario in which the forest was resilient (**Table 5**), the forest became not-resilient under the same scenario in the presence of harvesting (i.e., OCF-H) (**Table 6**). This is likely because the overall trajectory of the landscape moving from pure *Carpinus* to a more diverse landscape type. The harvesting accelerates this transition. Perhaps over longer time frame this increase in diversity may increase the resistance and resilience.

This type of harvesting simulated has been performed for many years by FRWO to keep Hyrcanian forest as a mixed forest and promote diverse forest types. Our research supports the organization's goal at this scale. When biological disturbances and harvesting occur simultaneously (BD-H; **Figure 3E** and ALB-H; **Figure 3G**), the diversity peaked. Although biological disturbances and harvesting maintained diversity, harvest accelerated the shift in forest composition, lowering both the resistance and the resilience of the landscape over the next 100 years. The biological disturbance regime (scenario differences), however, had far more influence on the resilience numbers than the harvest differences. This suggests that while harvesting may reduce forest resilience in the short term, this difference is small in comparison to changes by other disturbances. Given that resistance scores over the next century are low under all likely scenarios, the relative difference in resilience through the addition of harvesting seems slight.

Diversity and Resistance/Resilience

The relationship between diversity and ecosystem stability has long been debated (Pimm and Pimm, 1991). This correlation was considered as positive until the early 1970s, assuming that more diverse ecosystems result in more energy and nutrient flows (Bengtsson et al., 2000). The key importance of diversity may be the capacity of a variety of species to continue ecosystem functions even if some of the present species should disappear (Folke et al., 1996). However, we found that higher diversity was more likely to display lower resistance and resilience (Figures 3F,H and Tables 3, 5; ALB-NH, BD-NH). Similarly, May (2019) argued that diverse communities were less stable than simple ones. On the contrary, other studies (Tilman and Downing, 1994; Naeem, 1998; Peterson et al., 1998; Bengtsson et al., 2000) noted that more diverse ecosystems are more resistant and resilient to disturbances. (Duveneck and Scheller, 2016) reported a positive relationship between diversity and resistance within low diversity areas, whereas we found a negative relationship between diversity, resistance and resilience within high diversity areas (Figures 3F,H and Tables 3, 5; ALB-NH, BD-NH). In many cases, tree diversity is also expected to provide resistance to natural disturbances including insect herbivores so that mixed forests are more resistant than monocultures (Folke et al., 1996; Jactel and Brockerhoff, 2007; Griess et al., 2012; Castagneyrol et al., 2014; Jactel et al., 2017). Our result contradict these trends to biological disturbances in Hyrcanian mixed forest.

STUDY LIMITATIONS

It is important to consider that our simulations looked only at dominant forest type and not total forest biomass. Given the amount of mortality experienced under the alder leaf beetle disturbances, total biomass would have declined over the next century. There are also other drivers shaping this landscape that were not considered in the study including cattle browsing of young trees, fire, and windthrow In addition, future research is necessary to determine correlations of age, host preference, and susceptibility of alder leaf beetle parameterization to improve the accuracy of the disturbance forecasts. There are also a vast number of biological disturbances and each of them can play an important role in resistance and resilience of the forest and its diversity. Our harvest management regimes were based on what has been conducted in the Hyrcanian forest. Harvesting is

currently banned in the Hyrcanian forest for the next 10 years, and new decisions may be made in the future that would change these forecasts. Some of the factors that we did not include in our management strategies (e.g., planting extinct species) represent future opportunities for research. Our result suggests that the resistance and resilience of the study area will decrease as the tree diversity will increase by increasing dissimilarity of tree species forest type (dissimilarity inside the 2,500 ha study area). From this perspective, it is expected that the forest would be less resistant and resilient at the finer spatial scales due to more tree species dissimilarity (that is, in the finer scales, alder leaf beetle hosts (Alnus Sp.) may be as single dominate forest type. Therefore, it is possible that with their widespread mortality, there will be enough space for other species to regenerate and make the forest more diverse. But, at a scale larger than our study area (i.e., for the whole range of Hyrcanian forests), forests may be less vulnerable against the leaf beetle due to lower densities of the host tree species (alder trees are found in low-land areas), meaning that the defoliator insect would not have a significant effect on the tree species composition. Hence, at larger scales, tree species composition and forest resistance and resilience might not be substantially affected by alder leaf beetles. Our findings on resistance and resilience are based on age and dominant forest type classification, two common though coarse understandings of forest composition. Accessing the resilience of forests is inherently a value judgment as to which ecosystem structures, functions or services are measured by different metrics (Millar et al., 2007). Including additional metrics such as the resilience or resistance of biomass or carbon captured were beyond the scope of this study, given the available data. Future studies of the region may allow for a more wholistic understanding of the forest's resilience with regards to the ecosystem services this forest would provide a broader scope for managers to understand these trade-offs.

CONCLUSION

Our simulations of the Hyrcanian forest reveals that management activity and disturbances, as tested, fulfill the goal of maintaining forest diversity, however, current diversity is not correlated

REFERENCES

- Bengtsson, J., Nilsson, S. G., Franc, A., and Menozzi, P. (2000). Biodiversity, disturbances, ecosystem function and management of European forests. *For. Ecol. Manag.* 132, 39–50. doi: 10.1016/s0378-1127(00)00378-9
- Brown, K. A., and Gurevitch, J. (2004). Long-term impacts of logging on forest diversity in Madagascar. Proc. Natl. Acad. Sci. U.S.A. 101, 6045–6049. doi: 10.1073/pnas.0401456101
- Capretti, P., and Battisti, A. (2007). Water stress and insect defoliation promote the colonization of *Quercus cerris* by the fungus Biscogniauxia mediterranea. *For. Pathol.* 37, 129–135. doi: 10.1111/j.1439-0329.2007.00489.x
- Castagneyrol, B., Jactel, H., Vacher, C., Brockerhoff, E. G., and Koricheva, J. (2014). Effects of plant phylogenetic diversity on herbivory depend on herbivore specialization. J. Appl. Ecol. 51, 134–141. doi: 10.1111/1365-2664.12175
- DeRose, R. J., and Long, J. N. (2014). Resistance and resilience: a conceptual framework for silviculture. For. Sci. 60, 1205–1212. doi: 10.5849/forsci.13-507

with increased resilience and resistance of species composition. Our approach provides an effective method to quantify forest resilience, resistance, and diversity across the landscape. Our simulations suggest that harvesting and biological disturbances enhance forest diversity in the region, although this diversity did not contribute to the area of resistant and resilient forest.

DATA AVAILABILITY STATEMENT

The original contributions presented in the study are included in the article/**Supplementary Material**, further inquiries can be directed to the corresponding author.

AUTHOR CONTRIBUTIONS

MV, RS, SM, ZS, and ZR conceived the idea and designed the methods. MV collected the data. MV, RS, and ZR analyzed the data. MV, RS, ZR, ZS, and MF led the writing of manuscript. All authors contributed to the article and approved the submitted version.

ACKNOWLEDGMENTS

We would like to thank Brian R. Sturtevant, Jahansuz Froughi, Yadi Resaneh, Shadi Dolati, and Ali Shokoohmand for their support in the field and their help in preparing the data. Further, we are grateful to Forests, Rangelands and Watershed Management Organization for helping us identify suitable study sites, allowing us to sample trees, and for providing us with the available information about the study area such as topographic maps and soils data.

SUPPLEMENTARY MATERIAL

The Supplementary Material for this article can be found online at: https://www.frontiersin.org/articles/10.3389/ffgc.2021. 640451/full#supplementary-material

- Drever, C. R., Peterson, G., Messier, C., Bergeron, Y., and Flannigan, M. (2006). Can forest management based on natural disturbances maintain ecological resilience? *Can. J. For. Res.* 36, 2285–2299. doi: 10.1139/x06-132
- Duveneck, M. J., and Scheller, R. M. (2016). Measuring and managing resistance and resilience under climate change in northern Great Lake forests (USA). *Landsc. Ecol.* 31, 669–686. doi: 10.1007/s10980-015-0273-6
- Elton, C. S. (1958). The Ecology of Invasions by Animals and Plants. London: Methuen, 181.
- Escherich, K. (1923). Die Forstinsekten Mitteleuropas II. Berlin: Paul Parey, 406411.
- Folke, C., Holling, C. S., and Perrings, C. (1996). Biological diversity, ecosystems, and the human scale. *Ecol. Appl.* 6, 1018–1024. doi: 10.2307/226 9584
- Gharadjedaghi, B. (1997). Phytophage arthropoden an erlen (Alnus spp.) in bachbegleitenden gehölzsäumen oberfrankens, teil 1: klopfprobenuntersuchung. Forstw. Cent. Ver. mit Tharandter Forstl. Jahrb. 116, 158–177. doi: 10.1007/bf02766892

- Goheen, D. J., and Hansen, E. M. (1993). "Effects of pathogens and bark beetles on forests," in *Beetle-Pathogen Interact. Conifer Forests*, eds T. D. Schowalter and G. M. Filip (San Diego, CA: Academic Press), 175–196.
- Griess, V. C., Acevedo, R., Härtl, F., Staupendahl, K., and Knoke, T. (2012). Does mixing tree species enhance stand resistance against natural hazards? A case study for spruce. *For. Ecol. Manag.* 267, 284–296. doi: 10.1016/j.foreco.2011.11. 035
- Grimm, V., and Calabrese, J. M. (2011). "What is resilience? A short introduction," in *Viability and Resilience of Complex Systems*, eds G. Deffuant and N. Gilbert (Berlin: Springer), 3–13. doi: 10.1007/978-3-642-20423-4_1
- Grimm, V., and Wissel, C. (1997). Babel, or the ecological stability discussions: an inventory and analysis of terminology and a guide for avoiding confusion. *Oecologia* 109, 323–334. doi: 10.1007/s004420050090
- Gunderson, L. H. (2000). Ecological resilience—in theory and application. *Annu. Rev. Ecol. Syst.* 31, 425–439. doi: 10.1146/annurev.ecolsys.31.1.425
- Gustafson, E. J., Shifley, S. R., Mladenoff, D. J., Nimerfro, K. K., and He, H. S. (2000). Spatial simulation of forest succession and timber harvesting using LANDIS. *Can. J. For. Res.* 30, 32–43. doi: 10.1139/x99-188
- Hajizadeh, G., Vand, H. J., Kavosi, M. R., and Varandi, H. B. (2016). Relationship between insect herbivory and environmental variables in forests of northern Iran. *Nusant. Biosci.* 8, 155–160.
- Hambäck, Peter AHambäck, P. A., Weingartner, E., Ericson, L., Fors, L., Cassel-Lundhagen, A., et al. (2013). Bayesian species delimitation reveals generalist and specialist parasitic wasps on Galerucella beetles (Chrysomelidae): sorting by herbivore or plant host. *BMC Evol. Biol.* 13:92. doi: 10.1186/1471-2148-13-92
- Hansen, E. M. (1999). Disease and diversity in forest ecosystems. *Australas. Plant Pathol.* 28:313.
- Hansen, E. M., Lewis, K. J., and Chastagner, G. A. (1997). Compendium of Conifer Diseases. Saint Paul, MIN: The American Phytopathological Society.
- Henriques, J., Barrento, M. J., Bonifácio, L., Gomes, A. A., Lima, A., and Sousa, E. (2014). Factors affecting the dispersion of Biscogniauxia mediterranea in Portuguese cork oak stands. *Silva Lusit.* 22, 83–97.
- Hoeglund, S., Eklund, K., and Bjoerkman, C. (1999). Outbreaks of three leaf beetles species in Salix plantations; Insektsskadegoerelse i Salixodlingar-bladbaggar. Växtskyddsnotiser 63, 20–26.
- Holling, C. S. (1973). Resilience and stability of ecological systems. *Annu. Rev. Ecol. Syst.* 4, 1–23. doi: 10.1007/978-3-030-54560-4_1
- Hunter, T. (1992). "Pest and disease problems in willow biomass plantations," in *Proc. Wood-Energy Environ.*, Oxford, 105–109.
- Inácio, M. L., Henriques, J., Guerra-Guimarães, L., Gil-Azinheira, H., Lima, A., and Sousa, E. (2011). Platypus cylindrus Fab.(Coleoptera: Platypodidae) transports Biscogniauxia mediterranea, agent of cork oak charcoal canker. *Bol. San. Veg. Plagas* 37, 181–186.
- Jactel, H., and Brockerhoff, E. G. (2007). Tree diversity reduces herbivory by forest insects. *Ecol. Lett.* 10, 835–848. doi: 10.1111/j.1461-0248.2007.01073.x
- Jactel, H., Bauhus, J., Boberg, J., Bonal, D., Castagneyrol, B., Gardiner, B., et al. (2017). Tree diversity drives forest stand resistance to natural disturbances. *Curr. For. Rep.* 3, 223–243. doi: 10.1007/s40725-017-0064-1
- Jafari, S. M., Zarre, S., and Alavipanah, S. K. (2013). Woody species diversity and forest structure from lowland to montane forest in Hyrcanian forest ecoregion. *J. Mt. Sci.* 10, 609–620. doi: 10.1007/s11629-013-2652-2
- Johnstone, J. F., Allen, C. D., Franklin, J. F., Frelich, L. E., Harvey, B. J., Higuera, P. E., et al. (2016). Changing disturbance regimes, ecological memory, and forest resilience. *Front. Ecol. Environ.* 14:369–378. doi: 10.1002/fee.1311
- Karami, J., Kavosi, M. R., Babanezhad, M., and Kiapasha, K. (2018). Integrated management of the charcoal disease by silviculture, chemical and biological methods in forest parks. *J. Sustain. For.* 37, 429–444. doi: 10.1080/10549811. 2017.1416642
- Kendall, D. A., and Wiltshire, C. W. (1998). Life-cycles and ecology of willow beetles on Salix viminalis in England. *Eur. J. For. Pathol.* 28, 281–288. doi: 10.1111/j.1439-0329.1998.tb01183.x
- Klein, R. J. T., Nicholls, R. J., and Thomalla, F. (2003). Resilience to natural hazards: how useful is this concept? *Glob. Environ. Chang. B Environ. Hazards* 5, 35–45. doi: 10.1016/j.hazards.2004.02.001
- Kovačevič, Ž (1957). Die probleme des forstschutzes in jugoslawien. Anzeiger für Schädlingskd 30, 65–69.
- Küchler, A. W., and Zonneveld, I. S. (2012). Vegetation Mapping. Berlin: Springer Science & Business Media.

- Lewis, K. J., and Lindgren, B. S. (2000). A conceptual model of biotic disturbance ecology in the central interior of BC: how forest management can turn Dr. Jekyll into Mr. Hyde. For. Chron. 76, 433–443. doi: 10.5558/ tfc76433-3
- Mackey, R. L., and Currie, D. J. (2001). The diversity-disturbance relationship: is it generally strong and peaked? *Ecology* 82, 3479–3492. doi: 10.2307/268 0166
- MacLean, D. A. (2008). "Predicting forest insect disturbance regimes for use in emulating natural disturbance," in *Emulating Natural Forest Landscape Disturbances*, eds A. H. Perera, L. J. Buse and M. G. Weber (New York: Columbia University Press), 69–82. doi: 10.7312/pere12916-009
- Martin, S., Deffuant, G., and Calabrese, J. M. (2011). "Defining resilience mathematically: from attractors to viability," in *Viability and Resilience of Complex Systems*, eds G. Deffuant and N. Gilbert (Berlin: Springer), 15–36. doi: 10.1007/978-3-642-20423-4_2
- May, R. M. (2019). *Stability and Complexity in Model Ecosystems*. Princeton: Princeton university press.
- McCann, K. S. (2000). The diversity-stability debate. *Nature* 405:228. doi: 10.1038/ 35012234
- Millar, C. I., Stephenson, N. L., and Stephens, S. L. (2007). Climate change and forests of the future: managing in the face of uncertainty. *Ecol. Appl.* 17, 2145–2151. doi: 10.1890/06-1715.1
- Mishra, B. P., Tripathi, O. P., Tripathi, R. S., and Pandey, H. N. (2004). Effects of anthropogenic disturbance on plant diversity and community structure of a sacred grove in Meghalaya, northeast India. *Biodivers. Conserv.* 13, 421–436. doi: 10.1023/b:bioc.0000006509.31571.a0
- Mitchell, R. J., Auld, M. H. D., Le Duc, M. G., and Robert, M. H. (2000). Ecosystem stability and resilience: a review of their relevance for the conservation management of lowland heaths. *Perspect. Plant Ecol. Evol. Syst.* 3, 142–160. doi: 10.1078/1433-8319-00009
- Mladenoff, D. J., and He, H. S. (1999). "Design, behavior and application of LANDIS, an object-oriented model of forest landscape disturbance and succession," in *Spatial Modeling of Forest Landscape Change Approaches and Applications*, eds D. J. Mladenoff and W. L. Baker (Cambridge: Cambridge University Press), 125–162.
- Moore, J. E., Franklin, S. B., and Grubaugh, J. W. (2011). Herbaceous plant community responses to fluctuations in hydrology: using mississippi river islands as models for plant community assembly1. J. Torrey Bot. Soc. 138, 177–192. doi: 10.3159/torrey-d-11-00011.1
- Naeem, S. (1998). Species redundancy and ecosystem reliability. *Conserv. Biol.* 12, 39–45. doi: 10.1111/j.1523-1739.1998.96379.x
- Newton, A. C., and Cantarello, E. (2015). Restoration of forest resilience: an achievable goal? *New For.* 46, 645–668. doi: 10.1007/s11056-015-9489-1
- Peltzer, D. A., Bast, M. L., Wilson, S. D., and Gerry, A. K. (2000). Plant diversity and tree responses following contrasting disturbances in boreal forest. *For. Ecol. Manag.* 127, 191–203. doi: 10.1016/s0378-1127(99)00130-9
- Peterson, G., Allen, C. R., and Holling, C. S. (1998). Ecological resilience, biodiversity, and scale. *Ecosystems* 1, 6–18. doi: 10.1007/s10021990 0002
- Pimm, S. L. (1984). The complexity and stability of ecosystems. Nature 307:321.
- Pimm, S. L., and Lawton, J. H. (1977). Number of trophic levels in ecological communities. *Nature* 268:329. doi: 10.1038/268329a0
- Pimm, S. L., and Pimm, S. L. (1991). The Balance of nature?: Ecological Issues in the Conservation of Species and Communities. Chicago, IL: University of Chicago Press.
- Ragazzi, A., Ginetti, B., and Moricca, S. (2012). First report of Biscogniauxia mediterranea on English ash in Italy. *Plant Dis.* 96:1694. doi: 10.1094/pdis-05-12-0442-pdn
- Sadeghi, S. E., Ahmadi, S. S. M., Shayesteh, N., Ali, Z. M., and Pour, M. A. (2004). Study on biology of alder brown leaf beetle, Galerucella lineola (Col., Chrysomelidae) in Golestan Province of Iran. J. Entomol. Soc. Iran 24, 99–120.
- Sage, R. B., Fell, D., Tucker, K., and Sotherton, N. W. (1999). Post hibernation dispersal of three leaf-eating beetles (Coleoptera: Chrysomelidae) colonising cultivated willows and poplars. *Agric. For. Entomol.* 1, 61–70.
- Sagheb-Talebi, K., Pourhashemi, M., and Sajedi, T. (2014). Forests of Iran: A Treasure from the Past, a Hope for the Future. Berlin: Springer.

- Sagheb-Talebi, K., Sajedi, T., and Yazdian, F. (2004). Forests of Iran. research institute of forests and rangelands. *For. Res. Div.* 339:28.
- Scheller, R. M., Domingo, J. B., Sturtevant, B. R., Williams, J. S., Rudy, A., Gustafson, E. J., et al. (2007). Design, development, and application of LANDIS-II, a spatial landscape simulation model with flexible temporal and spatial resolution. *Ecol. Modell.* 201, 409–419.
- Scheller, R. M., Gustafson, E. J., Miranda, B. R., Zollner, P. A., Mladenoff, D. J., Domingo, J. B., et al. (2015). Base Harvest v3.0 LANDIS-II Extension User Guide. Raleigh, NC: LANDIS-II Foundation.
- Shakeri, Z., Mohadjer, M. R. M., Simberloff, D., Etemad, V., Assadi, M., Donath, T. W., et al. (2012). Plant community composition and disturbance in Caspian Fagus orientalis forests: which are the main driving factors? *Phytocoenologia* 41, 247–263.
- Sturtevant, B. R., Gustafson, E. J., He, H. S., Scheller, R. M., and Miranda, B. R. (2015). LANDIS-II Biological Disturbance Agent v3. 0 Extension User Guide. Rhinelander, Wisconsin: USDA For. Serv. North. Res. Station.
- Sturtevant, B. R., Gustafson, E. J., Li, W., and He, H. S. (2004). Modeling biological disturbances in LANDIS: a module description and demonstration using spruce budworm. *Ecol. Model.* 180, 153–174.
- Thom, D., and Seidl, R. (2016). Natural disturbance impacts on ecosystem services and biodiversity in temperate and boreal forests. *Biol. Rev.* 91, 760–781.
- Tilman, D., and Downing, J. A. (1994). Biodiversity and stability in grasslands. *Nature* 367:363.
- Tilman, D., Reich, P. B., and Knops, J. M. H. (2006). Biodiversity and ecosystem stability in a decade-long grassland experiment. *Nature* 441:629.
- Tohidifar, M., Moser, M., Zehzad, B., and Ghadirian, T. (2016). *Biodiversity of the Hyrcanian Forests: A Synthesis Report*. New York, NY: UNDP.

- Trumbore, S., Brando, P., and Hartmann, H. (2015). Forest health and global change. *Science* 349, 814–818.
- Unger, L., and Stewart, A. J. (1995). Forest Insect and Disease Conditions: Nelson Forest Region, 1991. Victoria, B.C: Canadian Forest Service.
- van der Kamp, B. J. (1991). Pathogens as agents of diversity in forested landscapes. For. Chron. 67, 353–354.
- Walker, B., Holling, C. S., Carpenter, S., and Kinzig, A. (2004). Resilience, adaptability and transformability in social–ecological systems. *Ecol. Soc.* 9:5.
- Webb, C. T. (2007). What is the role of ecology in understanding ecosystem resilience? *Bioscience* 57, 470–471.
- Wood, C. S., and Van Sickle, G. A. (1994). Forest Insect and Disease Conditions, British Columbia and Yukon–1994. Victoria, B.C: Canadian Forest Service.
- Yan, H., Zhan, J., and Zhang, T. (2011). Resilience of forest ecosystems and its influencing factors. *Proceedia Environ. Sci.* 10, 2201–2206.

Conflict of Interest: The authors declare that the research was conducted in the absence of any commercial or financial relationships that could be construed as a potential conflict of interest.

Copyright © 2021 Vakili, Shakeri, Motahari, Farahani, Robbins and Scheller. This is an open-access article distributed under the terms of the Creative Commons Attribution License (CC BY). The use, distribution or reproduction in other forums is permitted, provided the original author(s) and the copyright owner(s) are credited and that the original publication in this journal is cited, in accordance with accepted academic practice. No use, distribution or reproduction is permitted which does not comply with these terms.