



Introducing a High Performance Mg-Based Multicomponent Alloy as an Alternative to Al-Alloys

Khin Sandar Tun, Amit Kumar and Manoj Gupta*

Department of Mechanical Engineering, National University of Singapore, Singapore, Singapore

In this study, the design and development of a new Mg-based multicomponent alloy ($\rho_{th} = 2.33 \text{ g/cc}$; $\rho_{ex} = 2.15 \text{ g/cc}$) has been presented which exhibits excellent mechanical properties in hot extruded condition. Mg₈₀Al₅Cu₅Mn₅Zn₅ alloy was designed and synthesized using disintegrated melt deposition technique followed by hot extrusion. The alloy was designed in such a way that the concentration of each alloying element remained ≥ 5 at % with Mg (80 at %) as base metal. Significantly high hardness (196 HV) was realized in Mg₈₀Al₅Cu₅Mn₅Zn₅ alloy. Compression results showed substantially high ultimate compressive strength (UCS) 616 MPa of this alloy with a reasonably high ductility of 16.9%. This alloy also exhibited superior combination of tensile strengths (TYS- 211 MPa, UTS- 318 MPa) and ductility (8.2%). Overall combination of hardness, tensile and compression properties showed the current new lightweight alloy system as an alternative to most of the commercially used Al-based alloys.

OPEN ACCESS

Edited by:

Hajo Dieringa, Helmholtz Centre for Materials and Coastal Research (HZG), Germany

Reviewed by:

Wenxiang Xu, Hohai University, China Subodh Kumar, Indian Institute of Science (IISc), India

> *Correspondence: Manoj Gupta mpegm@nus.edu.sg

Specialty section:

This article was submitted to Structural Materials, a section of the journal Frontiers in Materials

Received: 02 July 2019 Accepted: 20 August 2019 Published: 06 September 2019

Citation:

Tun KS, Kumar A and Gupta M (2019) Introducing a High Performance Mg-Based Multicomponent Alloy as an Alternative to Al-Alloys. Front. Mater. 6:215. doi: 10.3389/fmats.2019.00215 Keywords: multicomponent alloy, magnesium, microstructure, mechanical properties, yield asymmetry

INTRODUCTION

High-performance materials are the key drivers to boost the safety and performance of devices in multiple engineering sectors. Lightweight materials assist in enhancing the efficiency of a vehicle by reducing the vehicle weight, thus reducing the energy requirements for operations. In general, 10% reduction in weight of a vehicle can reduce 6–8% fuel requirement, which is an important aspect of reducing the existing problem of carbon footprint (Cheah, 2010). The main drawback of the existing lightweight materials is either their limited properties or high manufacturing cost. Thus, continuous efforts have been made by researchers to develop new types of lightweight alloys, which are low in cost and capable to meet properties requirements (Miller et al., 2000). Over past three decades, efforts have been made to replace steel and iron with aluminum (Al) and magnesium (Mg) based materials.

In general, the basic principles of designing an alloy involves the application of the fundamental principles of chemistry and thermodynamic parameters (enthalpy, entropy, free energy, and so on), to decide whether certain elements are suitable for alloying or not. According to the entropy of mixing or Configurational Entropy, alloys can be classified as low, medium, and high entropy alloys (Yeh, 2013; Gao et al., 2016). If the CE of an alloy is <1.0 R (8.314 J/mol.K) then it is considered as a low-entropy alloy (LEA) and most of the conventional Fe-, Al-, Cu-, Mg-base alloys belongs to this category. If an alloy is having Configurational Entropy \geq 1.0 R and \leq 1.5 R then this is considered as a medium-entropy alloy (MEA) and bulk metallic glasses (BMGs) belong to this category. If for an alloy, Configurational Entropy is \geq 1.5 R then it is considered as a high-entropy alloy (HEA). HEAs contains at least five principle elements, each having atomic percentage between 5 and 35%,

1

to maximize the configurational entropy. This results in a simple solid solution structure with excellent properties (Cantor et al., 2004; Yeh et al., 2004; Varalakshmi et al., 2010; Senkov et al., 2011; Gao et al., 2016).

Most of the conventional alloys or LEAs have one dominant principal element as the amount of other alloving elements are in small quantity. Therefore, most of the lightweight conventional alloys possess good ductility but poor strength, which is not desirable for many structural applications. For example, Mg (density 1.74 g/cc) is lightest structural material and termed as "next generation material." However, the utilization of Mg and its alloys in critical engineering applications is still limited due to its low absolute strength, ductility, and creep resistance (Friedrich, 2006; King, 2007; Alam et al., 2011; Kumar et al., 2017). Although a variety of Mg and Al-base lightweight alloys have already been developed, alloys with better structural properties are still required to fulfill the current and future material requirements. On the other side, BMGs (MEAs) and recently develop HEAs possess very high compressive strength and hardness but no significant tensile response and poor ductility for their use in wide spectrum of structural applications. Thus, it requires a new strategy to design lightweight alloys, which overcome this barrier of strength and ductility.

Therefore, in this work, we have adopted an approach of multicomponent alloy (MCA) to design Mg-based $Mg_{80}Al_5Cu_5Mn_5Zn_5$ alloy. The reason for selecting this approach was to create a more disordered structure compared to conventional Mg alloy by using a higher amount of alloying elements (Al, Cu, Mn, Zn each 5 at %). This disordered structure is targeted to increase the overall entropy of the alloy leading eventually to formation of high strength phases embedded in a comparatively ductile phase. This combination of hard and soft phases is expected to exhibit a good combination of high strength and ductility. So the main objective of this work is to develop a new light weight multicomponent alloy system with better structural properties than the commonly used lightweight Mg alloys and Al alloys.

MATERIALS AND PROCESSING

In this work, Mg₈₀Al₅Cu₅Mn₅Zn₅ alloy was synthesized by using disintegrated melt deposition (DMD) technique, which is already established and ensures good microstructural and mechanical properties of Al-based and Mg-based alloys and their composites (Gupta and Wong, 2005; Nguyen and Gupta, 2008; Paramsothy et al., 2009; Meenashisundaram et al., 2014). This solidification-based technique is followed by hot extrusion to homogenize the microstructure for relatively superior mechanical performance.

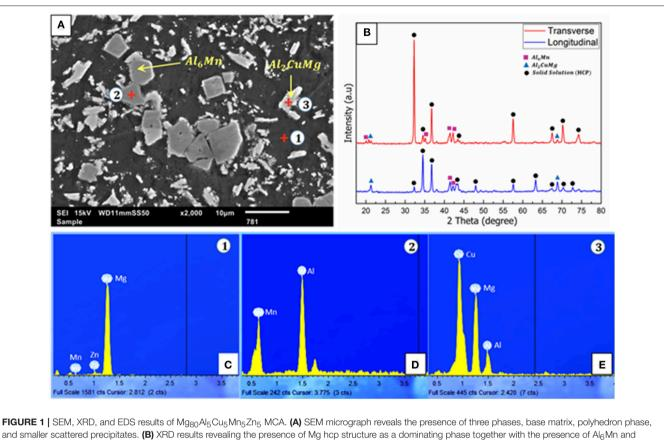
Magnesium turnings (99.9% purity) (Acros Organics, USA), Al & Zn granules (99% purity) (Sigma Aldrich, USA), and Cu (99% purity) & Mn (99.95% purity) powders ($\sim 40\,\mu$ m) (Alfa Aesar, USA) were used as starting material. Initially, all the elements in predetermined composition were superheated to 850°C in an inert argon gas atmosphere in a graphite crucible using electrical resistance furnace. The superheated melt was then stirred at 500 rpm for 10 min using a stainless steel impeller with twin blade (pitch 45°). The molten melt was poured through a nozzle of 10 mm diameter at the bottom of the crucible to the mold below the crucible. Two jets of argon gas, oriented normal to the melt stream were used to disintegrate the molten metal before it enters the mold to assist in realizing refined cast microstructure. The disintegrated melt was then deposited in the cylindrical mold of 40 mm diameter. This ingot was later machined to 36 mm diameter and 45 mm length for the secondary processing. Secondary processing involved the homogenization of ingot at 400° C for 1 h in a constant temperature furnace followed by hot extrusion at 350° C temperature using 150-ton hydraulic extrusion press. The extrusion ratio of 20.25:1 was set to obtain rods of diameter 8 mm.

CHARACTERIZATION

The microstructure of alloy was characterized using, scanning electron microscopes (JEOL JSM-6010 and Hitachi FESEM-\$4300) equipped with energy dispersive spectrometric analysis (EDS). X-Ray diffraction analysis was conducted using an automated Shimadzu LAB-XRD- 6000 (Cu Ka: $\lambda = 1.54056$ A°) spectrometer with a scan speed of 2°/min. The density of extruded samples was measured using Archimedes principle. Microhardness of samples was measured using a Shimadzu HMV automatic digital microhardness tester (Kyoto, Japan) with a Vickers indenter (pyramidal shaped diamond indenter with a phase angle of 136°). An indenting load of 25 gf was used for a dwell time of 15 s. The test was performed as per ASTM E384-11e1. At least three samples were tested with minimum 10 repeatable values. The tensile properties were measured at ambient temperature in accordance with ASTM E8/E8M-15a. A fully automated servo-hydraulic mechanical testing machine, MTS-810 was used to test tensile specimens of diameter 5 mm and gauge length 25 mm using a strain rate of 1.693 \times 10⁻⁴ s^{-1} . Clip type, Instron 2630-100 series extensometer was used to measure the tensile fracture strain. The compression properties were also measured using the same equipment at an ambient temperature in accordance with ASTM E9-09 using a strain rate of 8.334×10^{-5} s⁻¹. The specimens of 8 mm diameter, with length to diameter ratio of one were used. At least five different samples were tested to ensure repeatability of results. Fractured surfaces of all samples (under tensile and compressive load) were analyzed using Hitachi S-4300 FESEM.

RESULTS AND DISCUSSION

Figure 1 shows the results for microstructural characterization of extruded $Mg_{80}Al_5Cu_5Mn_5Zn_5$ alloy using SEM, XRD, and EDS analysis techniques. It is clear from the SEM micrograph (**Figure 1A**) that the alloy demonstrates a multiphase structure. Three different types of phase morphology were observed, the base matrix (dark gray), polyhedron shape phases (light gray) and scattered, and irregular shape phases. From the XRD results (**Figure 1B**), the matching peaks are identified as that of Mg (dominating hcp base structure) and the secondary phases of Al_6Mn phase and Al_2CuMg phase. EDS analysis (**Figures 1C–E**)



and smaller scattered precipitates. (B) XRD results revealing the presence of Mg hcp structure as a dominating phase together with the presence of Al₆Mn and Al₂CuMg phase. (C–E) EDS spectrums taken on three different phase location (1, 2, and 3) in SEM micrograph (A), further verified the presence of Mg-base solid solution matrix with Al₆Mn and Al₂CuMg as embedded phases.

TABLE 1 | Mechanical properties of $Mg_{80}Al_5Cu_5Mn_5Zn_5$ alloy and other Mg-base and Al-base alloys.

Type of alloy	Composition	Compression			Tensile			Density (g/cc)	Microhardness (HV)
		CYS (MPa)	UCS (MPa)	ε (%)	TYS (MPa)	UTS (MPa)	ε (%)		
This work	Mg ₈₀ Al ₅ Cu ₅ Mn ₅ Zn ₅	192 ± 0	616 ± 9	16.9 ± 0.8	211 ± 3	318 ± 5	8.2 ± 0.8	2.15	196 ± 41
Mg and alloys	Pure Mg	87 ± 4	240 ± 9	19.2 ± 0.7	125 ± 9	169 ± 11	6.2 ± 0.7	1.74	48 ± 1
	AZ31	93 ± 9	486 ± 4	19.7 ± 7.2	172 ± 15	263 ± 12	10.4 ± 3.9	1.77	64 ± 4
	ZK60	93 ± 8	498 ± 16	23.2 ± 4.6	182 ± 4	271 ± 1	6.7 ± 1	1.83	117 ± 6
Al alloys	Al6061 (Extruded)	NR	NR	NR	131	205	16.5	2.70	57.4 ± 1.1
	Al 2024-(O)	NR	NR	NR	130	240	12	2.78	50
	AI 7075-(O)	110	NR	NR	103	228	10	2.81	65

conducted on the phases (see 1, 2, and 3 marked locations in SEM micrograph, **Figure 1A**) revealed the presence of Mg, Zn, and Mn in base matrix (location 1), Al and Mn at polyhedral phase (location 2) and Al, Cu, and Mg at scattered phase (location 3), confirming further the results of XRD.

Table 1 summarizes the results of the mechanical characterization studies of $Mg_{80}Al_5Cu_5Mn_5Zn_5$ alloy under compression and tensile loading, hardness, and density measurement. The hardness results of $Mg_{80}Al_5Cu_5Mn_5Zn_5$ MCA show significantly high hardness value of the alloy when

compared to Mg based (Paramsothy et al., 2012) and Al based alloys (Committee, 1990; Knowles et al., 2014; **Table 1**). It is understandable that both solid solution phase and intermetallic phases contributed to high hardness. These results also suggest that these materials are likely to exhibit superior tribological response (sliding wear) as per Archard's law. Further work is continuing in this area.

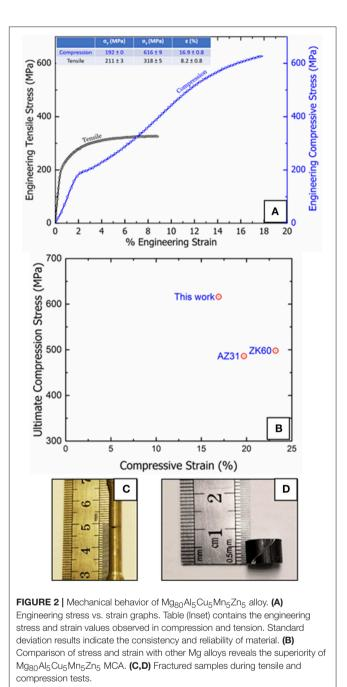
Based on the density of current Mg MCA (2.15 g/cc), comparison of tensile properties was made with Al alloys with density, 2.7–2.8 g/cc. As there was no heat treatment performed

on this alloy, all the alloys chosen for the comparison point of view are taken in extruded conditions, without any heat treatment. Mg MCA developed in this study exhibited high tensile yield strength (211 MPa) and ultimate tensile strength (318 MPa) with a fracture strain of 8.2%. The tensile strengths of this Mg MCA are superior to Al-base alloys (see **Table 1**) reported in literature while maintaining the reasonable fracture strain value.

When compared to as-extruded Mg and Mg based alloys which were processed using the same fabrication technique (Sankaranarayanan et al., 2011; Paramsothy et al., 2012), the current Mg based MCA showed higher yield and ultimate tensile strengths with comparable failure strain considering the standard deviation. The compression results of $Mg_{80}Al_5Cu_5Mn_5Zn_5$ alloy showed substantially high ultimate compressive strength (UCS) 616 MPa, which is 61, 21 and 19% higher than the strength of pure Mg, AZ31, and ZK60 with a marginally lower ductility.

Figure 2 shows the mechanical behavior of Mg80Al5Cu5Mn5Zn5 alloy. Engineering stress and strain response in compression and tension are shown in Figure 2A. Compression response of alloy shows evidence of significant strain hardening prior to fracture. Here, yield strength was calculated using 0.2% offset strain criterion in both compression and tensile testing. To further compare the compression response of Mg₈₀Al₅Cu₅Mn₅Zn₅ alloy over previously reported Mg alloys, ultimate compression strength and strain data are plotted in Figure 2B. The present MCA stands far above the reported Mg-based alloys in terms of strength while maintaining appreciable ductility (~17%). Figures 2C,D shows the fractured sample during the tensile and compression testing, respectively. Tensile sample fractured in a near cup and cone mode revealing a relatively ductile character, while the compression failure occurred at 45° to compression axis resembling a ductile shear failure. To understand the failure mechanisms in tension and compression, fractography using SEM was performed on fractured surfaces. Figure 3 shows the SEM fractography for samples failed under compressive and tensile loadings. The shear bands observed in compression fractograph clearly indicate the ductile failure under compression stress (Figure 3A). Tensile fractography also shows the dimple shaped features similar to common ductile fracture, except the presence of cleavage fracture at few locations. Cracking of hard icosahedral Al₆Mn phase was also observed (Figure 3B).

The large improvement in the mechanical properties of $Mg_{80}Al_5Cu_5Mn_5Zn_5$ MCA arises from the plastic deformation and strain hardening processes. By observing the SEM micrograph (**Figure 1A**) it is clear that the alloy contains a base hcp crystalline structure (Mg-rich solid solution) and two other dispersed hard phases Al_6Mn and Al_2CuMg . During compression, when load is applied on material good amount of plasticity was observed due to continuous solid solution base matrix. On the other hand, in tension, when material is subjected to stress, comparatively less amount of plastic deformation was observed due to less number of possible slip systems available in hcp structure. Due to the presence of secondary phases, high yield and ultimate tensile strength was achieved effectively but material failed at a fracture strain of ~8.2%.



If overall properties, hardness, tensile, and compression are compared with other alloys, this alloy possesses a much better overall combination of structural properties. One important aspect of the weight critical industries such as automotive industry is that the material should exhibit almost symmetric tensile/compressive behavior (\sim 1). It is well-known that Mg and conventional wrought Mg alloys exhibit strong basal texture through secondary processing such as extrusion and rolling which leads to severe yield asymmetry (Kim et al., 2005; del Valle and Ruano, 2009; Yin et al., 2009; Gupta and Ling, 2011). The compression to tension yield asymmetry

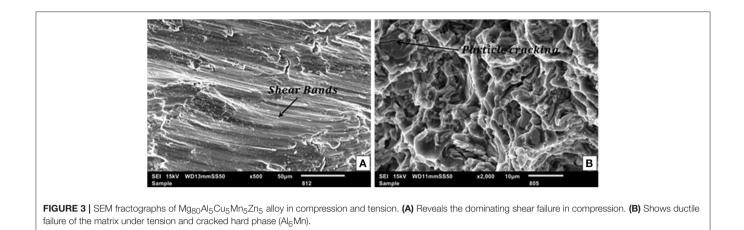


TABLE 2 | List of wrought Mg and alloys with their respective compression to tension asymmetry (C/T) ratio.

Materials	Compressive yield strength	Tensile yield strength	C/T ratio
Mg ₈₀ Al ₅ Cu ₅ Mn ₅ Zn ₅	192	211	0.9
Pure Mg	87	125	0.69
AZ31	93	172	0.54
ZK60	93	182	0.51
AZ31B	95	200	0.475
AZ61A	130	230	0.56
AZ80A	140	250	0.56
ZK21A	135	195	0.69
ZK60A	185	250	0.74

ratio (C/T ratio) of current MCA, pure Mg, and various wrought Mg alloys are listed in **Table 2** (Gupta and Ling, 2011; Sankaranarayanan et al., 2011; Paramsothy et al., 2012). The C/T ratio in Mg MCA was measured to be 0.9 (\sim 1) (**Table 2** and **Figure 2A**) exhibiting nearly symmetric yield strength under tension and compression as compared to Mg and wrought Mg alloys with C/T ratio between 0.5 and 0.7 showing asymmetric yield strengths. A minimal yield asymmetry is often looked for material selection in transportation sector.

The XRD pattern of Mg MCA taken along transverse and longitudinal to the extrusion direction is shown in **Figure 1B**. It can be seen from the XRD pattern under longitudinal condition that there was relatively strong basal texture showing highest intensity of the peak related to basal plane. Under this condition, compressive stress parallel to the basal plane favors {1 0 1 2} twinning and this induces yielding at low stress level under compression. However, as seen in **Figure 2A**, yielding was not initiated at a lower stress showing the difficulty of plastic deformation induced by twinning in the current alloy system. Twinning for initial yielding was inhibited by the presence of different types of second phases. This phenomenon led to the realization of yield asymmetry ratio of 0.9 which is closer to 1, in Mg MCA showing the similar strength level under both tension and compression. In a related study (Hidalgo-Manrique et al., 2017), it was reported that the creation of precipitates through heat treatment prevent twin initiation and thereby reduce the yielding asymmetry by increasing the compressive yield strength. In the current study, the compressive yield strength was increased through the presence of second phases due to the addition of multiple alloying elements in Mg matrix without the additional step of heat treatment.

CONCLUSIONS

In this work, the effects of multicomponent alloying (Al, Cu, Mn, Zn, each 5 at %) on microstructural and mechanical properties of Mg were investigated. Following conclusions can be drawn:

Microstructural characterization concluded that Al_6Mn and Al_2CuMg dispersed hard phases are embedded in the soft Mg base hcp solid solution phase to give rise to superior combination of strength and ductility.

Significantly high hardness (196 HV) was realized in $Mg_{80}Al_5Cu_5Mn_5Zn_5$ alloy that is two to four times higher when compared to commercially used alloys.

Compression characterization results concluded that the $Mg_{80}Al_5Cu_5Mn_5Zn_5$ alloy shows superior combination of compressive strength (616 MPa) and ductility (16.9%) when compared to conventional Mg alloys.

Tensile characterization results showed that $Mg_{80}Al_5Cu_5Mn_5Zn_5$ alloy exhibits higher ultimate tensile strength (318 MPa) with a reasonable ductility (8.2%) when compared to conventional Mg and Al base alloys in as-extruded condition.

The current alloy system showed a symmetric tensile/compression yielding behavior which is an important aspect of the weight critical industrial application. This yield symmetry was achieved in the current as-extruded alloy without performing additional heat treatment.

DATA AVAILABILITY

All datasets generated for this study are included in the manuscript/supplementary files.

AUTHOR CONTRIBUTIONS

AK and MG designed the experiments. AK conducted the all necessary experiments under MG guidance. KT and AK wrote the manuscript. All authors commented on the manuscript.

REFERENCES

- Alam, M. E., Han, S., Nguyen, Q. B., Salem Hamouda, A. M., and Gupta, M. (2011). Development of new magnesium based alloys and their nanocomposites. J. Alloys Compd. 509, 8522–8529. doi: 10.1016/j.jallcom.2011.06.020
- Cantor, B., Chang, I. T. H., Knight, P., and Vincent, A. J. B. (2004). Microstructural development in equiatomic multicomponent alloys. *Mater. Sci. Eng. A* 375– -377, 213–218. doi: 10.1016/j.msea.2003.10.257
- Cheah, L.W. (2010). Cars on a Diet: The Material and Energy Impacts of Passenger Vehicle Weight Reduction in the US. Massachusetts Institute of Technology (MIT).
- Committee, A. I. H. (1990). Properties and Selection: Nonferrous Alloys and Special-Purpose Materials. Ohio: ASM International.
- del Valle, J. A., and Ruano, O. A. (2009). Effect of annealing treatments on the anisotropy of a magnesium alloy sheet processed by severe rolling. *Mater. Lett.* 63, 1551–1554. doi: 10.1016/j.matlet.2009.04.014
- Friedrich, H. E, and Mordike, B.L. (2006). Magnesium Technology: Metallurgy, Design Data, Applications. Heidelberg: Springer, Berlin.
- Gao, M. C., Yeh, J. W., Liaw, P. K., and Zhang, Y. (2016). High-Entropy Alloys: Fundamentals and Applications. Cham: Springer International Publishing. doi: 10.1007/978-3-319-27013-5
- Gupta, M., and Ling, S. N. M. (2011). Magnesium, Magnesium Alloys, and Magnesium Composites. Hoboken, NJ: Wiley. doi: 10.1002/9780470905098
- Gupta, M., and Wong, W. (2005). Enhancing overall mechanical performance of metallic materials using two-directional microwave assisted rapid sintering. Scr. Mater. 52, 479–483. doi: 10.1016/j.scriptamat.2004.11.006
- Hidalgo-Manrique, P., Robson, J. D., and Pérez-Prado, M. T. (2017). Precipitation strengthening and reversed yield stress asymmetry in Mg alloys containing rare-earth elements: a quantitative study. *Acta Mater.* 124, 456–467. doi: 10.1016/j.actamat.2016.11.019
- Kim, S.-H., You, B.-S., Dong Yim, C., and Seo, Y.-M. (2005). Texture and microstructure changes in asymmetrically hot rolled AZ31 magnesium alloy sheets. *Mater. Lett.* 59, 3876–3880. doi: 10.1016/j.matlet.2005.07.024
- King, J. F. (2007). Magnesium: commodity or exotic? *Mater. Sci. Technol.* 23, 1–14. doi: 10.1179/174328407X154374
- Knowles, A. J., Jiang, X., Galano, M., and Audebert, F. (2014). Microstructure and mechanical properties of 6061 Al alloy based composites with SiC nanoparticles. J. Alloys Compd. 615, S401–S405. doi: 10.1016/j.jallcom.2014.01.134
- Kumar, A., Meenashisundaram, G. K., Manakari, V., Parande, G., and Gupta, M. (2017). Lanthanum effect on improving CTE, damping, hardness and tensile response of Mg-3Al alloy. J. Alloys Compd. 695, 3612–3620. doi: 10.1016/j.jallcom.2016.11.400
- Meenashisundaram, G. K., Seetharaman, S., and Gupta, M. (2014). Enhancing overall tensile and compressive response of pure Mg using nano-TiB₂ particulates. *Mater. Charact.* 94, 178–188. doi: 10.1016/j.matchar.2014.05.021

FUNDING

The authors would like to acknowledge Ministry of Education Academic Research Funding (WBS# R-265-000-586-114) Singapore for the financial support in carrying out this research work.

- Miller, W. S., Zhuang, L., Bottema, J., Wittebrood, A. J., De Smet, P., Haszler, A., et al. (2000). Recent development in aluminium alloys for the automotive industry. *Mater. Sci. Eng. A* 280, 37–49. doi: 10.1016/S0921-5093(99) 00653-X
- Nguyen, Q. B., and Gupta, M. (2008). Enhancing compressive response of AZ31B magnesium alloy using alumina nanoparticulates. *Compos. Sci. Technol.* 68, 2185–2192. doi: 10.1016/j.compscitech.2008.04.020
- Paramsothy, M., Chan, J., Kwok, R., and Gupta, M. (2012). Al2O3 nanoparticle addition to commercial magnesium alloys: multiple beneficial effects. *Nanomaterials* 2, 147–162. doi: 10.3390/nano2020147
- Paramsothy, M., Hassan, S. F., Srikanth, N., and Gupta, M. (2009). Enhancing tensile/compressive response of magnesium alloy AZ31 by integrating with Al₂O₃ nanoparticles. *Mater. Sci. Eng. A* 527, 162–168. doi: 10.1016/j.msea.2009.07.054
- Sankaranarayanan, S., Jayalakshmi, S., and Gupta, M. (2011). Effect of ball milling the hybrid reinforcements on the microstructure and mechanical properties of Mg–(Ti + n-Al₂O₃) composites. J. Alloys Compd. 509, 7229–7237. doi: 10.1016/j.jallcom.2011.04.083
- Senkov, O., Wilks, G., Scott, J., and Miracle, D. (2011). Mechanical properties of Nb 25 Mo 25 Ta 25 W 25 and V 20 Nb 20 Mo 20 Ta 20 W 20 refractory high entropy alloys. *Intermetallics* 19, 698–706. doi: 10.1016/j.intermet.2011. 01.004
- Varalakshmi, S., Kamaraj, M., and Murty, B. S. (2010). Processing and properties of nanocrystalline CuNiCoZnAlTi high entropy alloys by mechanical alloying. *Mater. Sci. Eng. A.* 527, 1027–1030. doi: 10.1016/j.msea.2009. 09.019
- Yeh, J.-W. (2013). Alloy design strategies and future trends in high-entropy alloys. JOM 65, 1759–1771. doi: 10.1007/s11837-013-0761-6
- Yeh, J.-W., Chen, S.-K., Lin, S.-J., Gan, J.-Y., Chin, T.-S., Shun, T.-T., et al. (2004). Nanostructured high-entropy alloys with multiple principal elements: novel alloy design concepts and outcomes. *Adv. Eng. Mater.* 6, 299–303. doi: 10.1002/adem.200300567
- Yin, D. L., Wang, J. T., Liu, J. Q., and Zhao, X. (2009). On tension-compression yield asymmetry in an extruded Mg-3Al-1Zn alloy. J. Alloys Compd. 478, 789-795. doi: 10.1016/j.jallcom.2008.12.033

Conflict of Interest Statement: The authors declare that the research was conducted in the absence of any commercial or financial relationships that could be construed as a potential conflict of interest.

Copyright © 2019 Tun, Kumar and Gupta. This is an open-access article distributed under the terms of the Creative Commons Attribution License (CC BY). The use, distribution or reproduction in other forums is permitted, provided the original author(s) and the copyright owner(s) are credited and that the original publication in this journal is cited, in accordance with accepted academic practice. No use, distribution or reproduction is permitted which does not comply with these terms.

6