



## FlywheelTools: Data Curation and Manipulation on the Flywheel Platform

Tinashe M. Tapera<sup>1,2</sup>, Matthew Cieslak<sup>1,2</sup>, Max Bertolero<sup>1,2</sup>, Azeez Adebimpe<sup>1,2</sup>, Geoffrey K. Aguirre<sup>3</sup>, Ellyn R. Butler<sup>1,2</sup>, Philip A. Cook<sup>4</sup>, Diego Davila<sup>1,2</sup>, Mark A. Elliott<sup>4</sup>, Sophia Linguiti<sup>1,2</sup>, Kristin Murtha<sup>1,2</sup>, William Tackett<sup>3</sup>, John A. Detre<sup>3</sup> and Theodore D. Satterthwaite<sup>1,2\*</sup>

<sup>1</sup> Penn Lifespan Informatics & Neuroimaging Center, University of Pennsylvania, Philadelphia, PA, United States, <sup>2</sup> Department of Psychiatry, University of Pennsylvania, Philadelphia, PA, United States, <sup>3</sup> Department of Neurology, Perelman School of Medicine, University of Pennsylvania, Philadelphia, PA, United States, <sup>4</sup> Department of Radiology, University of Pennsylvania, Philadelphia, PA, United States

The recent and growing focus on reproducibility in neuroimaging studies has led many major academic centers to use cloud-based imaging databases for storing, analyzing, and sharing complex imaging data. Flywheel is one such database platform that offers easily accessible, large-scale data management, along with a framework for reproducible analyses through containerized pipelines. The Brain Imaging Data Structure (BIDS) is the *de facto* standard for neuroimaging data, but curating neuroimaging data into BIDS can be a challenging and time-consuming task. In particular, standard solutions for BIDS curation are limited on Flywheel. To address these challenges, we developed "FlywheelTools," a software toolbox for reproducible data curation and manipulation on Flywheel. FlywheelTools includes two elements: *fw-heudiconv*, for heuristic-driven curation of data into BIDS, and *flaudit*, which audits and inventories projects on Flywheel. Together, these tools accelerate reproducible neuroscience research on the widely used Flywheel platform.

#### Keywords: neuroimaging, neuroinformatics, BIDS, curation, Flywheel

## INTRODUCTION

Many fields in science are grappling with failures of scientific reproducibility (Botvinik-Nezer et al., 2020). Given the high dimensionality of the data, the need for complex image processing, and a plethora of analytic techniques, this crisis is particularly acute for neuroimaging research. As such, major academic centers and large consortia have increasingly adopted platforms that leverage database technologies that have become standard in other fields. In addition to providing functionality for searching and categorizing complex source data, imaging databases enhance reproducible research by providing a clear audit trail of image processing applied to the data and its results, including both derived images and other data. Widely used imaging databases include Collaborative Informatics Neuroimaging Suite (COINS) (Landis et al., 2016), eXtensible Neuroimaging Archive Toolkit (XNAT) (Herrick et al., 2016), Longitudinal Online Research and Imaging System (LORIS) (Vaccarino et al., 2018), and others (Helmer et al., 2011; Sherif et al., 2014; Book et al., 2016; Poldrack and Gorgolewski, 2017; Rogovin et al., 2020). More recently, the

OPEN ACCESS

#### Edited by:

Xi-Nian Zuo, Beijing Normal University, China

#### Reviewed by:

Yaroslav O. Halchenko, Dartmouth College, United States Xindi Wang, Montreal University, Canada

#### \*Correspondence:

Theodore D. Satterthwaite sattertt@pennmedicine.upenn.edu

Received: 09 March 2021 Accepted: 18 May 2021 Published: 22 June 2021

#### Citation:

Tapera TM, Cieslak M, Bertolero M, Adebimpe A, Aguirre GK, Butler ER, Cook PA, Davila D, Elliott MA, Linguiti S, Murtha K, Tackett W, Detre JA and Satterthwaite TD (2021) FlywheelTools: Data Curation and Manipulation on the Flywheel Platform. Front. Neuroinform. 15:678403. doi: 10.3389/fninf.2021.678403

1

commercial platform Flywheel has become widely used due to its modern technology, ease of use, and scalability.

Many neuroimaging databases now leverage the Brain Imaging Data Structure (BIDS) (Gorgolewski et al., 2016). BIDS is an open-source standard for neuroimaging data organization that specifies how files should be named, how directories should be organized, and how metadata should be structured. As such, BIDS provides users with a welldocumented structure to understand both imaging data and metadata. Importantly, as BIDS provides transparent format for recording imaging parameters and key aspects of the experimental design, it enhances both data accessibility and data sharing. BIDS has rapidly evolved to become the standard in the neuroimaging community for data organization. Importantly, BIDS is supported by a large community that contributes to its development and adoption. Further, proposals for BIDS schema pass through a rigorous testing process before being adopted.

Notably, BIDS allows users to leverage BIDS-apps – image processing pipelines (e.g., fMRIPrep, C-PAC, and QSIprep) that read the metadata defined by BIDS (Craddock et al., 2013; Esteban et al., 2019; Cieslak et al., 2020). As BIDS-apps can autoconfigure to ensure that analytic parameters are appropriate for the input data provided, they dramatically reduce barriers to implementing best practices in image processing. Importantly, containerized BIDS-apps encompass all software dependencies, further enhancing reproducibility.

On a filesystem, conversion of raw DICOM images to NIfTIs that conform to BIDS can be accomplished with a variety of tools including *HeuDiConv*, *dcm2bids*, and others (Halchenko et al., 2018). However, this crucial step, a process typically called "BIDS curation," is incompletely implemented on Flywheel. While Flywheel provides automated BIDS curation, flexibility is limited. As BIDS curation is one of the very first steps performed on the data, flexibility in curation is essential. Here, we introduce FlywheelTools: software that provides flexible and reproducible methods for BIDS curation on the Flywheel platform. Documentation and code can be found online at: https: //fw-heudiconv.readthedocs.io/en/latest/.

## MATERIALS AND METHODS

The FlywheelTools toolkit allows users to follow a reproducible workflow for BIDS curation and auditing of their data. This workflow typically includes inspection of sequences collected during a study, design of a curation schema, implementation of that curation schema, and auditing the curated data.

# Programming Languages and Technologies

FlywheelTools is built primarily in Python 3.6 (Van Rossum and Drake, 2009) to leverage Flywheel's highly accessible Software Development Kit (SDK). Additionally, R 3.4.1 (R Core Team, 2019) is used for HTML report generation. For reproducibility and workflow management, the modules of FlywheelTools are packaged as Docker container images (Merkel, 2014). It should

be noted that FlywheelTools relies on users adopting BIDS as their data standard.

## **Flywheel**

Flywheel is a data management and analysis platform that is tailored for neuroimaging research. The platform focuses heavily on collaborative and reproducible science. User-facing components of the platform itself are the web User Interface (UI), the Command Line Interface (CLI), the Flywheel SDK, and the Application Programming Interface (API).

## Flywheel Web UI

The web UI is accessible through any modern web browser. Through this point-and-click interface, users are able to upload, view, download, and analyze data with ease. However, accomplishing tasks with many repetitive steps or over a large number of participants/sessions can be tiresome and errorprone. In addition to interactions via web GUI, many users also make use of the API and SDK to manipulate and analyze data programmatically.

## **Flywheel API and SDK**

Flywheel's database uses MongoDB for data storage and access, meaning that all Flywheel data are represented by hierarchical relationships between document objects. This allows users to create and store complex structures with ease, and query data rapidly (Banker, 2011). To access these data, Flywheel uses a RESTful API (REpresentational State Transfer) (Biehl, 2016), making each document or data object accessible through a specific URL that a web browser or SDK can access by requesting the data and waiting for a response from the server. The Flywheel Python SDK<sup>1</sup> provides a powerful interface for inspecting and manipulating data through this API. By standardizing this underlying data model into Pythonic objects, the Flywheel SDK is effectively an object relationship mapper, similar to the popular SQLAlchemy software.

## Flywheel Data Model

Objects in Flywheel's data model follow a specific hierarchical structure - at the top level is a Flywheel instance, a process that serves the API to an organization (e.g., a neuroimaging center). Within the Flywheel instance, there are multiple groups, which are typically labs or research units that collaborate on one or more projects. Each project object can have one or many subjects (i.e., participants), and each subject can have one or many sessions (i.e., scanning visits). Within a session, there may be one or many acquisition objects which represent the scanning sequences collected during a particular scan or examination (e.g., sMRI, rs-fMRI, and dMRI). Finally, the data files associated with the sequence (e.g., NIfTIs or DICOMs) are attached to each acquisition. Note that a file can additionally be attached to any object type, and each object can have metadata associated with it. Hence, a "subject" object may have metadata associated with that participant (such as demographic information) and may also

<sup>&</sup>lt;sup>1</sup>Flywheel also provides a MATLAB SDK, however, we use the term SDK in this work to refer to the Python SDK, which we use exclusively in FlywheelTools.

have a text file attached to it (such as clinical data). A notable exception to this hierarchical structure is the analysis object, which behaves in much the same way as others but can be a child object of any other object, allowing researchers to create analyses of entire projects, for example, each with their own associated metadata and files.

Abstracting this data model in Python results in simple hierarchical objects, each with methods for handling metadata and files, and methods for accomplishing object-specific tasks like traversing the hierarchical structure or running analyses. The modules of FlywheelTools make use of this data model to accomplish a wide range of tasks.

### **Flywheel Gears**

Flywheel encourages the use of pre-packaged computational workflows, called "gears." Gears are run by virtual machines using Docker; as such, they are version-controlled and can be executed on any platform supporting Docker. Gears can accomplish tasks such as data manipulation, pre-processing, and analysis. In addition to the existing gears available on the platform, users are able to package their own software in a gear and use it for running analysis workflows on their Flywheel data via the web UI or SDK. The complexity and frequency of the task help to guide if a task should be accomplished using the web UI, programmatically using the SDK, or by wrapping a workflow into a gear. Gear developers are able to construct configurable options and necessary inputs for their gear in a standardized manifest file, written as a JSON. These configurations appear as clickable options in the GUI, can be set programmatically using the SDK, or specified using the CLI. Once a gear is launched, the gear queries Flywheel for the specified input data (such as images or file attachments) and runs the pipeline. Once a workflow has completed running, Flywheel collects any files remaining in the pre-defined output directory of the container and attaches them to a resulting analysis object. The output of a gear (such as an HTML report or tabulated data) can be viewed on the Flywheel UI, downloaded to disk for further sharing or analysis, or used as input to a subsequent gear.

## RESULTS

FlywheelTools is implemented using the Flywheel SDK to enable easy inspection, curation, validation, and audit of Flywheel data through a handful of user-friendly gears and command-line interfaces. The first module of the package is *fw-heudiconv*, a toolbox for reproducible curation of neuroimaging data into BIDS on Flywheel. The second module, *flaudit*, is a tool for auditing a Flywheel project, giving users an overview of the key elements of their dataset.

## **FW-HEUDICONV**

The first tool, fw-heudiconv<sup>2</sup>, is a multi-purpose commandline interface and Flywheel gear designed for BIDS curation on Flywheel (**Figure 1**). It is designed to be intuitive, flexible, and reproducible. Users of the Flywheel gear have used it to successfully run 27,251 jobs at the time of this writing.

#### Architecture and Design

To curate data into BIDS format, *fw-heudiconv* first considers DICOM data to be the "ground truth" and builds its curation approach using data in the DICOM headers. DICOMs are added to the Flywheel database, either through manual upload or automatically from a linked scanner. The DICOMs are then automatically converted into NIfTI files by Flywheel's automated gears. The result is an acquisition object with both DICOMs and one or more NIfTIs. Ultimately, *fw-heudiconv* only has permission to manipulate metadata associated with a NIfTI file. By not manipulating DICOMs or their associated metadata, BIDS curation can safely be reproduced from ground truth data.

*fw-heudiconv* can be downloaded as a command-line tool from the Python Package Index using pip or can be run from the Flywheel GUI as a gear. Running fw-heudiconv as a gear has the added advantage of containerization, allowing gear configuration and all changes to the data to be tracked. There are a number of commands available in *fw-heudiconv*, and each of them starts by querying data from Flywheel. Users can filter their queries to operate on an entire Flywheel project, a subset of subjects, or a subset of sessions. Notably, with the – dry-run option, each command has the ability to test and evaluate its effects without actually manipulating metadata in the Flywheel database or writing data to disk. Below, we consider each of the five available commands.

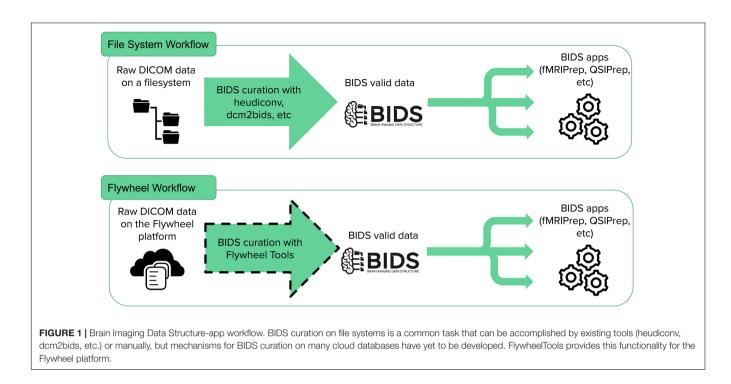
#### fw-heudiconv-tabulate

The tabulate tool is used to parse and extract DICOM header information in a project (or within a filtered subset of that project) and compile these data into a table for the user to examine. By collecting DICOM header information into a tabular format, the tabulate tool gives users a comprehensive overview of the different scanning sequences that have been collected in the query, including the sequence parameters. Additionally, users have the option to limit the tabulation to a unique combination of common DICOM header fields, which significantly decreases the complexity of the table. When used at the command line, the table produced by this command is written to a local disk. When used as a gear on Flywheel, once the workflow has completed running, Flywheel collects any files remaining in the pre-defined output directory of the container and attaches them to the resulting analysis object.

#### fw-heudiconv-curate

The curate tool is used to curate a dataset on Flywheel into BIDS format. Much like *HeuDiConv*, curation is accomplished through the use of a heuristic: a Python file that programmatically defines the templates for a range of BIDS-valid filenames, and defines the Boolean logic that would assign a given scanning sequence to each template. This logic is usually based on the sequence information users find in the tabulation of sequences, but all fields available in the DICOM header can be used to determine which template a particular file can be assigned to. Additionally, the curate tool can be used to manipulate BIDS metadata that may need to be added to

<sup>&</sup>lt;sup>2</sup>https://github.com/PennLINC/fw-heudiconv



the dataset. The process of curation only manipulates the BIDS metadata of NIfTI files, and hence can be repeated or updated at any time at the user's discretion. In addition to hardcoding metadata, users can also use the heuristic to create and upload additional BIDS files (e.g., a README, participants TSV, or events TSV). If the required dataset description does not already exist in the project, it is autopopulated by fw-heudiconv with the minimum required fields. The curate tool ensures that these files are tracked as BIDS files by hardcoding their relative BIDS paths into the file's Flywheel metadata.

#### fw-heudiconv-export

The export tool is used to export a BIDS dataset on Flywheel to disk. It can also be used by other gears or scripts to easily extract their BIDS data into the workspace of an analysis pipeline. Importantly, the export tool downloads all additional files created by the curate tool by ensuring they have been created with BIDS-valid paths in their metadata.

#### fw-heudiconv-validate

The validate tool is a wrapper around the popular BIDS Validator package and is used to check if the applied curation results in a BIDS-valid dataset (Gorgolewski et al., 2020). After exporting a dataset with *fw-heudiconv-export*, the validate tool runs the BIDS Validator on the dataset and returns the verbose output of the errors and warnings given by the BIDS Validator. Additionally, the results of the validator can be tabulated for easy inspection. On the Flywheel GUI, *fw-heudiconv-validate* also displays a green check mark in the analysis tab for a successful validation, and a red check mark otherwise, allowing for quick visual inspection of BIDS curation status for each session.

#### fw-heudiconv-clear

The clear tool is used to clear BIDS information cleanly and safely from the project or subjects and sessions queried. This can be useful when a user wants to rerun the curation. The previously created persistent fields can be removed by running *fw-heudiconv-clear* before re-curating.

#### The Heuristic File

The heuristic file is a Python file used as input to the *fw*-*heudiconv-curate* command. The file instructs *fw-heudiconv* on how to programmatically sort and parse through each acquisition object in Flywheel and assign it to a valid BIDS naming template. This is done by checking the attributes of a list of *seqInfo* objects – which are generated from each DICOM's header information – against user-defined Boolean rules. For example, if a T1-weighted image is present in a dataset, the user may define a string with a BIDS-valid naming template for this type of file, such as:

```
tlw = 'sub-{SubjectLabel}_ses
-{SessionLabel}_T1w.nii.gz'
```

where the SubjectLabel and SessionLabel portions are expected to be automatically generated for each subject and session in the dataset. After the DICOM SeriesDescription field is added to the SeriesDescription attribute of *seqInfo*, the user can create a simple Boolean expression to check if the string 'T1w' is in the SeriesDescription. If such a rule is met, this acquisition and its NIfTI file will be assigned to the T1-weighted image naming template. The NIfTI file will ultimately have this BIDS naming added to its metadata and be named correctly when exported to a filesystem. In more complex naming scenarios, *fw-heudiconv* can flexibly use Boolean expressions involving any number of *seqInfo* attributes, which the user can access in the output of *fw-heudiconv-tabulate*. In addition to setting naming templates, the heuristic file can also be used to hard-code and assign metadata in BIDS. These data are hard-coded into the metadata of the file object on Flywheel and are assigned by using specially reserved functions and keywords in *fw-heudiconv*. For example, the heuristic file can be used to point fieldmap scans to their intended sequences using a list:

```
IntendedFor = {
fieldmap1: ['sub-{SubjectLabel}_ses
-{SessionLabel}_task-rest_bold.nii.gz']
}
```

By reserving select keywords for functions and metadata, heuristic files become versatile tools for defining and manipulating a wide array of metadata in Flywheel BIDS curation. For example, users can make use of the keywords ReplaceSubject() or ReplaceSession() to create functions that dynamically and programmatically manipulate subject or session labels shown in BIDS. The MetadataExtras keyword is used for hardcoding metadata fields found in JSON sidecars, and the AttachToProject() and AttachToSession() keywords can be used to dynamically attach BIDS files to Flywheel objects.

Importantly, because this heuristic file is plain text Python code, users are able to version control their files using Git and share these files via Github. Finally, when run on Flywheel as a gear, the heuristic file is automatically attached as an input to the analysis object created by *fw-heudiconv-curate*, allowing users to easily access the version history of their curation.

#### **Curation Workflow**

For most users, the curation workflow follows the sequence detailed above (**Figure 2**). After DICOMs have been converted to NIfTIs, users can then begin by running *fw-heudiconv-tabulate* to gather the information stored in the DICOM headers necessary for creating a heuristic. Once the tabulation has been completed, the output file can be opened by any program that can read tabular data. At this stage, users can begin creating a heuristic file and running *fw-heudiconv-curate*, using the – dry-run flag to test the heuristic changes incrementally with informative logging. When satisfied, users can simply remove the – dry-run flag to apply the changes. The user can then use fw-heudiconv-validate to run the BIDS validator on the dataset or start over by removing all BIDS metadata with fw-heudiconv-clear.

Importantly, when running at the command line, all *fw*-*heudiconv* tools run on the entire Flywheel project by default, but all come with optional – subject and – session flags to allow the user to specify operations. The recommended workflow at the command line is to first develop and test the heuristic file on a single subject's session. Often, it is most useful to conduct testing on the session with the most complete data. When testing is complete and curation works as intended, this heuristic can be applied to the full project. When using the Flywheel GUI, gears by default run at the session level. In this case, users can similarly develop and test their heuristic on a single session using the GUI. When satisfied with that session's curation, the gear can be run from the project level to curate all the available data. This option is beneficial for data provenance, as all of a gear's commands

and inputs, as well as outputs and logs, are stored and attached to each gear run.

## FLAUDIT

The second module of FlywheelTools is a Flywheel project auditor, named *flaudit*<sup>3</sup>. The module is intended to give Flywheel users a broad understanding of their entire Flywheel project, by summarizing the available data and illustrating analysis workflows. The output of this module, a portable HTML report, presents this information using a number of visualizations built in R Markdown using HTML, Javascript, and ggplot2, in two main sections: project overview and project completeness.

#### Architecture and Design

Using internal machinery similar to *fw-heudiconv-tabulate*, *flaudit* loops over existing data in a project and tabulates information about scanning sequences, BIDS metadata, and gear analyses that have been run. These three tables are saved internally and then passed as input to an R markdown script that generates an interactive HTML report. The data are also saved as output for the user to further access and analyze in their software of choice.

#### Flaudit: Project Overview

The overview section of the *flaudit* report provides a numerical overview of sequences, BIDS data, gear runs, and gear runtimes.

The first visualization uses the sequence data input to create a bar chart visualizing the names of the different sequences acquired across the entire Flywheel dataset. This chart is accompanied by an interactive table that users can search to compare values (**Figure 3**).

Next, using the BIDS metadata input, the report provides an interactive tree viewer to examine BIDS curation. In the tree, the nodes branch out from the project to show each sequence acquisition. For each acquisition, if the data has been curated into BIDS, the node itself can also branch out to show a BIDS name template, demonstrating what BIDS name that sequence has been given. Hovering over the BIDS name will display the number of subjects whose data have been named as such (**Figure 4**).

Finally, using the gear analysis data as input, the last section of the overview enumerates the gear analyses that have been run successfully on any session within the project, and enumerates the runtimes for these processes. The results are visualized in a bar chart (**Figure 5**).

#### Flaudit: Project Completeness

As an optional input, *flaudit* allows users to specify a *template* subject – a subject from the Flywheel project who serves as an exemplar for other subjects to be compared against. This subject should be chosen based on the fact that they have both complete input data and analyses. This allows *flaudit* to determine if other subjects in the project have equally complete data or are missing specific raw data or analytic output. The project completion section of the *flaudit* report consists of three interactive tables.

In the first table, it's assumed that the template subject has acquired a complete set of imaging sequences. These sequences

<sup>&</sup>lt;sup>3</sup>https://github.com/PennLINC/flaudit

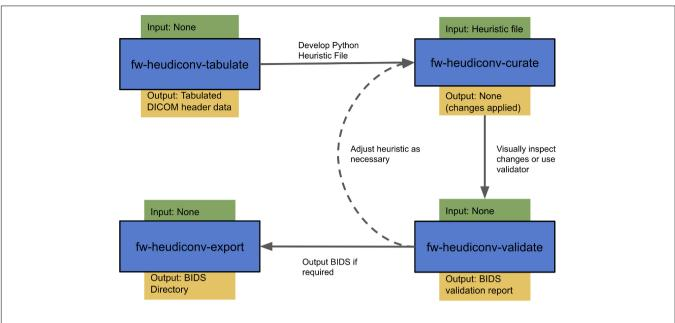
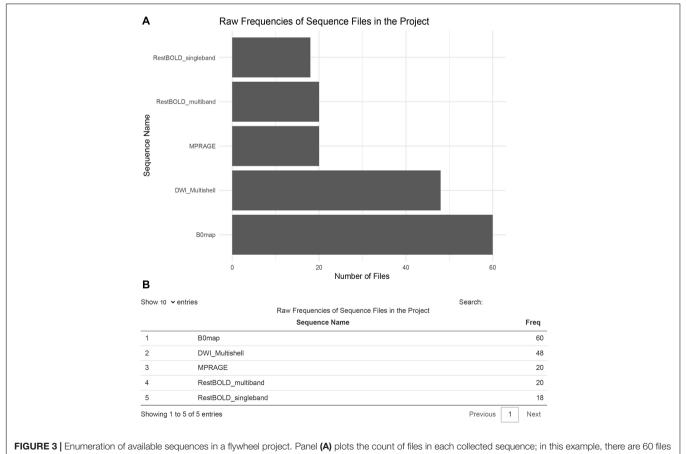
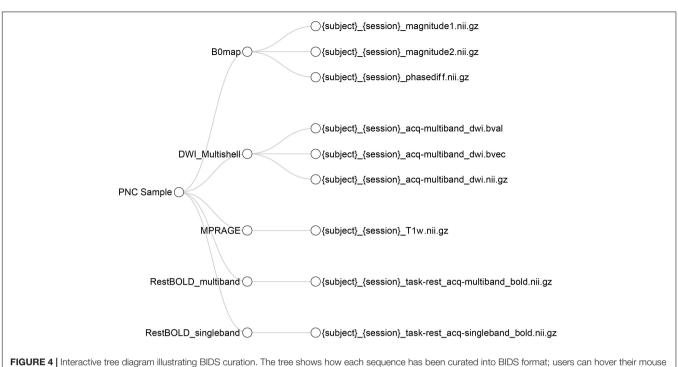


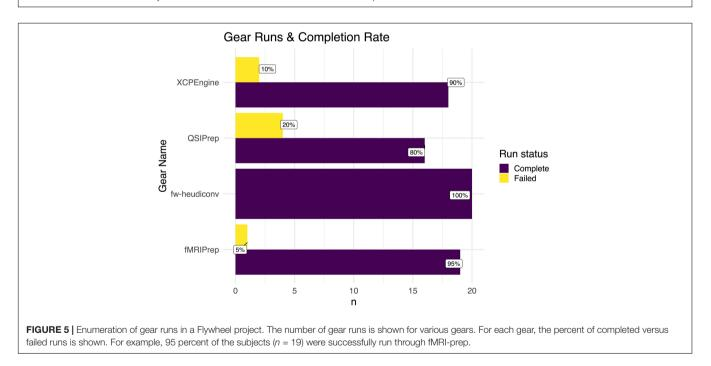
FIGURE 2 | FlywheelTools workflow. Users first use the tabulate tool to extract sequence information from their data, which they use to develop a heuristic that delineates how sequences are mapped into BIDS. After this, they use the curate tool to convert their data into BIDS, and the validate tool to assess their curation. The export tool can be used to export their BIDS data as necessary.



collected for the B0map sequence, as there are 20 subjects and 3 B0map sequences. Panel (B) shows the accompanying interactive table.



over each leaf to show how many files have been curated into each BIDS filename template.



are listed as columns in the table. Each subsequent row is a subject in the project, and each value in the table is a Boolean (complete or incomplete) indicating if that subject has each sequence. The table is searchable, meaning that users can simply filter each column for "incomplete" to learn which subjects do not have the same data as the template (**Figure 6A**). Likewise, the second table illustrates the completeness of BIDS data for other subjects in comparison to the template (**Figure 6B**). In

this case, rows indicate subjects while columns delineate the specified BIDS naming template. Lastly, the third table illustrates completeness of analytic gear runs. Researchers can use this table to compare the analytic output of all other subjects in the project to the analysis pipelines run for the template subject. To ensure uniform versions of pipeline software, the version of a pipeline that was used for each subject must match that of the template subject (**Figure 6C**).

		subject	session	B0map	DWI_Multishell	MPRAGE	RestBOLD_multiband		
		All	All	All	All	All	All	All	
	1	b9595315	ses-1	Complete	🗾 complete	🛯 complete	🗹 complete	🗹 complete	
	2	cec4ba54	ses-1	<mark>⊠</mark> complete	X incomplete	complete	complete	🗹 complete	
	3	f53cd86f	ses-1	<mark>⊠</mark> complete	× incomplete	🗹 complete	🗹 complete	Complete	
	4	487753ab	ses-1	<mark></mark> complete	🛿 complete	🗹 complete	🛿 complete	🛯 complete	
	5	33c33e4a	ses-1	☑ complete	🗹 complete	🗹 complete	🛯 complete	complete	
	Show	wing 1 to 5 of	19 entries				Previous 1	2 3 4 Next	
В		ow 5 <b>∨</b> entries S Curation C			the Template Subjec			earch:	
		subject	session	{subject}_{subject}_{subject}	session}_acq- {subj l_dwi.bval mu	ect}_{session ltiband_dwi.b	ı}_acq- {subject}_{sessic vec multiband_dwi.	n}_acq- {subject}_{session nii.gz	
	_	All	All	All	All		All	All	
	1	b9595315	ses-1	🗹 complete	🗹 con	nplete	complete	🗹 complete	
	2	cec4ba54	ses-1	X incomplete	🗙 inco	omplete	× incomplete	📴 complete	
	3	f53cd86f	ses-1	× incomplete	× inco	omplete	🗙 incomplete	🗹 complete	
	4	487753ab	ses-1	🗹 complete	🗹 con	nplete	📴 complete	🗹 complete	
	4							complete complete complete complete complete complete complete complete complete complete complete complete complete complete complete complete complete complete	
	5	33c33e4a	ses-1	🛯 complete	🗾 con	nplete	Complete	Complete	
	5	33c33e4a wing 1 to 5 o		🗾 complete	🖬 con	nplete	Complete	Complete	
0	5			complete	Con	nplete			
с	5 Sho Shov	wing 1 to 5 o w 5 ∨ entries	f 19 entries			nplete	Previous 1		
с	5 Sho Shov	wing 1 to 5 o w 5 ∨ entries	f 19 entries mpleteness		con he Template Subject <b>fw-heudicon</b>	-	Previous 1	2 3 4 Next	
с	5 Sho Shov	wing 1 to 5 o w 5	f 19 entries mpleteness ect	Compared to t	he Template Subject	-	Previous 1	2 3 4 Next	
C	5 Sho Shov	wing 1 to 5 o w 5 ⊶ entries r Analysis Co subje	f 19 entries mpleteness ect	Compared to t session	he Template Subject <b>fw-heudicon</b>	v QSII	Previous 1 Sr Prep fMRIPrep All	2 3 4 Next	
c	5 Shov Gear	wing 1 to 5 o w 5 ↓ entries r Analysis Co subje All	f 19 entries mpleteness ect	Compared to the session	he Template Subject <b>fw-heudicon</b> All	V QSII All	Previous 1 Sr Prep fMRIPrep All ete Complete	2 3 4 Next	
C	5 Show Gear	w 5 v entries r Analysis Co subje All b9595315	f 19 entries mpleteness ect	Compared to the session	he Template Subject fw-heudicon All complete	V QSII All Comple	Previous 1 Sr Prep fMRIPrep All ete complete plete Complete	2 3 4 Next	
С	5 Show Gear 1 2	wing 1 to 5 o w 5 v entries r Analysis Co subje All b9595315 cec4ba54	f 19 entries mpleteness sect	Compared to the session	he Template Subject fw-heudicon All complete complete	v QSII All Complexity	Previous 1 Sr Prep fMRIPrep All ete © complete olete 文 incomplete	2 3 4 Next	
C	5 Shov Gear 1 2 3	wing 1 to 5 o w 5 ✓ entries r Analysis Co subje All b9595315 cec4ba54 f53cd86f	f 19 entries mpleteness ect se se se	Compared to the session	he Template Subject fw-heudicon All complete complete complete	v QSII All X incomp X incomp	Previous 1	2 3 4 Next	

## DISCUSSION

FlywheelTools provides new capabilities for the popular and powerful Flywheel platform, allowing researchers to maximize reproducibility and enhance scalability. Specifically, *fw-heudiconv* provides users a flexible and reproducible way of curating data into BIDS on Flywheel. Complementary function is provided by *flaudit*, which provides intuitive visual reports of raw, curated, and processed data.

Flywheel has been rapidly adopted by major imaging centers due to its ease of use, extensive functionality, scalability, and emphasis on reproducible research. Despite these strengths, at present there have been limited options for conversion of imaging data to BIDS format on Flywheel. This step is absolutely critical, as BIDS provides a standardized format for important imaging metadata. Notably, initial curation to BIDS has frequently been an important gap in workflows for reproducible research.

Accordingly, *fw-heudiconv* provides critical functionality for reproducible and flexible BIDS curation on Flywheel. The combination of containerized code and heuristics that are version controlled with git maximizes reproducibility, ensuring that all curation steps have a clear audit trail. Furthermore, the flexible architecture employed by *fw-heudiconv* allows workflows to be updated to accommodate both new scanning protocols and the evolving specifications of the BIDS standard.

Once data are curated with *fw-heudiconv*, *flaudit* allows users to audit the data in a Flywheel project. Specifically, *flaudit* provides intuitive summaries at each stage of a typical workflow, concisely visualizing raw data, curated data in BIDS, and data processed by containerized analytic gears. These accessible reports allow users to rapidly assess the overall organizational state of a project, while interactive tables allow for more granular inspection of data. This approach facilitates understanding the diverse data types typically collected in multimodal imaging studies.

There are of course limitations of FlywheelTools. First, it should be acknowledged that FlywheelTools is built for the Flywheel platform, and as such does not generalize to other imaging databases that are in use. However, given the rapid adoption of this platform by the imaging community, we anticipate that this toolkit will fill an important need for the many large research institutions that rely upon Flywheel. Second, some understanding of Python is necessary to build the heuristic for *fw-heudiconv*. We attempt to minimize this issue by providing both extensive documentation and heuristic templates for various uses of *fw-heudiconv*<sup>4</sup>, but usage is ultimately a programming task.

A significant improvement to FlywheelTools would be automated curation of BIDS data similar to that implemented by ReproNim's ReproIn workflow<sup>5</sup>, In the ReproIn workflow, researchers adhere to specific naming conventions

## REFERENCES

Banker, K. (2011). *MongoDB in Action*. New York, NY: Manning Publications Co. Biehl, M. (2016). *RESTful Api Design*, Vol. 3. Switzerland: API-University Press.

- Book, G. A., Stevens, M. C., Assaf, M., Glahn, D. C., and Pearlson, G. D. (2016). Neuroimaging data sharing on the neuroinformatics database platform. *Neuroimage* 124(Pt. 8), 1089–1092. doi: 10.1016/j.neuroimage.2015.04.022
- Botvinik-Nezer, R., Holzmeister, F., Camerer, C. F., Dreber, A., Huber, J., Johannesson, M., et al. (2020). Variability in the analysis of a single neuroimaging dataset by many teams. *Nature* 582, 84–88.
- Cieslak, M., Cook, P. A., He, X., Yeh, F.-C., Dhollander, T., Adebimpe, A., et al. (2020). QSIPrep: an integrative platform for preprocessing and reconstructing diffusion mri. *bioRxiv*[*Preprint*]. doi: 10.1101/2020.09.04.282269
- Craddock, C., Sikka, S., Cheung, B., Khanuja, R., Ghosh, S. S., Yan, C., et al. (2013). Towards automated analysis of connectomes: the configurable pipeline

when scans are acquired, resulting in DICOMs that can be automatically converted by HeuDiConv with the use of a turnkey heuristic that comes with the software. At present, *fw-heudiconv* includes a prototype ReproIn heuristic that we plan to expand and further evaluate moving forward.

FlywheelTools provides essential functionality to the Flywheel platform. The flexible toolkit allows for curation and description of complex imaging studies. Taken together, the toolkit is designed to accelerate reproducible imaging research at scale.

## DATA AVAILABILITY STATEMENT

The datasets presented in this study can be found in online repositories. The names of the repository/repositories and accession number(s) can be found below: https://fw-heudiconv. readthedocs.io/en/latest/.

## **AUTHOR CONTRIBUTIONS**

TT and MC contributed to the design and implementation of the code and software. TS, MB, and MC supervised writing of the manuscript. AA, MC, EB, DD, and WT provided substantial software use-cases, software feature requests, test data, and critical bug reports. KM and SL assisted with the software documentation. ME, GA, PC, JD, and TS were involved in the proposing, planning, and supervising all the work. All authors contributed to the article and approved the submitted version.

## FUNDING

This work was support provided by R01MH120482, R01MH112847, R01MH113550, and RF1MH116920.

## SUPPLEMENTARY MATERIAL

The Supplementary Material for this article can be found online at: https://www.frontiersin.org/articles/10.3389/fninf. 2021.678403/full#supplementary-material

for the analysis of connectomes (c-Pac). *Front. Neuroinform.* 42, 10–3389. doi: 10.3389/conf.fninf.2013.09.00042

- Esteban, O., Markiewicz, C. J., Blair, R. W., Moodie, C. A., Isik, A. I., Erramuzpe, A., et al. (2019). fMRIPrep: a robust preprocessing pipeline for functional mri. *Nat. Methods* 16, 111–116. doi: 10.1038/s41592-018-0235-4
- Gorgolewski, C., Hardcastle, N., Hobson-Lowther, T., Nishikawa, D., Blair, R., Appelhoff, S., et al. (2020). *Bids-standard/bids-validator: 1. 4. 3 (1.4.3)* [Computer software].Geneva: Zenodo
- Gorgolewski, K. J., Auer, T., Calhoun, V. D., Craddock, R. C., Das, S., Duff, E. P., et al. (2016). The brain imaging data structure, a format for organizing and describing outputs of neuroimaging experiments. *Sci. Data* 3:160044.
- Halchenko, Y., Goncalves, M., Castello, M. V. O., Ghosh, S., Hanke, M., Brett, M., et al. (2018). *Nipy/Heudiconv: Heudiconv V0.5.1 (version v0.5.1)*. Geneva: Zenodo.

<sup>&</sup>lt;sup>4</sup>https://fw-heudiconv.readthedocs.io/en/latest/index.html

<sup>&</sup>lt;sup>5</sup>https://www.repronim.org/do.html

- Helmer, K. G., Ambite, J. L., Ames, J., Ananthakrishnan, R., Burns, G., Chervenak, A. L., et al. (2011). Enabling collaborative research using the biomedical informatics research network (Birn). J. Am. Med. Inform. Assoc. 18, 416–422.
- Herrick, R., Horton, W., Olsen, T., McKay, M., Archie, K. A., and Marcus, D. S. (2016). XNAT central: open sourcing imaging research data. *NeuroImage* 124, 1093–1096.
- Landis, D., Courtney, W., Dieringer, C., Kelly, R., King, M., Miller, B., et al. (2016). COINS data exchange: an open platform for compiling, curating, and disseminating neuroimaging data. *NeuroImage* 124, 1084–1088.
- Merkel, D. (2014). Docker: lightweight linux containers for consistent development and deployment. *Linux J.* 239.
- Poldrack, R. A., and Gorgolewski, K. J. (2017). OpenfMRI: open sharing of task fMRI data. *Neuroimage* 144, 259–261.
- R Core Team, (2019). R: A Language and Environment for Statistical Computing. Vienna: R Foundation for Statistical Computing.
- Rogovin, O., Zhao, Y., Chen, S., Wang, Z., Papaemmanouil, O., and Van Hooser, S. D. (2020). NDI: a platform-independent data interface and database for neuroscience physiology and imaging experiments. *BioRxiv*[*Preprint*]. doi: 10. 1101/2020.05.13.093542
- Sherif, T., Rioux, P., Rousseau, M. E., Kassis, N., Beck, N., Adalat, R., et al. (2014). CBRAIN: a web-based, distributed computing platform for collaborative

neuroimaging research. Front. Neuroinform. 8:54. doi: 10.3389/fninf.2014. 00054

- Vaccarino, A. L., Dharsee, M., Strother, S., Aldridge, D., Arnott, S. R., Behan, C., et al. (2018). Brain-Code: a secure neuroinformatics platform for management, federation, sharing and analysis of multi-dimensional neuroscience data. *Front. Neuroinform.* 12:28. doi: 10.3389/fninf.2018.00028
- Van Rossum, G., and Drake, F. L. (2009). *Python 3 Reference Manual*. Scotts Valley, CA: CreateSpace.

**Conflict of Interest:** The authors declare that the research was conducted in the absence of any commercial or financial relationships that could be construed as a potential conflict of interest.

Copyright © 2021 Tapera, Cieslak, Bertolero, Adebimpe, Aguirre, Butler, Cook, Davila, Elliott, Linguiti, Murtha, Tackett, Detre and Satterthwaite. This is an openaccess article distributed under the terms of the Creative Commons Attribution License (CC BY). The use, distribution or reproduction in other forums is permitted, provided the original author(s) and the copyright owner(s) are credited and that the original publication in this journal is cited, in accordance with accepted academic practice. No use, distribution or reproduction is permitted which does not comply with these terms.