



# Identification, Biological Activities and Biosynthetic Pathway of *Dendrobium* Alkaloids

Zongmin Mou<sup>1</sup>, Yi Zhao<sup>2,3</sup>, Fei Ye<sup>4</sup>, Yana Shi<sup>5,6</sup>, Edward J. Kennelly<sup>2,3</sup>, Suiyun Chen<sup>1</sup>\* and Dake Zhao<sup>1</sup>\*

<sup>1</sup>Biocontrol Engineering Research Center of Plant Disease and Pest, Biocontrol Engineering Research Center of Crop Disease and Pest, School of Ecology and Environmental Science, Yunnan University, Kunming, China, <sup>2</sup>Department of Biological Sciences, Lehman College and The Graduate Center, City University of New York, Bronx, NY, United States, <sup>3</sup>Ph.D. Programs in Biochemistry, Biology, and Chemistry, The Graduate Center, City University of New York, New York, NY, United States, <sup>4</sup>Kunming Municipal Hospital of Traditional Chinese Medicine, Kunming, China, <sup>5</sup>College of Agriculture and Biotechnology, Yunnan Agricultural University, Kunming, China, <sup>6</sup>Institute of Medicinal Plants, Yunnan Academy of Agricultural Sciences, Kunming, China

#### OPEN ACCESS

#### Edited by:

Gudrun S. Ulrich-Merzenich, University Hospital Bonn, Germany

#### Reviewed by:

Jen-Tsung Chen, National University of Kaohsiung, Taiwan JiangJie Lu, Hangzhou Normal University, China Xiaoyu Ding, Nanjing Normal University, China

#### \*Correspondence:

Suiyun Chen chensuiyun@ynu.edu.cn Dake Zhao zhaodk2012@ynu.edu.cn

#### Specialty section:

This article was submitted to Ethnopharmacology, a section of the journal Frontiers in Pharmacology

Received: 14 September 2020 Accepted: 01 April 2021 Published: 20 April 2021

#### Citation:

Mou Z, Zhao Y, Ye F, Shi Y, Kennelly EJ, Chen S and Zhao D (2021) Identification, Biological Activities and Biosynthetic Pathway of Dendrobium Alkaloids. Front. Pharmacol. 12:605994. doi: 10.3389/fphar.2021.605994 Dendrobium is a genus of flowering plants belonging to the Orchidaceae family with more than 1,400 species. Many Dendrobium species have been used as medicinal plants in several Asian countries for thousands of years. Alkaloids were reported as the major biological markers due to their complex chemical compositions and various types. In this review, we summarized the structural types of alkaloids, their pharmacological activities, as well as the mechanisms of biological activities. More than sixty alkaloids were isolated and identified from the Dendrobium genus. Moreover, the pharmacological effects of Dendrobium alkaloids as hepatic lipid and gluconeogenesis regulation, as neuroprotection, and as anti-tumor, anti-inflammatory, anti-diabetes, and anti-virus factors were described. Besides, the total chemical synthesis of dendrobine is provided, while the biosynthetic pathway of dendrobine has been proposed based on the functions of associated genes. For applications of these invaluable herbs, more researches on the extraction of biological markers from compounds are needed. Further confirmation of the proposed biosynthetic pathways is anticipated as well.

Keywords: alkaloids, orchidaceae, Dendrobium, anti-inflammatory, antitumor, mechanisms, biosynthetic pathway

### INTRODUCTION

Apart from Asteraceae, the orchid family is the second-largest flowering family, which has 28,000 species distributed in about 736 genera (Chase et al., 2015), among which *Dendrobium* is one of the largest genera. It contains more than 1,500 species (www.theplantlist.org), most of which are epiphytic or lithophytic, and it is widespread in South, East, and Southeast Asia, like China, Japan, Philippines, Vietnam, India, and Indonesia. Some species are also found in New Guinea, Australia, and the islands of the Pacific (Zhu et al., 2009). The plants of *Dendrobium* species have been used as traditional or folk medicine in many Asian countries for thousands of years. For instance, there are 96 *Dendrobium* species in China, and about 30 species, known as shí hú (石斛) or shí hú lán (石斛 兰), have been widely used as ethnic medicine for tonifying the stomach, nourishing Yin (to enhance the production of body fluids, such as blood, saliva, tears, etc.), and clearing heat and toxic matter (Yang et al., 2006; Flora of China, 2020). The earliest written record of the medicinal usage of *Dendrobium* was found in the ancient text "Shen Nong's *Herbal Classic*" 2000 years ago, in which it was considered to be a "superior grade" herbal medicine. Hundreds of years later, *Dendrobium* was

1

TABLE 1	The ethnomedicine use of Dendrobium in some countries
IADLE I	The enhomedicine use of <i>Dendrobium</i> in some country

Country	Dendrobium species	Local name	Ethnomedicine use	References
China	Dendrobium nobile Lindl.	shí hú (石斛)	Used as a tonic and antipyretic for treating human disorders	Lam et al. (2015)
	Dendrobium chrysotoxum Lindl.	shí hú lán (石斛兰)	Used for clearing heat and toxic matter, and enhancing immunity	Lin et al. (2018)
	Dendrobium fimbriatum Hook.	huáng c <b>ǎ</b> o (黄草)		Yang et al. (2006)
	Dendrobium officinale Kimura et Migo	xiān c <b>ǎ</b> o (仙草)		Yuan et al. (2018)
	Dendrobium aphyllum (Roxb.) C.E.C.Fisch	. ,		Wang et al. (2020)
	Dendrobium huoshanense Z. Z. Tang et S. J.			о , , ,
	Cheng			
	Dendrobium findlayanum C. S. P. Parish et Rchb. f.			
	Dendrobium loddigesii Rolfe			
Japan	Dendrobium moniliforme (L.) Sw.	Fu-ran	Gives long life to men	Cakova et al. (2020)
Indian	Dendrobium macraei Lindl. (jeevanti)	Charaka samhita	Used as an astringent to the bowels, as anaphrodisiac, and in asthma and bronchitis	Lam et al. (2015)
	Dendrobium alpestre royle (jewanti)	Ayurved Jeevanti		
Thailand	Dendrobium draconis Rchb. F.	Unknown	Employed as a blood tonic	Ng et al. (2012)

documented in detail in "Compendium of Materia Medica" in Ming Dynasty (1590 AD). Nowadays, Dendrobium nobile Lindl., Dendrobium chrysotoxum Lindl., Dendrobium fimbriatum Hook., Dendrobium officinale Kimura et Migo, and Dendrobium huoshanense Z. Z. Tang et S. J. Cheng are included in Chinese Pharmacopoeia (2020 edition). Among these five species, Dendrobium nobile Lindl. is one of the 50 fundamental herbs used in traditional Chinese medicine (TCM). Generally, the fibrous stems of Dendrobium are employed as the officinal parts in ethnopharmacology, persevered by dry processing (Chinese Pharmacopoeia Commission, 2020). These stems are usually used either alone or mixed with other tonic Chinese herbs, like xī yáng shēn (American Ginseng) and gǒu qǐ zǐ (Barbary Wolferry Fruit) (Lin et al., 2018). Aside from China, Dendrobium species have also been used as ethnomedicines in Japan, Indian, and Thailand (Table 1). Given their high medicinal value and wide ethno-applications, the Dendrobium genus was recognized as a prized folk medicine (Ng et al., 2012).

Due to the important pharmacological activities and economical value of Dendrobium genus, up to now, many phytochemical and pharmacological researches have been implemented. The active constituents in Dendrobium are polysaccharides, alkaloids, flavonoids, amino acids, bibenzyls, and several trace elements (He et al., 2020). The polysaccharides from Dendrobium exhibit immunomodulatory and hepatoprotective activities; and the alkaloids are antioxidant, anticancer, and neuroprotective, while other compounds display anti-angiogenesis, anticytotoxicity, and anti-mutagenesis effects (Ng et al., 2012; Xu et al., 2013). Alkaloids are the earliest identified category of compounds in Dendrobium (Chen and Chen, 1935). More importantly, Dendrobium alkaloids are the key constituents that responsible for their pharmacological activities, making them potential candidates for new drugs. Therefore, some important bioactive markers such as dendrobine (20) have attracted many scientists to investigate their chemical, pharmaceutical, and biological mechanisms, as well as biogenetic pathways (Li Q. et al., 2017).

Dendrobium alkaloids with complex chemical structures consist of pyrrole, indolizidine, terpenoid alkaloids, organic amine alkaloids, indole, quinazoline, and others (Xu et al., 2013). In accordance with other genera of Orchidaceae plants, indolizidine alkaloids and organic amine alkaloids are the major constituents of this genus (Lam et al., 2015). These chemicals are considered as active ingredients for effects like anticytotoxic, antitumor, inflammatory, cytoprotection, gluconeogenesis regulation, and preventing neuronal apoptosis (Ng et al., 2012). For instance, Dendrobium nobile Lindl. is a famous TCM recorded in Chinese Pharmacopoeia (2020 edition). The alkaloids of Dendrobium nobile Lindl. (DNLA) are considered to have beneficial effects on liver metabolism, hepatic lipid homeostasis, neuronal activity, and resistance effects on tumors, cancers, and virus based on previous studies (Table 2). Dendrobine (20), a sesquiterpene alkaloid, makes up 92.6% of the DNLA (Xu et al., 2017). Dendrobine (20) is the first identified active alkaloid of Dendrobium nobile Lindl. (Chen and Chen, 1935), and is regarded as the standard agent for qualitative and quantitative evaluation of Dendrobium nobile Lindl. (Li R. et al., 2017).

In this review, we aim to summarize the structural types, pharmacological activities, and the mechanisms of biological activities of *Dendrobium* alkaloids. Additionally, the proposed biogenetic pathways of dendrobine (20) are also included.

# STRUCTURAL IDENTIFICATION OF DENDROBIUM ALKALOIDS

Alkaloids are representatives of the first category of compounds extracted from *Dendrobium* (Xu et al., 2013). *Dendrobium* alkaloids were isolated by the traditional alkaloid extraction method given their basic chemical structure. Dried powders of

TABLE 2 | Summary of the pharmacological of alkaloids isolated from Dendrobium nobile Lindl.

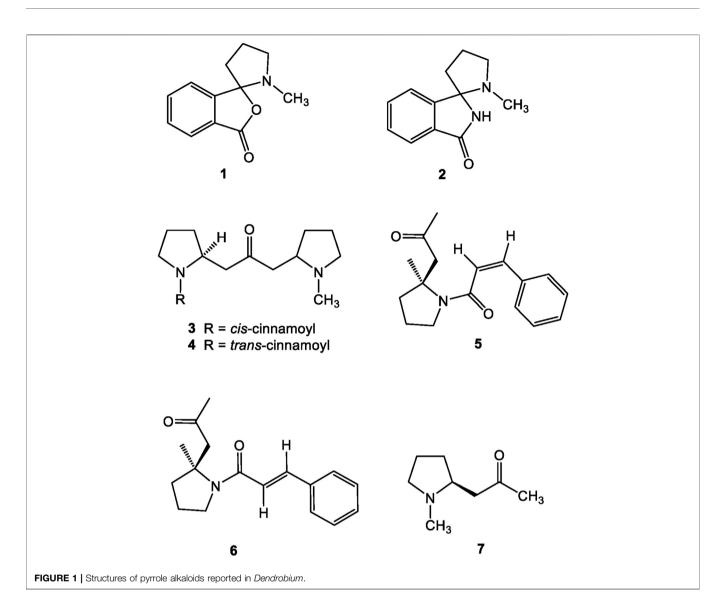
No	Organ	Alkaloids content of crude extract	Constituents of alkaloid extract	Pharmacological activities	References
1	Stem	79.8%	Dendrobine (20), 92.6% Dendrobine-N-oxide (22), 3.3% Nobilonine (45), 2.0% Dendroxine (24), 0.9% 6-Hydroxy-nobilonine (46), 0.32%	Beneficial effects on liver glucose and lipid metabolism gene expressions	Xu et al. (2017) Li et al. (2019)
			13-Hydroxy-14- oxodendrobine (26), 0.07%	Protective effects on CCl <sub>4</sub> -induced acute liver injury	
2	Stem	79.8%	Dendrobine (20), 92.6%	Protective effects on hepatic lipid homeostasis and acute liver injury	Huang S. et al. (2019) Zhou et al. (2020)
3	Stem	Unkown	Mixed fat-soluble alkaloids	Anti-tumor efficacy in human colorectal cancer	He et al. (2017)
ļ	Unkown	96.1%	Dendrobine (20), 90.7% Dendramine (23), 2.31% 3-Hydroxy-2-oxodendrobine (26), 1.29% Nobilonine, (45), 4.47%	Protection from OGD/RP-induced neuronal damages	Wang et al. (2010)
	Stem	96.1%	Dendrobine (20), 90.7% Nobilonine (45), 4.47% Dendramine (23), 2.31% 3-Hydroxy-2-oxodendrobine (26), 1.29%	Protection of brain impairment	Li et al. (2011)
6	Unkown	54.5%	Dendrobine (20), 30.5%	Attenuation of LPS-induced hyperphosphorylation of tau protein and protection against LPS-induced apoptosis	Yang et al. (2014)
7	Unkown	79.8%	Dendrobine (20) Dendrobine-N-oxide (22)	Prevention of neuronal apoptosis and synaptic loss	Nie et al. (2016)
			Nobilonine (45) Dendroxine (24) 6-Hydroxy-nobilonine (46) 13-Hydroxy-14- oxodendrobine (26)	Regulation of a- and B-secretase in hippocampal neurons	Huang J. et al. (2019)
3	Dendrobine standard	>98%	Dendrobine (20), >98%	Anticancer activity toward non-small cell lung cancer cells	Song et al. (2019)
9	Dendrobine standard	98%	Dendrobine (20), 98%	Anti-influenza a virus	Li et al. (2017)

Dendrobium spp. were liquid-liquid extracted with various solvents, such as ethanol, methanol, or chloroform, then fractionated successively with water, petroleum ether, ethyl acetate, n-butyl alcohol, etc. (Yang et al., 2020). Subsequently, these fractions were purified on different silica gel column chromatography systems with various polarity ranges of solvents (Morita et al., 2000). Moreover, high performance liquid chromatography (HPLC) and ultra-performance liquid chromatography (UPLC) coupled with mass spectrometry were developed to discover new compounds of Dendrobium (Xu et al., 2020). Up to now, more than sixty alkaloids (Figures 1-5, 1-63) have been identified from this genus. The chemical structures include pyrrole, indolizidine, terpenoid, amine, and indole alkaloids. These compounds were mainly isolated from the whole plants, stems, or leaves of Dendrobium nobile Lindl., Dendrobium officinale Kimura et Migo, Dendrobium findlayanum C. S. P. Parish et Rchb. f., Dendrobium chrysanthum Wall. ex Lindl., Dendrobium crepidatum Lindl. ex Paxton, Dendrobium anosmum Lindl., Dendrobium devonianum Paxton. Dendrobium

friedericksianum Rchb. f., Dendrobium hildebrandii Rolfe, Dendrobium loddigesii Rolfe, Dendrobium lohohense Tang et F. T. Wang, Dendrobium moniliforme (L.) Sw., Dendrobium pierardii R. Br., Dendrobium primulinum Lindl., and Dendrobium wardianum R. Warner (Inubushi et al., 1964; Lüning et al., 1965; Elander et al., 1969; Ekevag et al., 1973; Begum et al., 2010; Lam et al., 2015; Hu et al., 2016; Hu et al., 2016; Xu et al., 2019).

#### **Pyrrole Alkaloids**

Most pyrrole alkaloids from Orchidaceae were found in *Dendrobium*, *Pleione*, and *Liparis* plants. Till now, only five pyrroles were reported in *Dendrobium*, and all of them are simple phthalide-pyrrolidine alkaloids (**Figure 1**). Shihunine (1), a water-soluble phthalide-type alkaloid, was the first pyrrole alkaloid from *Dendrobium lohohense* Tang et F. T. Wang in 1968 (Inubushi et al., 1964). Shihunidine (2) was also isolated from the same species by Li et al. (1991). Cis-trans isomerizations of dendrochrysines (3 and 4) and dendrochrysanines (5 and 6), the other four pyrrole isomers



alkaloids, were isolated from *Dendrobium chrysanthum* Wall. ex Lindl. (Ekevag et al., 1973; Yang et al., 2005), while hygrine (7) was produced in *Dendrobium primulinum* Lindl. (Lüning et al., 1965).

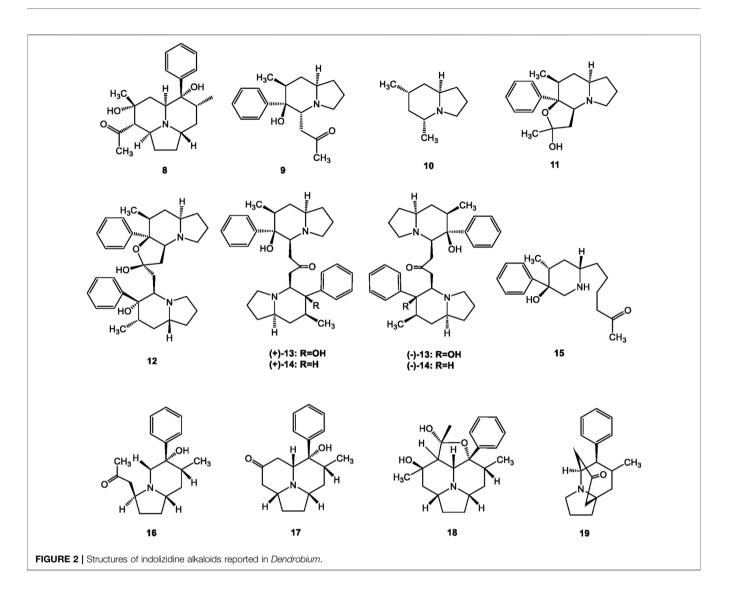
### **Indolizidine Alkaloids**

Indolizidine alkaloids are important constituents of *Dendrobium* (Xu et al., 2019). Twelve indolizidine alkaloids were observed in *Dendrobium*, most of which were from *Dendrobium crepidatum* Lindl. et Paxton (**Figure 2**, 8–19). Dendroprimine (8) is a simple indolizidine alkaloid reported in *Dendrobium primulinum* Lindl. (Lüning et al., 1965). Other indolizidine alkaloids such as crepidine (9), crepidamine (10), isocrepidamine (11), and isodendrocrepine (12) were found in *Dendrobium crepidatum* Lindl. et Paxton (Elander et al., 1973; Hu et al., 2020). The other three alkaloids of this type ( $\pm$ )-homocrepidine A [( $\pm$ )-13] ( $\pm$ )-dendrocrepidamine A [( $\pm$ )-14], and homocrepidine B (15) were first identified from the assolute configurations of the new

pairs enantiomeric octahydroindolizine compounds  $(\pm)$ -homocrepodine A  $[(\pm)$ -13] and  $(\pm)$ - dendrocrepidamine A  $[(\pm)$ -14], were verified by single-crystal X-ray diffraction (Hu et al., 2016; Hu et al., 2020). Recently, four new indolizidine alkaloids, crepidatumines A to D (16–19), were purified from *Dendrobium crepidatum* Lindl. et Paxton by Xu et al. (2019; 2020).

# **Terpenoid Alkaloids**

Terpenoid alkaloids are another important secondary metabolites principally isolated from *Dendrobium* (Xu et al., 2013). The types of alkaloids are various based on their mono-, sesqui-, di-, and triterpenoid skeletons. Dendrobine (20) was the first terpenoid-alkaloid elucidated from *Dendrobium nobile* Lindl. in 1932 (Chen and Chen 1935). Subsequently, a total of 25 dendrobine-type alkaloids were found in *Dendrobium nobile* Lindl., *Dendrobium findlayanum* C. S. P. Parish et Rchb. f., *Dendrobium wardianum* R. Warner, and *Dendrobium moniliforme* (L.) Sw., most of which are sesquiterpenoid alkaloids (**Figure 3**, 20–42, 51–52).



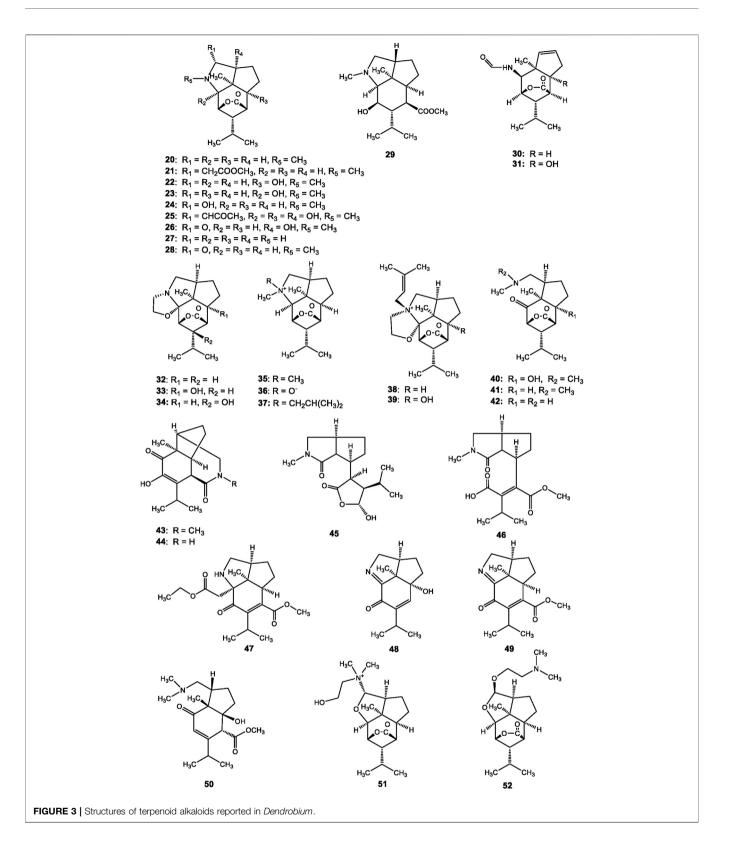
Interestingly, dendrobine-type alkaloids are a class of characteristic picrotoxanes with highly complex structures, which are only distributed in *Dendrobium* genus (Begum et al., 2010; Meng et al., 2017). All of these dendrobine-type alkaloids contain basic skeletons comprising one picrotoxane-type sesquiterpenoid combined with a five-membered C2-C9-lined N-heterocycle and C3-C5-linked lactonic ring (Xu et al., 2013).

Two thirds of terpenoid alkaloids in the genus *Dendrobium* were isolated from the certain species of *Dendrobium nobile* Lindl.. Mubironines A-C (27–29) were identified from the whole plant (Morita et al., 2000), and the absolute components of these three compounds were confirmed by single-crystal X-ray diffraction. Dendroterpene A and B (30–31) were found from the stems recently (Wang P. et al., 2019). Other terpenoid alkaloids from *Dendrobium nobile* Lindl., compounds 20–26 and 32–41 have been reported over eighty years (Chen and Chen, 1935; Shhosuke and Yoshimasa, 1964; Inubushi and Nakano, 1965; Okamoto et al., 1966a; Okamoto et al., 1966b; Granelli et al., 1970;

Elander and Leander, 1971; Hedman and Leander, 1972; Okamoto et al., 1972; Glomqvist et al., 1973; Wang et al., 1985; Meng et al., 2017; Wang Q. et al., 2019; Liu et al., 2020; Yang et al., 2020). A total of eleven terpenoid alkaloids were purified from another three Dendrobium species. Dendrofindline B (42) was isolated from Dendrobium findlayanum C. S. P. Parish et Rchb. f. (Liu et al., 2020). Besides, seven new seco-dendrobines, findlayines A-F (43-48), and dendrofindline A (49) were identified from the same species. (Yang et al., 2018; Liu et al., 2020; Yang et al., 2020). In 2007, Liu et al. (2007) reported the isolation and structural identification of moniline (50) from the stems and leaves of Dendrobium moniliforme (L.) Sw.. Dendrowardine (51) and wardianumine A (52) were purified from Dendrobium wardianum R. Warner by Liu and Zhao. (2003) and Zhang et al. 2017, respectively.

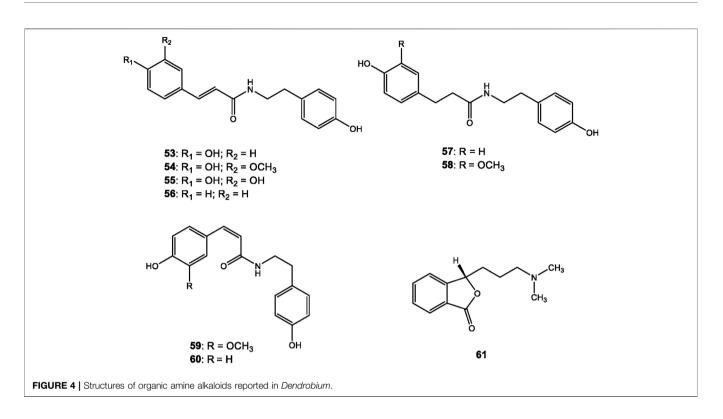
#### **Amine Alkaloids**

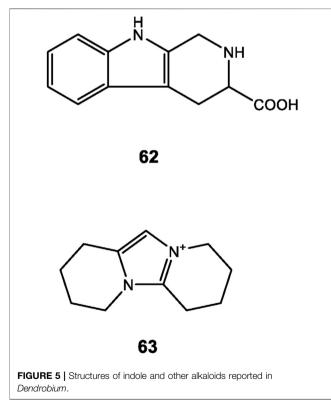
Amine alkaloids are a class of widely spread natural amines with basic nitrogen but cannot form a ring in the skeleton. Most



amines in *Dendrobium* are amides (**Figure 4**, 53–61). For example, *N-cis*-p-coumaroyltyramine (53) and *N-cis*-feruloyltyramine (54) were identified from the stems of

Dendrobium devonianum Paxton (Zhang et al., 2013). Pierardine (61) was isolated from *Dendrobium pierardii* R. Br. (Elander et al., 1969).





# Indole and Other Types of Alkaloids

2,3,4,9-tetrahydro-1 H-pyrido [3,4-b] indole-3-carboxylic acid (62) was the only reported indole alkaloid from *Dendrobium devonianum* Paxton (Zhang et al., 2013) (**Figure 5**). Moreover,

anosmines (63) are another type of alkaloids isolated from two species of *Dendrobium*, whose structures were confirmed by X-ray crystallography (Hemscheidt and Spenser, 1993).

# Metabolic Analysis of Dendrobium

At present, metabolomics has been widely utilized in the field of medicinal plants, such as bioactive components identification, drug metabolism, toxicology, and investigation on metabolic pathways, etc. (Liang et al., 2009). Alkaloids are regarded as chemical markers in quantitative analysis of Dendrobium. Generally, the metabolic profiling of Dendrobium alkaloid compounds was established by liquid chromatography coupled to single (LC-MS) and tandem (LC-MS/MS) mass spectrometry, in combination with multivariate data analyses, where secondary metabolites can be accurately quantified based on their fingerprint chromatograms. For example, the comparative metabolite analysis of Dendrobium officinale Kimura et Migo and Dendrobium huoshanense Z. Z. Tang et S. J. Cheng showed that the accumulation of alkaloids was species-specific (Song et al., 2020). Ten potential anti-inflammatory alkaloid components were detected from the extraction of Dendrobium aphyllum (Roxb.) C. E. C. Fisch by UPLC-MS (Wang P. et al.,2019), while eight water-soluble metabolites containing rare imidazolium alkaloids and anosmines (4) were identified by the screening of Dendrobium nobile Lindl., Dendrobium officinale Kimura et Migo, and Dendrobium loddigesii Rolfe, using chromatography along with spectroscopic techniques (Chen et al., 2018). Besides, DNLA was reported to improve hepatic lipid homeostasis based on the results of UPLC-MS of 48 kinds of hepatic bile acids in the livers of high fat diet (HFD)-fed mice (Huang S. et al., 2019). Furthermore, the combination of metabolomic and transcriptomic technologies revealed the possible pathways in alkaloid biosynthesis of *Dendrobium officinale* Kimura et Migo (Guo et al., 2013).

#### PHARMACOLOGICAL ACTIVITIES

*Dendrobium* alkaloids are active components with antiinflammatory, antitumor, and anti-viral effects, which can also regulate hepatic lipid and gluconeogenesis, and protect from hyperglycemia. For a better understanding of the bioactivities of *Dendrobium* alkaloids, previous studies on pharmacological efficacy are summarized.

#### **Anti-inflammatory Activity**

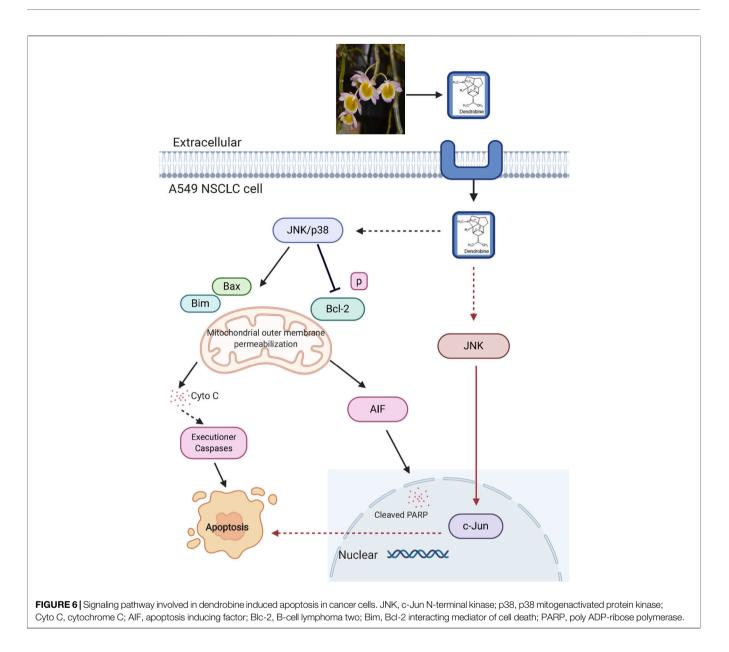
Inflammation induced by endotoxin such as lipopolysaccharide (LPS), is an immune defense response of organisms to tissue injury and microbial agents (Guha and Mackman, 2001). Most anti-inflammatory activities were tested with the LPS-induced RAW264.7 model by evaluating the indices of nitric oxide (NO) production and the expression of inducible NO synthase (Chen et al., 2018). The anti-inflammatory activities of Dendrobium alkaloids have been reported. For example, anosmines (63) that were presented in four Dendrobium species exhibited inhibitory activity against NO production and inflammation in LPSactivated RAW264.7 cells without cytotoxic activity (Chen et al., 2018). Besides (+)-homocrepidine A [(+)-13] isolated from Dendrobium crepidatum Lindl. ex Paxton was evaluated for its anti-inflammatory activity (NO inhibition) with LPSinduced RAW 264.7 macrophages, and the half maximal inhibitory concentration (IC<sub>50</sub>) value was 3.6 µM. However, the other enantiomeric isomer (-)-homocrepodine A [(-)-13], displayed an  $IC_{50}$  value of 22.8  $\mu$ M, which was almost 7 times less active than [(+)-13]. Besides, their racemic mixtures  $(\pm)$ -homocrepodine A  $[(\pm)-13]$ , showed a moderate inhibitory effect (IC<sub>50</sub> =  $5.0 \,\mu$ M). Similar pharmacological activities were observed in  $(\pm)$ -dendrocrepidamine A  $[(\pm)$ -14] (Hu et al., 2020). Compared with the enantiomers of racemic indolizidine and their racemic mixtures, homocrepidine B (15) also displayed moderate anti-inflammatory activity with the IC<sub>50</sub> value of 27.6 µM (Hu et al., 2016). Furthermore, the total alkaloids, mainly consisted of six indolizine-type compounds from the same Dendrobium species, showed protective effects against the LPS-induced acute lung injury in mice by the down-regulation of the TLR4-mediated MyD88/MAPK signaling pathway (Hu et al., 2018). Taken together, the pharmacological investigations of Dendrobium alkaloids on anti-inflammatory shed light on scientific guidance for the source of this genus.

# Improved Regulation of Hepatic Lipid Homeostasis and Gluconeogenesis

The liver is quite essential to the regulation of lipid and glucose homeostasis. On the other hand, the disruption of homeostasis will result in metabolic disorders of the liver, including fatty liver and diabetes, which are the most common chronic liver disease all over the world (Rinella, 2015). DNLA was found to impact the regulation of liver glucose and the expressions of lipid metabolism genes in mice livers by increasing the expressions of PGC1a, Glut2, Cpt1a, Acox, ATGL/Pnpla2, and FoxO1 genes, and decreasing the mRNA transcription from the Srebp1 gene (Xu et al., 2017). Moreover, excessive accumulation of hepatic lipids is responsible for liver metabolic dysfunction. Modulation of bile acids has been reported as an effective intervention strategy for maintaining hepatic lipid homeostasis (Chiang, 2013). DNLA exerted protective effects on hepatic lipid homeostasis by enhancing taurine-conjugated bile acids and decreasing the cholic acid/chenodeoxycholic acid ratio (Huang S. et al., 2019). To be specific, DNLA decreased four types of bile acids and increased five types of bile acids among 48 kinds of hepatic bile acids in the livers of high-fat diet (HFD)-fed mice (Huang S. et al., 2019). On the other hand, DNLA regulated hepatic gluconeogenesis by mediating the hepatic antioxidant components through hepatic metallothionein and the gene expression of the nuclear factor erythroid 2-related factor 2 antioxidant pathway, which plays critical roles in host defense against abnormal gluconeogenesis (Xu et al., 2017). The mechanisms were further elucidated that DNLA improved mitochondrial function and inhibited mitochondrial apoptotic cell death (Zhou et al., 2020). Overall, considering the beneficial effects of Dendrobium alkaloids on liver metabolism, Dendrobium alkaloids could be used as natural compounds in the development of new treatments for hyperlipidemia and hyperglycaemia.

#### **Anti-tumor Activity**

It was reported that Dendrobium alkaloids could inhibit tumor cell growth and mediate apoptosis. (He et al., 2017; Song et al., 2019; Wang et al., 2014). Specifically, the alkaloid extracts of Dendrobium candidum Wall. ex Lindl. were reported to significantly inhibit the growth of transplanted Lewis tumors, meanwhile, the mixed alkaloids could improve the spleen index and regulate the expressions of TNF- $\alpha$  and IL-2 (Wang et al., 2014). Moreover, the fat-soluble alkaloids extracted from Dendrobium nobile Lindl. were found to induce the apoptosis of human colorectal cancer HT-29 cells with an  $IC_{50}$  value of 0.72 mg/ml at 48 h, where the cell cycle was arrested in G2 phase. Besides, the extraction decreased the mitochondrial membrane potential ( $\Delta \Psi m$ ) and induced ROS accumulation by increasing expression levels of apoptotic proteins, such as Caspase-9, Caspase-3, and intracellular cytochrome C (He et al., 2017), which may be related to the mitochondria-mediated apoptotic pathway. The combined treatment using sesquiterpene alkaloids, dendrobine (20) and cisplatin, was also effective for inhibiting the non-small cell lung cancer cells (NSCLC) in vitro and in vivo, where the cytotoxicity was induced by the simulation of c-jun NH<sub>2</sub>-terminal kinase (JNK)/p38 stress signaling pathways, and the expression change of pro-apoptotic proteins Bax and Bim further led to the apoptosis (Figure 6, revised from song et al., 2019, created with BioRender.com). Besides, dendrobine (20) also mediated apoptotic cell death by the mitochondrial-mediated pathway (Song et al., 2019). On the whole, due to the distinct association with cell death signaling pathways, dendrobine (20)



can be regarded as a potential agent for the development of novel anti-NSCLS strategies especially when combined with cisplatin. (Song et al., 2019).

### **Renal Protective and Anti-Diabetic Effects**

In China, the dried stems of some *Dendrobium* species including *Dendrobium huoshanense* Z. Z. Tang et S. J. Cheng, *Dendrobium officinale* Kimura et Migo, and *Dendrobium nobile* Lindl. have been used to nourish kidney and improve the symptoms of diabetes (Cakova et al., 2020). For instance, shihunidine (2) and shihunine (1) isolated from *Dendrobium loddigesii* Rolfe displayed inhibitory effects on Na<sup>+</sup>/K<sup>+</sup>-ATPase of the rat kidney (Li et al., 1991). Li et al. (2019) recently reported that DNLA showed vital hypoglycemic effects in diabetic rats. The shihunine (1) extracts from *Dendrobium loddigesii* Rolfe at the dose of 50 mg/kg decreased the triglycerides level by 43.7%, compared

with the non-treated db/db mice, and inhibited the expression of cleaved cysteine aspartic acid-specific protease 3. The result of western blot analysis also verified the agonistic effects of shihunine (1) extracts on the expressions of adenosine monophosphate-activated protein kinase phosphorylation and glucose transporter four in the liver or adipose tissues. Moreover, in clinical application, *Dendrobium* combined with other herbs, such as *Astragalus* spp. and *Schisandra* Michx., was applied for the therapy of diabetes (Cakova et al., 2020).

#### **Neuro-Protective Activity**

It was reported that *Dendrobium* alkaloids exerted beneficial effects on neuronal systems (Wang et al., 2010; Li et al., 2011), among which *Dendrobium nobile* Lindl. was most extensively studied on the treatment of central nervous system disorders. DNLA, containing dendrobine (20), dendrobine-N-oxide (22),

nobilonine (45), dendroxine (24), 6-hydroxy-nobilonine (46), and 3-hydroxy-2-oxodendrobine (also referred as 13-hydroxy-14oxoHudendrobine) (26), was known as the active components of Dendrobium nobile Lindl. (Wang et al., 2010; Xu et al., 2017; Nie et al., 2018). Investigation on the mechanisms underlying the neuroprotective effects of DNLA revealed that DNLA prominently improved the neurobehavioral performance and prevented LPS-induced elevation in tumor necrosis factor receptor one via inhibition of phosphorylated p38 mitogenactivated protein kinases and the downstream nuclear factor kappa-B signal pathway (Li et al., 2011; Ng et al., 2012). Moreover, DNLA decreased the level of intracellular amyloid ß peptide (AB) by improving impaired autolysosomal proteolysis in amyloid precursor protein/presenilin one mice (Nie et al., 2018), and regulating  $\alpha$ - and  $\beta$ -secretase in hippocampal neurons of Sprague-Dawley rats (Huang J. et al., 2019). The reduction of A $\beta$  attenuated A $\beta_{25-35}$ -induced spatial learning and memory impairments by increasing the protein expression of neurotrophic factors, such as brain-derived neurotrophic factor, ciliary neurotrophic factor, and glial cell line-derived neurotrophic factor (Nie et al., 2016; Nie et al., 2018). Furthermore, DNLA lowered the LPS-induced hyperphosphorylation of tau protein and prevented neuronal apoptosis in rat brains (Yang et al., 2014). Given the neuro-protective effect of Dendrobium alkaloids, they could be promising therapeutic agents for the treatment of neurodegenerative disorders, such as Alzheimer's disease (Cakova et al., 2020).

## Anti-influenza A Virus Activity

Dendrobine (20) displayed antiviral activity against influenza A viruses, including A/FM-1/1/47 (H1N1), A/Puerto Rico/8/34 H274Y (H1N1), and A/Aichi/2/68 (H3N2) in the antiviral assay, plaque assay, time-of-addition assay, and pseudovirus neutralization assay, with IC<sub>50</sub> values of  $3.39 \pm 0.32$ ,  $2.16 \pm 0.91$ , and  $5.32 \pm 1.68 \mu$ g/ml, respectively. The low IC<sub>50</sub> values of dendrobine (20) indicated that this compound could be applied as potential promising agents to treat influenza virus infection (Li R. et al., 2017). More importantly, the anti-virus test using dendrobine (20) provided valuable information for the full application of the TCM named "shí hú" (Li R. et al., 2017).

# CHEMICAL SYNTHESIS AND BIOSYNTHETIC PATHWAY OF DENDROBINE

Dendrobine (20) is the first identified sesquiterpene alkaloid from *Dendrobium nobile* Lindl., which is recommended as the exclusive chemical marker for the quality control of this species by Chinese Pharmacopoeia (2015 and 2020 edition). The rule suggested that the mass fraction of dendrobine (20) should be greater than 0.4% in the medicinal *Dendrobium nobile* Lindl..

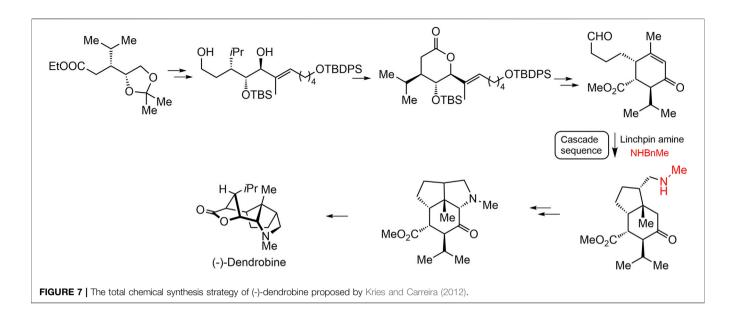
### **Chemical Synthesis of Dendrobine**

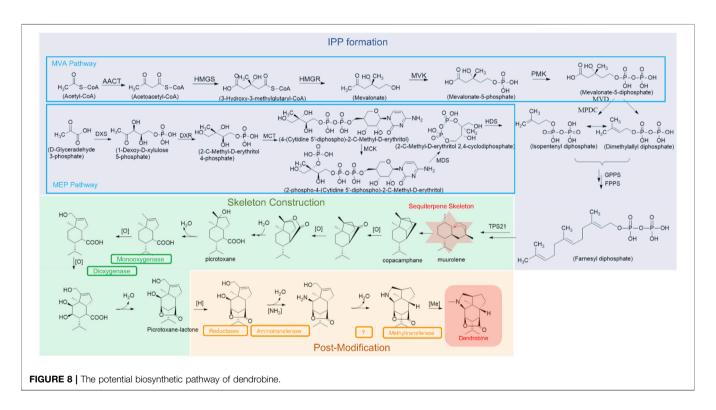
Dendrobine (20) with a complicated tetracyclic ring system and seven contiguous stereocenters displayed remarkable bioactivities. Up to now, several cases are available on the total chemical synthesis of dendrobine (20). Connolly and Heathcock (1985) first synthesized dendrobine (20) in 1985. Several decades later, Kreis and Carreira (2012) achieved the total chemical synthesis based on 18 cascaded reactions with a key amine group, and the main synthesis pathway is summarized in **Figure 7** (Kreis and Carreira, 2012). Other three dendrobine-alkaloids (–)-dendrobine (20) (–)-mubironine B (27), and (–)-dendroxine (24) were also obtained by total synthesis (Guo et al., 2018). Despite the advances of these total synthesis methods, it remains challenging to overcome the compound yield after a series of reactions (Li Q. et al., 2017).

# **Biosynthesis of Dendrobine**

Dendrobine (20) belongs to the class of terpenoid indole alkaloids (TIAs) (Wang et al., 2020). The biogenetic pathway of TIAs is conservative among alkaloid-producing plants (Li Q. et al., 2017). Based on the results of transcriptome and metabolomic analysis, the putative dendrobine (20) biosynthetic pathway was proposed, and a series of key metabolic genes were labeled in **Figure 8** (Guo et al., 2013; Li Q. et al., 2017; Chen et al., 2019).

Three core stages were involved in the biogenetic pathway, including the formation of isopentenyl diphosphate (IPP), the construction of sesquiterpene skeleton, and the process of post-modification. Firstly, the mevalonate (MVA) and 2-Cmethyl-D-erythritol 4-phosphate (MEP) pathways were considered as the upstream of dendrobine (20) biosynthetic pathway, mainly for the synthesis of IPP (Chen et al., 2019). Three key enzyme-coding genes involved in the MVA pathway, *acetyl-CoA* C-acetyltransferase (AACT)gene, phosphomevalonate kinase (PMK)gene, and diphosphomevalonate decarboxylase (MVD) gene, were observed to be positively associated with dendrobine (20) accumulation in Dendrobium nobile Lindl. through large-scale transcriptome sequencing, and then validated through qRT-PCR analysis (Li Q. et al., 2017). In contrast, hydroxymethylglutaryl-CoA synthase (HMGS) gene and 3hydroxy-3-methylglutaryl coenzyme A reductase (HMGR) gene were found to be less effective in dendrobine (20) biosynthesis in the same species (Li Q. et al., 2017), though HMGS and HMGR both played significant roles in alkaloid biosynthesis in Dendrobium officinale Kimura et Migo (Chen et al., 2019). The result shows that HMGS and HMGR may differently contribute to the production of dendrobine (20) in Dendrobium spp.. In the MEP pathway, rate-determining genes 1-deoxy-D-xylulose-5-phosphate synthase (DXS) and 1-deoxy-D-xylulose-5-phosphate reductoisomerase (DXR) isolated from protocorms of Dendrobium officinale Kimura et Migo were largely up-regulated by the methyl jasmonate (MeJA) treatment, suggesting their significant roles in the sesquiterpene biosynthesis based on the analysis of KEGG enrichment and relative expression (Fan et al., 2016; Chen et al., 2019). The crucial impacts of DXS and DXR in Dendrobium officinale Kimura et Migo were later confirmed by the high correlations between total alkaloid contents and their transcripts (Chen et al., 2019), furthermore, DXS was a leaf-specific expression gene accounting for high alkaloids content in leaves (Shen et al., 2017).





IPP is an important downstream product of MVA and MEP pathways, which is the precursor for the construction of synthetic terpenes. IPP formed the skeleton of muurolene-type sesquiterpene initially catalyzed by TPS21 enzyme (Li Q. et al., 2017), then this sesquiterpene was further oxidized by monooxygenases and/or dioxygenase to produce picrotoxane-lactone. Cytochromes P450s (CYP450s) is a complex superfamily of monooxygenase, and they are vital for the formation of sesquiterpene alkaloids (dendrobine). At present, some CYP450s have been discovered in a few

Dendrobium species (Coon, 2005; Guo et al., 2013; Li Q. et al., 2017; Yuan et al., 2018; Chen et al., 2019). For instance, 59 full-length CYP450s candidate genes involved in the dendrobine (20) biosynthesis were identified and characterized in *Dendrobium officinale* Kimura et Migo through tissue-specific transcriptomic analysis, phylogenetic analysis, and further gene expression pattern induced by MeJA treatment (Chen et al., 2019). In *Dendrobium huoshanense* Z. Z. Tang et S. J. Cheng, 229 genes were identified as putative CYP450s, 7.8% of which were CYP71 family members

associated with hydroxylation steps of alkaloid biosynthesis (Yuan et al., 2018). However, the family members and expression patterns of CYP450s remain unclear in most *Dendrobium* plants. It is worth mentioning that all other 25 dendrobine-type alkaloids (20–42, 51–52) identified from *Dendrobium* were believed to share similar biosynthesis pathways due to the mutual sesquiterpene backbone of these alkaloids (Guo et al., 2013; Chen et al., 2019).

Following the generation of sesquiterpene skeleton, dendrobine (20) was finally synthesized by the postmodification of picrotoxane-lactone with a series of enzymes, including reductases, aminotransferases, and methyltransferases (Guo et al., 2013; Yuan et al., 2018). In Dendrobium nobile Lindl., the expression level of methyltransferase-like protein 23 (METTL23) gene, histone-lysine N-methyltransferase ATX4 (ATX4) gene, and alanine aminotransferase 2 (AAT2) gene were enhanced after inoculation with MF23 (Mycena sp.), which was positively related with the content of dendrobine (20), implying their important roles in dendrobine (20) biosynthesis (Li O. et al., 2017). Transcription factors play vital roles in modulating the expression of dendrobine (20) biosynthesis genes, such as C3H, bHLH, bZIP, MYB, and WRKY in Dendrobium officinale Kimura et Migo (Yuan et al., 2018).

Although the common biosynthesis pathway for most TIAs through the construction of strictosidine backbone exists in many plants (Wang et al., 2018), no enzyme involved in strictosidine formation has been verified in dendrobine (20) biosynthesis. However, due to the complex dendrobine (20) metabolism, accurate identification of genetic networks from a large number of candidate genes is needed in the future.

The metabolism of dendrobine (20) was affected by abiotic and biotic stresses. For example, light intensity was reported to influence the content of dendrobine (20) (Li J. L. et al., 2017). MeJA, a signaling molecule in the biosynthesis of alkaloids, could induce the accumulation of *Dendrobium* alkaloids by an active precursor supply (Chen et al., 2019). Besides, symbiosis with mycorrhizal fungus could stimulate the biosynthesis of dendrobine (20) by regulating the expressions of genes

#### REFERENCES

- Begum, S. A., Sahai, M., Ray, A. B., Gössinger, E., Luzhetska, M., Härle, J., et al. (2010). Progress in the Chemistry of Organic Natural Products: Picrotoxanes. Vienna, Austria: Springer.
- Cakova, V., Bonte, F., and Lobstein, A. (2020). Dendrobium: Sources of Active Ingredients to Treat Age Related Pathologies. Aging Dis. 2, 827–849. 10.14336/ AD.2017.0214.
- Chase, M. W., Cameron, K. M., Freudenstein, J. V., Pridgeon, A. M., Salazar, G., Van den Berg, C., et al. (2015). An Updated Classification of Orchidaceae. *Bot. J. Linn. Soc.* 177, 151–174. doi:10.1111/boj.12234
- Chen, H., Li, X., Xu, Y., Lo, K., Zheng, H., Hu, H., et al. (2018). Study on the Polar Extracts of Dendrobium Nobile, D. Officinale, D. Loddigesii, and Flickingeria Fimbriata: Metabolite Identification, Content Evaluation, and Bioactivity Assay. Molecules 23, 1185. doi:10.3390/molecules23051185
- Chen, K. K., and Chen, A. L. (1935). The Alkaloid of Chin-Shih-Hu. J. Biol. Chem. 111, 653–658. doi:10.1016/s0021-9258(18)75010-2

involved in the MVA pathway (Li Q. et al., 2017). Other relevant factors need to be further elucidated.

#### CONCLUSION

In this paper, we summarized the structural types, pharmacological activities, and mechanisms of Dendrobium alkaloids, as well as the suggested biogenetic pathway of dendrobine (20), which is an important type of sesquiterpene alkaloids. Despite the advances of the investigation on alkaloids, more emphasis should be laid on the discovery of more novel skeletons in Dendrobium genus based on abundant alkaloid metabolites, and the improvement of isolation methods. Moreover, many current studies on Dendrobium were only focused on their crude extracts, or the activity of mixtures, which necessitates the need for figuring out the typical pharmacological activity of pure Dendrobium alkaloids. Additionally, further investigation on novel pharmacological activities of these alkaloids should be implemented. Meanwhile, in-depth researches on the biological mechanisms of these activities are also desired. Finally, although the biosynthetic pathway of dendrobine (20) has been proposed, further confirmation is anticipated.

### **AUTHOR CONTRIBUTIONS**

DZ and SC contributed to the conception of the review. YZ and EK helped collect and perform the chemical analysis of compounds. FY helped to analyze the pharmacological activities of alkaloids. ZM and YS contributed to the mechanisms and biosynthetic pathways of alkaloids and wrote the manuscript.

### FUNDING

This work was supported financially by the National Natural Science Foundation of China (No. 31960082; No. 81560622).

- Chen, Y., Wang, Y., Lyu, P., Chen, L., Shen, C., and Sun, C. (2019). Comparative Transcriptomic Analysis Reveal the Regulation Mechanism Underlying MeJA-Induced Accumulation of Alkaloids in *Dendrobium Officinale. J. Plant Res.* 132, 419–429. doi:10.1007/s10265-019-01099-6
- Chiang, J. Y. L. (2013). Bile Acid Metabolism and Signaling. Compr. Physiol. 3, 1191–1212. doi:10.1002/cphy.c120023
- Chinese Pharmacopoeia Commission (2020). Pharmacopoeia of the People's Republic of China. Beijing, China: China Medical Science Press, 263.
- Connolly, P. J., and Heathcock, C. H. (1985). An Approach to the Total Synthesis of Dendrobine. J. Org. Chem. 50, 4135–4144. doi:10.1021/j000221a033
- Coon, M. J. (2005). Cytochrome P450: Nature's Most Versatile Biological Catalyst. Annu. Rev. Pharmacol. Toxicol. 45, 1–25. doi:10.1146/annurev.pharmtox.45.120403.100030
- Ekevag, U., Elander, M., Gawell, L., Leander, K., Lüning, B., and Swahn, C.-G. (1973). Studies on Orchidaceae Alkaloids. XXXIII. Two New Alkaloids, N-Cisand N-Trans-Cinnamoylnorcuskhygrine from *Dendrobium Chrysanthum* Wall. Acta Chem. Scand. 27, 1982–1986. doi:10.3891/acta.chem.scand.27-1982
- Elander, M., Leander, K., Klæboe, P., Cyvin, S. J., Lagerlund, I., and Ehrenberg, L. (1971). Studies on Orchidaceae Alkaloids. XXI. 6-hydroxynobiline, a New

Alkaloid from *Dendrobium Hildebrandii* Rolfe. *Acta Chem. Scand.* 25, 717–720. doi:10.3891/acta.chem.scand.25-0717

- Elander, M., Leander, K., Lüning, B., Holme, T., Lindberg, A. A., and Craig, J. C. (1969). Studies on Orchidaceae Alkaloids. XIV. A Phthalide Alkaloid from Dendrobium Pierardii Roxb. Acta Chem. Scand. 23, 2177–2178. doi:10.3891/ acta.chem.scand.23-2177
- Elander, M., Leander, K., Rosenblom, J., Ruusa, E., Lüning, B., and Swahn, C. G. (1973). Studies on Orchidaceae Alkaloids. XXXII. Crepidine, Crepidamine and Dendrocrepine, Three Alkaloids from *Dendrobium Crepidatum* Lindl. Acta Chem. Scand. 27, 1907–1913. doi:10.3891/acta.chem.scand.27-1907
- Fan, H., Wu, Q., Wang, X., Wu, L., Cai, Y., and Lin, Y. (2016). Molecular Cloning and Expression of 1-Deoxy-D-Xylulose-5-Phosphate Synthase and 1-Deoxy-D-Xylulose-5-Phosphate Reductoisomerase in *Dendrobium Officinale*. *Plant Cell Tiss. Organ. Cult.* 125, 381–385. doi:10.1007/s11240-016-0945-1
- Flora of China (2020). Flora of China. Available at: www.efloras.org (Accessed March 27, 2021).
- Glomqvist, L., Brandänge, S., Gawell, L., Leander, K., and Lüning, B. (1973). Studies on Orchidaceae Alkaloids. XXXVII. Dendrowardine, a Quaternary Alkaloid from *Dendrobium Wardianum* Wr. Acta Chem. Scand. 27, 1439–1441. doi:10. 3891/acta.chem.scand.27-1439
- Granelli, I., Leander, K., Lüning, B., Liaaen-Jensen, S., Lamvik, A., Sunde, E., et al. (1970). Studies on Orchidaceae Alkaloids. XVI. A New Alkaloid, 2-Hydroxydendrobine, from *Dendrobium findlayanum* Par. et Rchb. f. Acta Chem. Scand. 24, 1209–1212. doi:10.3891/acta.chem.scand.24-1209
- Guha, M., and Mackman, N. (2001). LPS Induction of Gene Expression in Human Monocytes. *Cell Signal.* 13, 85–94. doi:10.1016/s0898-6568(00)00149-2
- Guo, X., Li, Y., Li, C., Luo, H., Wang, L., Qian, J., et al. (2013). Analysis of the Dendrobium Officinale Transcriptome Reveals Putative Alkaloid Biosynthetic Genes and Genetic Markers. Gene 527, 131–138. doi:10.1016/j.gene.2013. 05.073
- Guo, L., Frey, W., and Plietker, B. (2018). Catalytic Enantioselective Total Synthesis of the Picrotoxane Alkaloids (–)-Dendrobine, (–)-Mubironine B, and (–)-Dendroxine. Org. Lett. 20, 4328–4331. doi:10.1021/acs.orglett.8b01782
- He, L., Luo, J., Wang, Y. Y., Shi, Y. J., and Ren, J. W. (2017). Fat-soluble Alkaloids Extracted from *Dendrobium Nobile* Lindl Induced Apoptosis of Human Colorectal Cancer HT-29 Cells. *Sci. Tech. Food Ind.* 38, 170–174.
- He, L., Su, Q., Bai, L., Li, M., Liu, J., Liu, X., et al. (2020). Recent Research Progress on Natural Small Molecule Bibenzyls and its Derivatives in *Dendrobium* Species. *Eur. J. Med. Chem.* 204, 112530. doi:10.1016/j.ejmech.2020.112530
- Hedman, K., Leander, K., Liaaen-Jensen, S., Tricker, M. J., and Svensson, S. (1972). Studies on Orchidaceae Alkaloids. XXVII. Quaternary Salts of the Dendrobine Type from *Dendrobium Nobile* Lindl. Acta Chem. Scand. 26, 3177–3180. doi:10. 3891/acta.chem.scand.26-3177
- Hemscheidt, T., and Spenser, I. D. (1993). Biosynthesis of Anosmine: Incorporation of the Intact Six-Carbon Chain of Lysine and of Pipecolic Acid. J. Nat. Prod. 56, 1281–1287. doi:10.1021/np50098a012
- Hu, Y., Zhang, C., Zhao, X., Wang, Y., Feng, D., Zhang, M., et al. (2016).
  (±)-Homocrepidine A, a Pair of Anti-inflammatory Enantiomeric Octahydroindolizine Alkaloid Dimers from *Dendrobium Crepidatum. J. Nat. Prod.* 79, 252–256. doi:10.1021/acs.jnatprod.5b00801
- Hu, Y., Ren, J., Wang, L., Zhao, X., Zhang, M., Shimizu, K., et al. (2018). Protective Effects of Total Alkaloids from *Dendrobium Crepidatum* against LPS-Induced Acute Lung Injury in Mice and its Chemical Components. *Phytochemistry* 149, 12–23. doi:10.1016/j.phytochem.2018.02.006
- Hu, Y., Yang, H., Ding, X., Liu, J., Wang, X., Hu, L., et al. (2020). Antiinflammatory Octahydroindolizine Alkaloid Enantiomers from *Dendrobium Crepidatum. Bioorg. Chem.* 100, 103809. doi:10.1016/j.bioorg.2020.103809
- Huang, J., Huang, N., Zhang, M., Nie, J., Xu, Y., Wu, Q., et al. (2019). Dendrobium Alkaloids Decrease Aβ by Regulating α- and β-secretases in Hippocampal Neurons of SD Rats. PeerJ 7, e7627. doi:10.7717/peerj.7627
- Huang, S., Wu, Q., Liu, H., Ling, H., He, Y., Wang, C., et al. (2019). Alkaloids of Dendrobium Nobile Lindl. Altered Hepatic Lipid Homeostasis Regulation of Bile Acids. J. Ethnopharmacol. 241, 111976. doi:10.1016/j.jep.2019.111976
- Inubushi, Y., Ishii, H., Yasui, B., Konita, T., and Harayama, T. (1964). Isolation and Characterization of Alkaloids of the Chinese Drug "Chin-Shih-Hu". *Chem. Pharm. Bull.* 12, 1175–1180. doi:10.1248/cpb.12.1175
- Inubushi, Y., and Nakano, J. (1965). Structure of Dendrine. *Tetrahedron Lett.* 6, 2723–2728. doi:10.1016/s0040-4039(01)99532-2

- Kreis, L. M., and Carreira, E. M. (2012). Total Synthesis of (-)-Dendrobine. Angew. Chem. Int. Ed. 51, 3436–3439. doi:10.1002/anie.201108564
- Lam, Y., Ng, T. B., Yao, R. M., Shi, J., Xu, K., Sze, S. C., et al. (2015). Evaluation of Chemical Constituents and Important Mechanism of Pharmacological Biology in *Dendrobium* Plants. *Evid. Based Complement. Alternat Med.* 2015, 841752. doi:10.1155/2015/841752
- Li, M. F., Hirata, Y., Xu, G. J., Niwa, M., and Wu, H. M. (1991). Studies on the Chemical Constituents of *Dendrobium Loddigesii* Rolfe. Yao Xue Xue Bao 26, 307–310.
- Li, Y., Li, F., Gong, Q., Wu, Q., and Shi, J. (2011). Inhibitory effects of *Dendrobium* alkaloids on memory impairment induced by lipopolysaccharide in rats. *Planta Med.* 77, 117–121. doi:10.1055/s-0030-1250235
- Li, J. L., Zhao, Z., Liu, H. C., Luo, C. L., and Wang, H. L. (2017). Influence of Light Intensity and Water Content of Medium on Total Dendrobine of *Dendrobium Nobile* Lindl. *Asian Pac. J. Trop. Med.* 10, 1095–1100. doi:10.1016/j.apjtm.2017. 10.015
- Li, Q., Ding, G., Li, B., and Guo, S. X. (2017). Transcriptome Analysis of Genes Involved in Dendrobine Biosynthesis in *Dendrobium Nobile* Lindl. Infected with Mycorrhizal Fungus MF23 (*Mycena* sp.). Sci. Rep. 7, 7–16. doi:10.1038/ s41598-017-00445-9
- Li, R., Liu, T., Liu, M., Chen, F., Liu, S., and Yang, J. (2017). Anti-influenza A Virus Activity of Dendrobine and its Mechanism of Action. J. Agric. Food Chem. 65, 3665–3674. doi:10.1021/acs.jafc.7b00276
- Li, X. W., Huang, M., Lo, K., Chen, W. L., He, Y. Y., Xu, Y., et al. (2019). Antidiabetic Effect of a Shihunine-Rich Extract of *Dendrobium Loddigesii* on 3T3-L1 Cells and Db/db Mice by Up-Regulating AMPK-GLUT4-Ppara. *Molecules* 24(14):2673. doi:10.3390/molecules24142673
- Liang, X. M., Jin, Y., Wang, Y. P., Jin, G. W., Fu, Q., and Xiao, Y. S. (2009). Qualitative and Quantitative Analysis in Quality Control of Traditional Chinese Medicines. J. Chromatogr. A 1216, 2033–2044. doi:10.1016/j.chroma.2008. 07.026
- Lin, X., Shi, H., Cui, Y., Wang, X., Zhang, J., Yu, W., et al. (2018). Dendrobium Mixture Regulates Hepatic Gluconeogenesis in Diabetic Rats via the Phosphoinositide-3-Kinase/protein Kinase B Signaling Pathway. Exp. Ther. Med. 16, 204–212. doi:10.3892/etm.2018.6194
- Liu, G. Y., Tan, L., Cheng, L., Ding, L. S., Zhou, Y., Deng, Y., et al. (2020). Dendrobine-type Alkaloids and Bibenzyl Derivatives from *Dendrobium Findlayanum*. *Fitoterapia* 142, 104497. doi:10.1016/j.fitote.2020.104497
- Liu, Q. F., and Zhao, W. M. (2003). A New Dendrobine-type Alkaloid from Dendrobium Nobile. Chin. Chem. Lett. 14, 278–279.
- Liu, W. H., Hua, Y. F., and Zhan, Z. J. (2007). Moniline, a New Alkaloid from Dendrobium Moniliforme. J. Chem. Res. 2007, 317–318. doi:10.3184/ 030823407X218048
- Lüning, B., Leander, K., Gröndahl, N. J., Guthrie, C., and Hinton, M. (1965). Studies on Orchidaceae Alkaloids. III. The Alkaloids in *Dendrobium Primulinum* Lindl. And *Dendrobium Chrysanthum* Wall. Acta Chem. Scand. 19, 1607–1611. doi:10.3891/acta.chem.scand.19-1607
- Meng, C. W., He, Y. L., Peng, C., Ding, X. J., Guo, L., and Xiong, L. (2017). Picrotoxane Sesquiterpenoids from the Stems of *Dendrobium Nobile* and Their Absolute Configurations and Angiogenesis Effect. *Fitoterapia* 121, 206–211. doi:10.1016/j.fitote.2017.07.017
- Morita, H., Fujiwara, M., Yoshida, N., and Kobayashi, J. I. (2000). New Picrotoxinin-type and Dendrobine-type Sesquiterpenoids from *Dendrobium Snowflake* 'Red Star'. *Tetrahedron* 56, 5801–5805. doi:10.1016/s0040-4020(00) 00530-5
- Ng, T. B., Liu, J., Wong, J. H., Ye, X., Wing Sze, S. C., Tong, Y., et al. (2012). Review of Research on *Dendrobium*, a Prized Folk Medicine. *Appl. Microbiol. Biotechnol.* 93, 1795–1803. doi:10.1007/s00253-011-3829-7
- Nie, J., Jiang, L., Lu, Y., and Shi, J. (2018). *Dendrobium Nobile* Lindl. Alkaloids Decreases the Level of Intracellular β-amyloid by Improving Impaired Autolysosomal Proteolysis in APP/PS1 Mice. *Front. Pharmacol.* 9, 1479. doi:10.3389/fphar.2018.01479
- Nie, J., Tian, Y., Zhang, Y., Lu, Y. L., Li, L. S., and Shi, J. S. (2016). *Dendrobium* Alkaloids Prevent A  $\beta_{25-35}$ -inducted Neuronal and Synaptic Loss via Promoting Neurotrophic Factor Expression in Mice. *PeerJ* 4, e2739. doi:10.7717/peerj.2739
- Okamoto, T., Natsume, M., Onaka, T., Uchimaru, F., and Shimizu, M. (1972). Further Studies on the Alkaloidal Constituents of *Dendrobium Nobile*

(Orchidaceae)-Structure Determination of 4-Hydroxy-Dendroxine and Nobilomethylene. *Chem. Pharm. Bull.* 20, 418–421. doi:10.1248/cpb.20.418

- Okamoto, T., Natsume, M., Onaka, T., Uchimaru, F., and Shimizu, M. (1966a). The Structure of Dendramine (6-Oxydendrobine) and 6-Oxydendroxine the Fourth and Fifth Alkaloid from *Dendrobium Nobile. Chem. Pharm. Bull.* 14, 676–680. doi:10.1248/cpb.14.676
- Okamoto, T., Natsume, M., Onaka, T., Uchimaru, F., and Shimizu, M. (1966b). The Structure of Dendroxine the Third Alkaloid from *Dendrobium Nobile. Chem. Pharm. Bull.* 14, 672–675. doi:10.1248/cpb.14.672
- Rinella, M. E. (2015). Nonalcoholic Fatty Liver Disease: a Systematic Review. Jama 313, 2263–2273. doi:10.1001/jama.2015.5370
- Shen, C., Guo, H., Chen, H., Shi, Y., Meng, Y., Lu, J., et al. (2017). Identification and Analysis of Genes Associated with the Synthesis of Bioactive Constituents in *Dendrobium Officinale* Using RNA-Seq. Sci. Rep. 7, 187. doi:10.1038/s41598-017-00292-8
- Shhosuke, Y., and Yoshimasa, H. (1964). Structures of Nobiline and Dendrobine. Tetrahedron Lett. 5, 79–87. doi:10.1016/S0040-4039(00)90333-2
- Song, C., Jiao, C., Jin, Q., Chen, C., Cai, Y., and Lin, Y. (2020). Metabolomics Analysis of Nitrogen-Containing Metabolites between Two *Dendrobium* Plants. *Physiol. Mol. Biol. Plants.* 26, 1425–1435. doi:10.1007/s12298-020-00822-1
- Song, T. H., Chen, X. X., Lee, C. K. F., Sze, S. C. W., Feng, Y. B., Yang, Z. J., et al. (2019). Dendrobine Targeting JNK Stress Signaling to Sensitize Chemotoxicity of Cisplatin against Non-small Cell Lung Cancer Cells *In Vitro* and *In Vivo*. *Phytomedicine* 53, 18–27. doi:10.1016/j.phymed.2018.06.018
- Wang, H., Zhao, T., and Che, C. T. (1985). Dendrobine and 3-Hydroxy-2-Oxodendrobine from *Dendrobium Nobile*. J. Nat. Prod. 48, 796–801. doi:10. 1021/np50041a014
- Wang, J., Ge, Y., Zhou, C., Tong, Y., and Ren, Z. (2014). Study on the Mechanism of Extracts from Fresh *Dendrobium Candidum* against Lewis Lung Cancer. *Chin.* J. Mod. Appl. Pharm. 31, 953–957.
- Wang, P., Chen, X., Wang, H., Huang, S., Cai, C., Yuan, J., et al. (2019). Four New Picrotoxane-type Sesquiterpenes from *Dendrobium Nobile* Lindl. *Front. Chem.* 7, 812. doi:10.3389/fchem.2019.00812
- Wang, Q., Gong, Q., Wu, Q., and Shi, J. (2010). Neuroprotective Effects of Dendrobium Alkaloids on Rat Cortical Neurons Injured by Oxygen-Glucose Deprivation and Reperfusion. *Phytomedicine* 17, 108–115. doi:10.1016/j. phymed.2009.05.010
- Wang, Q., Liang, J., Brennan, C., Ma, L., Li, Y., Lin, X., et al. (2019). Antiinflammatory Effect of Alkaloids Extracted from *Dendrobium Aphyllum* on Macrophage RAW 264.7 Cells through NO Production and Reduced IL-1, IL-6, TNF-α and PGE2 Expression. *Int. J. Food Sci. Technol.* 55, 1255–1264. doi:10. 1111/ijfs.14404
- Wang, Z., Zhao, M., Cui, H., Li, J., and Wang, M. (2020). Transcriptomic Landscape of Medicinal *Dendrobium* Reveals Genes Associated with the Biosynthesis of Bioactive Components. *Front. Plant Sci.* 11, 391. doi:10. 3389/fpls.2020.00391
- Xu, J., Han, Q. B., Li, S. L., Chen, X. J., Wang, X. N., Zhao, Z. Z., et al. (2013). Chemistry, Bioactivity and Quality Control of *Dendrobium*, a Commonly Used Tonic Herb in Traditional Chinese Medicine. *Phytochem. Rev.* 12, 341–367. doi:10.1007/s11101-013-9310-8
- Xu, X., Li, Z., Yang, R., and Zhou, H., (2020). Crepidatumines A and B, Two New Indolizidine Alkaloids from *Dendrobium Crepidatum* Lindl. ex Paxt. Sci. Rep. 24, 3071. doi:10.3390/molecules24173071

- Xu, X., Li, Z., Yang, R., Zhou, H., and Li, B. (2019). Crepidatumines C and D, Two New Indolizidine Alkaloids from *Dendrobium Crepidatum* Lindl. ex Paxt. *Molecules* 24, 3071. doi:10.3390/molecules24173071
- Xu, Y. Y., Xu, Y. S., Wang, Y., Wu, Q., Lu, Y. F., Liu, J., et al. (2017). *Dendrobium Nobile* Lindl. Alkaloids Regulate Metabolism Gene Expression in Livers of Mice. *J. Pharm. Pharmacol.* 69, 1409–1417. doi:10.1111/jphp.12778
- Yang, D., Cheng, Z. Q., Hou, B., Yang, L., Zi, C. T., Dong, F. W., et al. (2020). Two Unusual Dendrobine-type Alkaloids from *Dendrobium Findlayanum*. *Fitoterapia* 144, 104607. doi:10.1016/j.fitote.2020.104607
- Yang, D., Cheng, Z. Q., Yang, L., Hou, B., Yang, J., Li, X. N., et al. (2018). Secodendrobine-type Alkaloids and Bioactive Phenolics from Dendrobium Findlayanum. J. Nat. Prod. 81, 227–235. doi:10.1021/acs.jnatprod.7b00150
- Yang, L., Wang, Z., and Xu, L. (2006). Simultaneous Determination of Phenols (Bibenzyl, Phenanthrene, and Fluorenone) in *Dendrobium* Species by High-Performance Liquid Chromatography with Diode Array Detection. *J. Chromatogr. A* 1104, 230–237. doi:10.1016/j.chroma.2005.12.012
- Yang, L., Zhang, C., Yang, H., Zhang, M., Wang, Z., and Xu, L. (2005). Two New Alkaloids from *Dendrobium Chrysanthum. Heterocycles* 65, 633–636. 10.3987/ COM-04-10251.
- Yang, S., Gong, Q., Wu, Q., Li, F., Lu, Y., and Shi, J. (2014). Alkaloids Enriched Extract from *Dendrobium Nobile* Lindl. Attenuates Tau Protein Hyperphosphorylation and Apoptosis Induced by Lipopolysaccharide in Rat Brain. *Phytomedicine* 21, 712–716. doi:10.1016/j.phymed.2013.10.026
- Yuan, Y., Yu, M., Jia, Z., Song, X., Liang, Y., and Zhang, J. (2018). Analysis of Dendrobium Huoshanense Transcriptome Unveils Putative Genes Associated with Active Ingredients Synthesis. BMC Genomics 19, 978. doi:10.1186/s12864-018-5305-6
- Zhang, A. L., Yu, M., Xu, H. H., and Si, J. P. (2013). Constituents of *Dendrobium Devonianum* and Their Antioxidant Activity. *Zhongguo Zhong Yao Za Zhi* 38, 844–847.
- Zhang, C., Liu, S. J., Yang, L., Yuan, M. Y., Li, J. Y., Hou, B., et al. (2017). Sesquiterpene Amino Ether and Cytotoxic Phenols from *Dendrobium Wardianum* Warner. *Fitoterapia* 122, 76–79. doi:10.1016/j.fitote.2017. 08.015
- Zhou, J., Zhang, Y., Li, S., Zhou, Q., Lu, F., Shi, J., et al. (2020). Dendrobium Nobile Lindl. Alkaloids-Mediated Protection against CCl<sub>4</sub>-Induced Liver Mitochondrial Oxidative Damage Is Dependent on the Activation of Nrf2 Signaling Pathway. Biomed. Pharmcother. 129, 100351. doi:10.1016/j.biopha. 2020.110351
- Zhu, G., J. Z., Wood, J., and Wood, H. (2009). Flora of China. Beijing, China: Science Press, 367–397.

**Conflict of Interest:** The authors declare that the research was conducted in the absence of any commercial or financial relationships that could be construed as a potential conflict of interest.

Copyright © 2021 Mou, Zhao, Ye, Shi, Kennelly, Chen and Zhao. This is an openaccess article distributed under the terms of the Creative Commons Attribution License (CC BY). The use, distribution or reproduction in other forums is permitted, provided the original author(s) and the copyright owner(s) are credited and that the original publication in this journal is cited, in accordance with accepted academic practice. No use, distribution or reproduction is permitted which does not comply with these terms.