



The Relationship Between (sub) national Identity, Citizenship Conceptions, and Perceived Ethnic Threat in Flanders and Wallonia for the Period 1995–2020: A Measurement Invariance Testing Strategy

Jaak Billiet¹, Cecil Meeusen^{1*} and Koen Abts^{1,2}

¹Institute for Social and Political Opinion Research, Centre for Sociological Research, Leuven, Belgium, ²Department of Sociology, Tilburg School of Social and Behavioral Sciences, Tilburg University, Tilburg, Netherlands

This article examines the relationship between (sub)national identity and attitudes towards immigrants in the multinational context of Belgium. We extend our previous studies by analysing a longer time period (1995-2020) and by making a strong case for the idea that measurement invariance testing and theoretical meaningfulness are closely intertwined. To examine whether and how the relationship between (sub)national identity and perceived ethnic threat has changed over time and between regions, we first test for metric invariance of the latent concepts. Using data from the Belgian National Election Studies, we illustrate that evaluating invariance of measurements is a necessary condition for comparative research, but also that measurement equivalence testing should be considered as an empirical guide showing researchers where substantial conclusions should potentially be revisited and theoretical validity rethought. Next, we verify whether the relationship between (sub)national identity and perceptions of ethnic threat across subnational units can be attributed to different conceptions of community membership -in terms of ethnic and/or civic citizenship conceptions- in Flanders and Wallonia. While we expected that a strong identification with Flanders would primarily be related to an ethnic citizenship representation, and as a result, stronger feelings of threat towards immigrants; we expected that a strong identification with Wallonia would primarily be related to a civic representation of the nation and therefore lower feelings of threat. Thanks to our thorough invariance testing strategy, the conceptualisation and measurement of (sub)national identity had to be adjusted in Wallonia, and the hypotheses had to be qualified.

OPEN ACCESS

Edited by:

Katharina Meitinger, Utrecht University, Netherlands

Reviewed by:

Lorien Jasny, University of Exeter, United Kingdom Régis Dandoy, Universidad San Francisco de Quito, Ecuador

*Correspondence:

Cecil Meeusen cecil.meeusen@kuleuven.be

Received: 05 March 2021 Accepted: 01 September 2021 Published: 07 October 2021

Citation

Billiet J, Meeusen C and Abts K (2021)
The Relationship Between (sub)
national Identity, Citizenship
Conceptions, and Perceived Ethnic
Threat in Flanders and Wallonia for the
Period 1995–2020: A Measurement
Invariance Testing Strategy.
Front. Polit. Sci. 3:676551.
doi: 10.3389/fpos.2021.676551

Keywords: measurement invariance, citizenship conception, subnational identity, perceived ethnic threat, Belgium and the subnational identity and the subnational identity and the subnational identity and the subnational identity are subnational identity.

INTRODUCTION

The occasion of this study is the debate concerning the relationship between (sub)national identity and perceptions of ethnic threat. It is argued that this relationship will vary across national contexts and will differ depending on the definition of national group membership and citizenship (Raijman et al., 2008; Pehrson et al., 2009b). The concept of citizenship defines who (socially and politically)

1

belongs to the nation state and who is entitled to its rights. Citizenship is often categorized as either "ethnic" or "civic" (Brubaker, 1992; Greenfeld, 1992). Ethnic citizenship emphasizes the community of birth and some supposed shared ancestral and cultural homogeneity. It thus defines citizenship on the principle of descent, implying that ethnic status or ancestry determines who is accepted as a full member of the national community and who is not. Civic citizenship is usually interpreted as inclusion according to the principle of adherence to basic liberal values, in particular to legal norms and paying taxes. It defines citizenship in more voluntaristic terms and refers to institutional commitment and participation in society (Pehrson et al., 2009b). Consequently, these two types of citizenship, or social representations of the nation, could underlie different relationships between national identity and perceived ethnic threat (see Billiet et al., 2003).

To test the conditionality of this relationship, Belgium offers an example of a state where people are faced with two competing discourses of nation-building. As such, the case provides an opportunity to examine whether and how (sub)national attachment relates to perceptions of ethnic threat and to what extent that relationship differs across subnational units, more specifically comparing Flemish-speaking Flanders and French-speaking Wallonia. Moreover, the Belgian case allows to investigate whether and how this relationship is dependent on salient conceptions of community membership, embedded in the political cultures of these subnational units, that influence the way people think.

Belgian citizens are not only members of a federal state, they simultaneously are members of subnational units. In Belgium, national identity must be understood in terms of a so-called bipolar identity (Moreno, 1988), meaning a relatively strong identification with the national and/or the subnational identity. The two main subnational entities, Flanders and Wallonia, have acquired a substantial degree of autonomy during the last decades and are characterized by different discourses and representations of the nation. The Flemish identity appears to be associated with the protection of Flemish cultural heritage and language. The Walloon identity, by contrast, is rooted in the social and economic emancipation of the Walloon region and primarily refers to a concept of civic citizenship that celebrates values of diversity, pluralism and tolerance (Van Dam, 1996; Van Ginderachter and Leerssen, 2012; Meeusen et al., 2017). Although the discursive opposition between Flemish ethnic nationalism and Walloon civic regionalism is constructed and overdetermined, the popular claim is that Flanders adheres to a more ethnic exclusionary concept of (sub)national identity,

whereas the Walloon identity is civic and inclusive towards immigrants.

The two opposing nation-building discourses came to loggerheads during the federal elections of 2010, 2014 and 2019. Historically, Flemish nationalism was rooted in the political "right." The populist radical-right party "Vlaams Blok/Belang" incrementally increased its voting share in Flanders from 11.5% in 1991 to 18.7% in 2007. Although the voting share decreased to 5.9% in 2014, the party got a strong electoral revival with 19.1% in 2019. Meanwhile, a new Flemish national party "New Flemish Alliance" (N-VA) emerged, and recorded an impressive electoral growth from 4.8% of the Flemish votes in 2003 to 31.9% in the 2014 elections. Based on its relatively selective and conditional nationalist appeal to cultural assimilation and earned citizenship, as well as its strategy of issue communitarization (Abts et al., 2019), the right-wing N-VA became the largest political party in Belgium as from 2014. In 2019, N-VA recorded 25.6%, resulting in a voting share of about 45% for the two right-wing Flemish nationalist parties. By contrast, the project of regionalism in Wallonia is politically leftist (Billiet et al., 2012) and reluctant to support further regional autonomy, typically justified by concerns about interregional solidarity and disintegration of the Belgian state.

Assuming that differences in political culture in the two regions affect the respective articulation of identity, one could expect that the collective representations of "what a nation is" will differ according to its referent: Belgium, Wallonia or Flanders. Consequently, in the Flemish region, citizens who identify intensely with Flanders will be more likely to perceive a threat from immigrants, while those who intensely identify with Belgium will tend to feel less threatened by the arrival of newcomers, as non-nationalist actors in Flanders portray Belgium explicitly as a civic nation celebrating the values of cultural diversity and intercultural harmony. Conversely, the relationship between attitudes towards immigrants and the (bipolar) national identity variable is expected to be more diffuse in Wallonia, where the representations of the Belgian and Walloon identity contrast less. Only a small minority of the adult French-speaking population feels exclusively Walloon (own calculations based on election studies 1995-2020). Assuming that in Wallonia the civic representation of Belgium is somewhat tainted by the ethnic-cultural views of Flemish nationalism, one could expect that the perception of ethnic threat will tend to coincide with an intense Belgian, rather than Walloon identification (Billiet et al., 2003, pp. 243-244). In other words, in Wallonia we expect a negative relationship between national identity and perceptions of ethnic threat, while in Flanders a positive relationship is anticipated; a different conception of nation-building-whether ethnic or civic-may underlie this reversed correlation.

These theoretical propositions concerning the context dependency of the relationship between national identity and anti-immigrant attitudes were first tested in an empirical analysis of the 1991 Belgian National Election Surveys (Maddens et al., 2000). Using subsequent cross-sections of the general election surveys up to 2007, the propositions were then empirically not rejected (Billiet et al., 2003). These studies indeed show that

 $^{^1\}mathrm{In}$ their study on the measurement of (sub)national identities (Deschouwer et al., 2015), show that Linz (1973) was actually the first author to develop the so-called "Moreno question."

²The third region, Brussels-Capital, is omitted in this study. The situation there is more complex, because the Flemish and Francophone communities have authority over the Flemish and Francophone institutions that develop activities in the domain of personal affairs (culture, education and well-being) in Brussels. This is one of the reasons why Brussels cannot be put on the same footing as the Flemish and Walloon regions.

among the Flemish population, perceptions of ethnic threat are positively related to a stronger identification with Flanders, whereas for Francophone Belgians, perceptions of ethnic threat are negatively associated with a stronger identification with Wallonia (Maddens et al., 2000; Billiet et al., 2003). The Belgian case thus shows that in so-called plurinational states the impact of subnational identification on attitudes toward immigrants may vary across subnational regions of a federal state. The mechanism of exclusion may operate differently in territorial regions that either claim to be a minority nation, show strong separatist tendencies based on ethnic citizenship conceptions, or in which neither of these claims are made. As such, in multinational states regions may have different conceptions of community membership, defining the content of their national identity and therefore also its relationship with anti-immigrant sentiment.

Although very few studies have examined the relationship between subnational identity and anti-immigrant attitudes in plurinational states, similar results were obtained in Spain and Canada (Escandell and Ceobanu, 2010; Bilodeau et al., 2021). In the context of Spain, Escandell and Ceobanu (2010) observed that individuals with a strong regional identification tend to have more negative attitudes towards immigrants compared to those with a dual identification, although the results are significant *only* in the three regions where minority nationalism built on primordial-ethnic elements is strongly politicized, i.e. the Basque Country, Catalonia and Galicia. Those identifying as Basque, Catalan or Galician express more negative attitudes towards immigrants than those identifying as Spaniard, but strong regional identification is not a mechanism of exclusion in the rest of Spain, i.e. all regions without this type of nationalism. A similar pattern can be found in Canada, where Bilodeau et al. (2021) show that strong provincial attachments are associated with significantly less positive attitudes toward immigration, but only in regions claiming a minority status like Quebec (and to a lesser extent in Alberta and Saskatchewan). The authors demonstrate the complexity of the relationship between (sub)national identity and anti-immigrant attitudes in plurinational contexts but at the same time suggest it is linked to how membership to the political community is conceived (Billiet et al., 2003; Raijman et al., 2008; Bilodeau et al., 2021).

In this article, we continue along this line of research by elaborating the study of Billiet et al. (2003), by means of a comparison over time (1995–2020) and between regions (Flanders and Wallonia). We substantially, methodologically and empirically flesh out the relationship between (sub) national identity and attitudes toward immigrants in a multinational context. Given the changed political reality in Belgium in the 2000s and the prominent revival of right-wing nationalist parties in Flanders, the first research goal is to examine whether and how the relationship between (sub)national identity and perceived ethnic threat has changed over time and between regions. This goal raises important questions about the over-time and between-region measurement equivalence of the latent concepts "(sub)national identity" and "perceptions of ethnic threat"; a precondition for the evaluation of structural

relationships between the constructs over time. We show that testing the measurement and conceptual validity are not only necessary conditions for comparative and over-time analysis, but also provide important and substantial empirical insights. Changes in the meaning of the concepts are related to transformations in the socio-political context with which researchers must engage in an interactive interpretative process between data and concepts. Showing the relevance of measurement invariance testing as a process rather than an outcome is one of the central aims of this paper.

As a second goal, we empirically measure and verify whether or not the variability in the relationship between (sub)national identity and perceptions of ethnic threat across subnational units can be attributed to different conceptions of citizenship in Flanders and Wallonia. In particular, we test the mediating role of ethnic and civic citizenship conceptions in the relationship between (sub)national identity and ethnic threat perceptions.

We start by detailing these two research goals in the following subsections. Next, we describe the repeated cross-sections of the Belgian National Election Suvey data and the operationalization of the theoretical concepts. Subsequently, we explain in detail our approach to measurement equivalence and our main conclusions. We end with some considerations and suggestions for the application of measurement equivalence testing.

(SUB)NATIONAL IDENTITY AND PERCEPTIONS OF ETHNIC THREAT: MEASUREMENT EQUIVALENCE, CONCEPT VALIDITY AND STRUCTURAL RELATIONSHIP

In order to investigate whether and how the relationship between (sub)national identity and ethnic threat perceptions differs in Flanders and Wallonia and changes between 1995 and 2020, the two latent concepts must be measured in an equivalent way. As such, we tackle two sub-questions in this part of our study. The first deals with the measurement and conceptual validity: are we measuring the same concepts over time and between regions? Although metric and even scalar invariance were not rejected in our previous research for the 1995-2007 period, there were already some empirical indications that the meaning of the latent variable (sub)national identity started to differ between the two regions (Maddens et al., 2000; Billiet et al., 2003; Billiet et al., 2012; Billiet et al., 2017b). Based on changes in the statistical parameters in the over-time and between-region measurement models, we investigate whether or not it is possible to conclude that in Wallonia the meaning of the latent variable (sub)national identity changed following the 2007 elections. We also examine to what extent any of such changes could be related to fluctuations in the political party system and the electoral landscape in Belgium (for example, the strong appeal of Flemish national parties calling for more independence for Flanders since 2010). In the first part of our study we illustrate how deviations from measurement equivalence may inform about substantial changes in the meaning of concepts that could be related to socio-political transformations.

The second sub-question deals with the *structural relationship* between (sub)national identity and perceptions of ethnic threat between Wallonia and Flanders over time. We highlight that testing for measurement equivalence can give important empirical clues about the way in which structural relationships change over time and how we can interpret these changes sociologically. More specifically, although the measurement of perceived ethnic threat has been very stable over time and between regions (Billiet et al., 2017a), the measurement of the latent variable (sub)national identity has always had lower measurement quality (Billiet et al., 2017b). This doubt of inequivalence in the measurement of (sub)national identity implicitly points to a socio-political reality: while Flanders is characterized by a stronger sub-state nationalism claiming complete political self-determination of ethno-territorial culture within a sovereign state, there is no such subnationalism that relates the cultural and the political community directly to each other in Wallonia. Instead, Wallonia is characterized by regionalism based on a less consolidated cultural identity, but seeking more political autonomy without claiming political sovereignty (Erk and Anderson, 2009; Dodeigne and Niessen, 2019, pp. 5, pp. 191). If nationalism has a different meaning in each of the two regions, this should be detected in the measurement invariance model and could have important repercussions for the substantial conclusions about the structural relationship between perceptions of ethnic threat and (sub)national identity.

In sum, we illustrate that evaluating invariance of measurements is a necessary condition for comparative research, but also that measurement equivalence testing should be considered as an empirical guide showing researchers where substantial conclusions should potentially be revisited and theoretical validity rethought. We use the case of the reversed relationship between perceptions of ethnic threat and (sub) national identity in Belgium to make our point. Accordingly, rather than (solely) focusing on the statistical details of measurement invariance, we illustrate the interplay between measurement and theoretical validity.

THE MEDIATING ROLE OF CITIZENSHIP CONCEPTIONS IN THE RELATIONSHIP BETWEEN (SUB)NATIONAL IDENTITY AND PERCEIVED ETHNIC THREAT

Our second research goal is to empirically investigate the proposition by Billiet (2003) that the reversed relationship between (sub)national identity and perceived ethnic threat in Flanders and in Wallonia is partially accounted for by the different representations of the nation in these regions. Although not empirically verified, the authors suggest that ethnic and civic citizenship conceptions—as individual-level proxy variables for the theoretical concept "representation of the nation" (Guibernau, 2004, pp. 126–127, 133; Smith, 1991, pp.

9–14, 32–33)—may mediate the relationship between (sub) national identity and perceived ethnic threat.

In general, the assumption is that the relationship between (sub)national identity and ethnic threat depends—at least partly—on the particular content and definition of the group identity; that is, how (sub)national groups are defined by their group members (Reicher and Hopkins, 2001). In this regard, Billiet et al. (2003) argue that (sub)national identity is embedded in deeply rooted social-historical representations of national citizenship that link to shared beliefs about who can be regarded as members of the nation and what criteria people need to fulfil to belong to a community of citizens (see also Pehrson et al., 2009a; Meeus et al., 2010). Since these specific citizenship discourses are linked to (sub) national identities, people who strongly identify with a particular identity are more likely to "adopt the attached dominant discourse, and bring their attitudes (e.g., towards immigrants) in line with this dominant discourse" (Duriez et al., 2013, p. 457). This so-called 'social representation model' thus assumes that the relationship between (sub) national identity and perceived ethnic threat depends on the in-group norms and the citizenship representation attached to a particular (sub)national identity. Accordingly, we expect that the relationship between (sub)national identity and perceived ethnic threat is likely to be mediated by these citizenship representations, and will depend on their content; being either ethnic or civic.

To recapitulate, ethnic citizenship representations assume that citizenship is based on ancestry and kinship, and is restricted to those who share a common heritage. As group membership is only attributed to those who are part of the ethnic-cultural group, it is often described as exclusionist towards ethnic minorities. Civic citizenship representations assume that everybody who is legally part of the nation and fulfils their citizenship obligations—including contributing to collective welfare and society—is considered as an ingroup member. Civic citizenship is thus often perceived as inclusive towards immigrants (Billiet et al., 2003; Pehrson et al., 2009a). In the case of Belgium, a multinational state where citizens are faced with two competing projects of nation building, it has been argued that citizenship defined in ethno-cultural terms is the dominant citizenship discourse in Flanders, while Wallonia is portrayed as a civic nation celebrating values of openness and diversity, thus being predominantly characterized by a civic citizenship discourse diversity, thus being predominantly characterized by a civic citizenship discourse (Van Dam, 1996; Billiet et al., 2003; for a critique, see van Ginderachter, 2012). Belgium—where these different discourses thrive in its regions-thus offers an ideal case to test whether the relationship between (sub)national identity and ethnic threat is differently mediated in Flanders and Wallonia by the way in which people define the criteria of citizenship: 1) the more strongly Flemish people identify with Flanders, the more likely they are to adopt an ethnic citizenship representation, and as a result, the more likely they are to feel threatened by ethnic minorities; and 2) the more strongly Walloon people identify with Wallonia, the more likely they are to share a civic

representation of the nation, and the less likely they are to feel threatened.

DATA, MEASUREMENT AND ANALYSIS STRATEGY

Data: 1995–2020 Belgian National Election Studies³

On each occasion since 1991 when a federal parliamentary election was held, survey data was collected in the three Belgian regions (Brussels Capital, Wallonia and Flanders). Participants were selected by means of regionally stratified, two-step, random samples of the 18–85 year old population of Belgian citizens (for more details, see Swyngedouw et al., 2009). The samples were drawn from the National Population Register with equal selection probabilities of the secondary sampling units. Only the samples of Flanders and Wallonia⁴ of 1995, 2003, 2007, 2014, and 2020 were used in the current study, because in these five repeated cross-sections, the constructs of perceived ethnic threat and (sub)national identity were measured in an identical or almost identical way.

The response rates vary according to region and per year. Net response rates⁵ for the Flemish samples are about 64% for 1995, 2003 and 2007; for the Walloon samples these increased from 51% in 1995 to 64% in 2003 and 2007 (Baudewyns et al., 2009; Swyngedouw et al., 2009). The response rates in both regions were substantially lower in the 2014 surveys (48% in Flanders and 34% in Wallonia) and 2020 surveys (39% in Flanders and 26% in Wallonia). Data collection was organized by means of computer-assisted personal interviews (CAPI) (Billiet and Matsuo, 2012, pp. 281) and the sample sizes vary between 1,778 and 1,043 in Flanders, and between 1,041 and 616 in Wallonia. Since our main focus is not the estimation of population parameters but the relationships between latent variables, we decided not to weight the samples for age and education, but to include these as control variables in the structural equation models.

Operationalization and Measurement Perceived Ethnic Threat

From 1995 onwards, perceived ethnic threat (THREAT) was measured by at least eight items, of which four are strictly identically worded and optimally usable for over-time and between-region comparisons. The set includes three negatively worded items and one positively worded item. These four items are metric invariant within Flanders and Wallonia for the whole 1995-2020 period (see also Billiet et al., 2019). In order to be able to control for an agreeing response style (ARS),⁷ an additional positively worded item asking respondents whether they agreed or disagreed with the statement "immigrants who work here contribute to our society" was included. Although this particular item was formulated identically in the surveys up to 2007, and again in 2020, the wording changed somewhat in 2014 (see Supplementary Appendix S1 for the full question wording of the scales). This change in question wording will be paid particular attention to from the viewpoint of invariance measurement.

(Sub)National Identity

(Sub)National identity (SUB_NAT) is operationalized with four indicators. The first is a four-point scale based on two questions about the first and second territorial identification preferred by the respondent: Flemish/Walloon (score 4), Belgium (score 1) and intermediate positions (score 2-3) (vw_ID). The second indicator is the so-called Moreno question (Linz, 1973; Moreno, 1988) about exclusive or dual identity, where low values express exclusive identification with Belgium and high values exclusive identification with Flanders/Wallonia (EXCLU_VW). The next variable (DECIDE) is an eleven-point scale, with scores depending on the degree to which the respondent agrees that the federal level (the Belgian state) should decide everything (lower scores), or the degree to which the respondent endorses the opposite view; that Flanders/Wallonia should decide (higher scores). The last item (INDEPNT) is measured by five ordered categories where respondents had to mark their preference with regard to the Belgian constitutional state structure, ranging from "the unitary Belgian state should be restored" (score 1), to "splitting up Belgium into two separate states" (score 5). The response scales are shown in Supplementary Appendix S1.

Citizenship Conceptions

The varying results regarding the relationship between (sub)national identity and perceived ethnic threat in Flanders and Wallonia are often explained by referring to differences in the social representations of the nation. In the current study, citizenship conceptions are measured by a set of seven indicators that are expected to assess both ethnic and civic dimensions of citizenship (see **Supplementary Appendix S1** for the full question wording).

³The surveys were organized by the Institute for Social and Political Opinion Research at the universities of Leuven (ISPO) and Louvain-La-Neuve (PIOP) between 1991 and 2010, by ISPO and a team at the university of Liège (CLEO) in 2014 and by ISPO in 2020.

⁴The main reason for not including the Brussels region is the lack of data quality of the samples from Brussels and the fact that purposive oversampling in the Brussels region was not carried out in 2014. Purposive oversampling was also not carried out in the German speaking communalities of the Walloon region. Consequently, only a handful of sample units were located in the German speaking community. These were excluded in the current study.

⁵The net response rate takes only usable addresses into account and therefore excludes respondents who were deceased, did not have sufficient knowledge of the language, were ill or disabled, were not allowed to vote, had moved, did not have a traceable address or had a non-existent address (Swyngedouw et al., 2009, pp. 19). ⁶The low response rates of the 2020 cross-section is partly caused by data collection during the COVID-pandemic of 2020. Because of the nation-wide first lockdown in March 2020, on-going data collection was postponed. After its restart in the summer of 2020, the data collection had to be shut down completely in the second lockdown of November 2020 (Meuleman et al., 2020).

⁷The way in which ARS is measured as a latent variable behind one (or more) sets of content Likert type agree-disagree items is extensively discussed in Billiet and McClendon (2000). This paper models a common ARS factor behind two balanced sets of indicators that measure two latent concepts. The ARS factor is modelled as an additional factor with identical slopes for the latent concepts (see also Welkenhuyzen-Gybels et al., 2003, pp. 705–710).

Respondents were asked to indicate how important certain characteristics are in terms of becoming a full Belgian or Flemish/Walloon citizen. Ethnic citizenship is measured by two items related to descent and ancestry (a person should be born in the country; a person should have ancestors born in the country) as well as two items referring to cultural assimilation (a person should fully assimilate to Western culture; and a person needs to know the history, tradition and customs of the country). Civic citizenship is measured by two items referring to contributions people are supposed to make to the country (a person needs to contribute to society and the economy; and a person needs to be able to stand on their own feet financially). The measurement model is presented in the empirical section. Since the direct measurements of civic and ethnic citizenship conceptions were only included in the 2014 and 2020 Belgian National Election Survey, we only test the mediation model on the 2014 and 2020 cross-sections.9

Invariance Testing Strategy

Our selection strategy for the invariance testing and measurement model was guided by three considerations: an epistemological viewpoint concerning the drive of researchers to obtain invariant measures at all costs; the aim of analysing the structural relationships between the latent variables; and prior knowledge derived from previous studies (e.g., Maddens et al., 2000; Billiet et al., 2003; Billiet et al., 2012; Billiet et al., 2017a; Billiet et al., 2017b) about the concepts measured on several occasions between 1995 and 2020. In order to improve the transparency of our approach to invariance testing, we discuss these considerations and their consequences for the choices made in the following sections.

1) The drive to demonstrate measurement invariance at any costs. In order to meaningfully compare constructs in samples from different populations, researchers try to demonstrate that items are interpreted in a similar way and that constructs are represented on the same measurement scale (see Byrne and Van de Vijver, 2010). Measurement invariance is an important presumption in survey research with samples from different cultural groups or different periods over time. Several levels of measurement invariance are distinguished: configural, metric and scalar.¹⁰ The required level of measurement invariance depends on the purpose for which the constructs will be used in the analyses (for example, to compare structural relations and/ or latent means between samples). Since violations of the equivalence assumption are often detected (Meuleman and Schlüter, 2018), a number of studies have been devoted to strategies to analyse the constructs, even in the case of non-

⁹Given the ordinal nature of our variables and items, we used a polychoric correlation matrix for the estimation of our models (see Jöreskog, 1990).

invariant measured indicators. Widely accepted strategies include changing the scope of the concepts used by reducing the number indicators of the measured variables, re-grouping or excluding some population samples, or allowing less strict criteria by relaxing the conditions for obtaining "partial" invariance (Davidov et al., 2012; Cieciuch et al., 2018).

In our approach, non-equivalence is not something that should be avoided at all costs but instead offers an opportunity to obtain more, and potentially better, insights into substantial evolutions and differences between cultures. This basic philosophy of our methodology is in line with other approaches that try to achieve trustworthy estimates of latent means in the presence of a number of non-invariant indicators (see Asparouhov and Muthén, 2014) and that try to explain non-invariance by finding out why invariance is absent (Cieciuch et al., 2018) or how sensitive the theoretically expected relations between the measured constructs are to modifications in the model parameters (Oberski, 2018). In our model selection strategy, the understanding of non-invariance is achieved by a careful inspection of the modification indices that provide information about local indications of non-invariance, in combination with thorough knowledge of and experience with question wording effects in surveys (see Billiet and Matsuo, 2012). For example, in some cases, high modification indices were observed in slope parameters and residual co-variances that on theoretical grounds were expected to be zero. However, experience with question wording effects enabled us to understand why the modification indices were high. This approach is highly informative, not only with regard to statistical invariance, but particularly with regard to empirical insights into the substantive research question. Our account in the consequences of a change in the wording of the "contribute" item (CONTRIBUTE) as indicator of "perceptions of ethnic threat" illustrates this convincingly.

2) The aim of analysis. Given the substantial questions we aim to answer about the relationship between perceptions of ethnic threat and (sub)national identity over time, our first objective is to test whether the respondents in the 10 samples (five samples each in Wallonia and Flanders) attach the same meaning to the items; that is, metric¹¹ invariance over time in the ten samples. Metric invariance is obtained when the slope parameters of each indicator of a construct (or latent variable) are identical between

¹⁰Configural invariance indicates that the same indictors measure the same theoretical constructs across groups or time points. Metric invariance is more restrictive. It indicates that respondents interpret the intervals on the response scale in a similar way across groups and/or time points, and it requires the corresponding slopes of the indicators with the latent variable to be identical. Scalar invariance is the most restrictive level of invariance with continuous latent variable indicators. It requires that the intercepts of each indicator are the same across groups and/or time points (Davidov et al., 2018, p. 158).

¹¹In previous studies on perceptions of ethnic threat in Flanders and Wallonia it was found that the latent variable "perceived ethnic threat," measured with the four mentioned indicators, was scalar invariant (e.g., Billiet et al., 2017b; Swyngedouw et al., 2021). Scalar invariance was required for these studies, as they examined the evolution of ethnic threat over time and between regions by comparing the latent means. In the current study, scalar invariance was explored for the set of five indicators (adding the positively worded indicator "Contribute" to the scale). Scalar invariance was not confirmed in either the Flemish or the Walloon samples. However, partial scalar invariance over time and between regions was realized. For the purpose of our study, we focus on metric invariance over time within each region. Nevertheless, the exploration of the over-time, between-regions scalar model offered additional insights. This is in line with the logic of our approach: insights obtained through the testing strategy itself are, in combination with theoretical knowledge, helpful for model selection.

the samples (Cheung and Rensvold, 1999). Slope regression coefficients for the indicators (response variables) reflect the relationship between the indicators and the latent predictor variable.

Less evident are the decisions about *which* samples or groups the slope parameters should be constrained to be invariant, and what type of standardization is most relevant. Equality constraints could be set to all corresponding parameters according to samples and regions, between all samples within each region, or between the two regions within each survey wave. Based on previous research findings, and since we expected deviations between the two regions, we preferred to start with a model *without* constraints between the regions. This means that the loadings over time are only constrained *within* each of the two regions.

3) Knowledge derived from past studies. Given our prior knowledge about the measurements (Maddens et al., 2000; Billiet et al., 2017a), we utilize a so-called top-down approach for invariance testing. While a bottom-up approach starts with a (nearly) completely unconstrained model and constrains additional parameters one step at a time so as to be identical with the previous ones, top-down invariance testing starts with a model in which all corresponding factor loadings (slope parameters) are constrained to be equal between the selected five samples within each region. Subsequently, step-by-step parameters for which the equality constraints are unacceptable according to modification indices¹² (MIs) are freely estimated.

In sum, it is specific to our metric invariance testing approach that it is not only guided by the measurement properties of the numeric parameters, but also by the theoretical meaningfulness of the parameters and the methodological insights obtained by changes in the wording of some indicators. For example, we were more eager to estimate a residual covariance (that is, not setting it to zero) with a theoretical meaning or question wording logic than to accept an unexpected cross-loading of a particular indicator on the latent concept that was not intended. This is an illustration of the basic philosophy that conceptual (or theoretical) validity and measurement validity belong together (Billiet, 2016).

EMPIRICAL RESULTS

The reporting of our results is guided by the following central research questions:

1) The measurement and conceptual validity of "perceptions of ethnic threat" and "(sub)national identity" are we measuring the same concepts over time and between regions? To answer this research question we performed metric invariance testing over time within regions, controlling for ARS, making use of

¹²These are modifications that substantially alter the slopes or estimated correlations between the latent variables.

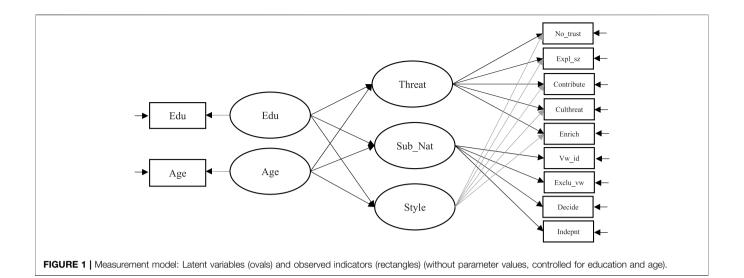
- all five cross-sections of the Belgian National Election Study (1995–2020);
- 2) The structural relationship between (sub)national identity and ethnic threat perceptions in Wallonia and Flanders: how are both concepts related and does the relationship change over time within the regions? Based on the measurement model from part 1, we estimated the structural relationship between the concepts over time (1995–2020), controlling for ARS, age and education;
- 3) The mediation between (sub)national identity and perceptions of ethnic threat via citizenship conceptions: do ethnic and civic citizenship conceptions (partially) account for the variability in the relationship between ethnic threat and identity? To answer this more substantial research question, we only used the 2014 and 2020 cross-sections and combined metric invariance testing for the constructs with a structural equation model in both regions.

Measurement Model: Are (sub)national Identity and Perceived Ethnic Threat Equivalently Measured in Flanders and Wallonia in the Period 1995-2020?

The first research question deals with the comparability of perceptions of ethnic threat (THREAT) and (sub)national identity (SUB_NAT) over time and between regions. Figure 1 provides a visual representation of the measurement model. We tested whether or not the direction and size of the relationships between the indicators and the latent variables are as expected, and whether there are changes over time within the regions. However, because of our theoretical and historical insights into the political development of Belgium, we preferred to use separate tests within each region. Based on this approach, subtle but important and theoretically meaningful differences between the slope parameters within each region could be detected.

In the Flemish samples over time, the metric invariant measurement model showed an acceptable fit with the data: Chi-square = 896.71; df = 213; RMSEA = 0.052; SRMR = 0.043; CFI = 0.961. This means that the corresponding slopes (factor loadings) are identical in the observed period over the five Flemish samples. Hence, a comparison of the correlations between perceptions of ethnic threat (THREAT) and (sub) national identity (SUB_NAT) over time is warranted. Although according to conventional practice this is an acceptable model (Hu and Bentler, 1999), it could be substantially improved by freely estimating one additional parameter, namely the third indicator (CONTRIBUTE) of perceived ethnic threat in 2014 (a drop in the Chi-square value of 69.49 units for a loss of one degree of freedom is a significant improvement with p < 0.001). In the 2014 sample, the estimate of the item's slope parameter was considerably lower compared to the other cross-sections. This

¹³For the meaning of the fit indices, see West et al. (2012).



was precisely what we could expect because of the substantial change in the wording of the survey item in 2014 compared with the previous waves: a shift from "Immigrants contribute to the welfare of our country" in 1995–2007 and 2020 to "Immigrants who work here contribute to affordable pensions" in the 2014 survey has not only affected the response distribution of that item (systematically more respondents endorsed the 2014 item) but also the slope parameter that expresses the contribution of the item to the variance of the measured latent variable. The relevant parameters of this metric invariant model are presented in the first part of **Table 1** (Flanders). As expected, the slope parameters of the ASR factor are substantially lower than those of the content factors, but the variances are significantly different from zero.

As in Flanders, an acceptable metric invariant model for the Walloon samples was also obtained after freeing one slope parameter in the 2014 sample. Compared with the full metric invariance model, freeing the parameter of the CONTRIBUTE indicator in the 2014 sample resulted in a drop of 35.59 Chi-square units.14 This means that the effect of the change in question wording in the model parameters in 2014 is French-speaking and Dutch-speaking similar among respondents (see Table 1 for the parameter estimates). In general, the slope parameters of (sub)national identity are much lower in the Walloon sample compared to the Flemish samples. Further exploration of the modification indices revealed that the model fit might be considerably improved by freely estimating the residual covariances between the two items that strictly deal with identity (VW_ID and EXCLU_VW). Following our invariance testing strategy, relaxing residual covariances is only acceptable when clear theoretical considerations apply. In our case, the two indicators involved clearly share an additional source of variation not covered by the other indicators of the latent variable (sub)

national identity. The model with freely estimated residual covariances between the two identity items in the five Walloon samples showed a decrease of Chi-square value of 142.43 units for 5 degrees of freedom.

At this point, three considerations persuaded us to reconsider the conceptualisation of (sub)nationalism in Wallonia: the indications of lower measurement quality of (sub)national identity in the Walloon samples; the non-zero residual covariance between the two identity indicators; and, last but not least, the theoretical argument that the concept of (sub) nationalism in Wallonia is substantially different compared to Flanders and rather characterized by regionalism than subnationalism (Van Ginderachter, 2012; Brigevich, 2016; Meeusen et al., 2017; Moscovitz, 2020).

The insights derived from the measurement invariance testing and theoretical reflections suggest that the four items of the originally conceptualized (sub)national identity latent variable SUB_NAT actually refer to two different concepts instead of one common concept. The item that taps primordial (sub)national identity (VW_ID) and the item about the exclusiveness of the (sub) national feelings (EXCLU_VW) point to an expressive dimension of (sub)national consciousness and ethno-territorial identification (in Tables referred to as "TERR_ID"). The two other items refer to an instrumental dimension of the Belgian state reform process: more autonomy for the regions, and a shift in decision-making powers from the federal state to the regions. We therefore name this sub-factor "support for state reform" (STA_RE).

This alternative model with two subfactors for (sub)national identity in Wallonia showed good fit: Chi-square = 439.59; df = 188; RMSEA = 0.043; SRMR = 0.050; CFI = 0.972. As one can see in **Table 2**, the slope parameters of the model with two latent subfactors are evidently higher than in the original model with the single (sub)national identity scale. Although higher slopes may indicate higher measurement quality, this does not necessarily mean higher theoretical (conceptual) validity (Billiet, 2016). In order to make any conclusions about the superiority of the alternative conceptualization and measurement, it is necessary to consider not only the quality of the measurement part, but also

¹⁴One should notice that the sample sizes are systematical lower in the Walloon samples.

National Identity and Perceived Threat

TABLE 1 | Measurement model: Within-group standardized solution of over-time metric invariant model for perceptions of ethnic threat (THREAT) and (sub)national identity (SUB_NAT) in Flanders and Wallonia.

Predictors (β's)	1995	1995 Flanders (N = 1,778)			2003 Flanders (N = 1,062)			2007 Flanders (N = 1,080)			2014 Flanders (N = 1,127)			2020 Flanders (N = 937)		
	Threat	Sub_Nat	Style ^a	Threat	Sub_Nat	Style										
No_trust (-)	0.758		0.224	0.766		0.155	0.768		0.150	0.756		0.263	0.800		0.269	
Expl_sz (-)	0.828		0.224	0.837		0.155	0.839		0.150	0.826		0.263	0.875		0.269	
Contribute (+)	-0.730		0.224	-0.739		0.155	-0.740		0.150	-0.397		0.263	-0.771		0.269	
Culthreat (-)	0.782		0.224	0.760		0.155	0.792		0.150	0.779		0.263	0.826		0.269	
Enrich (+)	-0.693		0.224	-0.700		0.155	-0.702		0.150	-0.691		0.263	-0.732		0.269	
Vw_id		0.795			0.712			0.738			0.726			0.755		
Exclu_vw		0.805			0.721			0.747			0.735			0.764		
Indepnt		0.822			0736			0.762			0.750			0.780		
Decide		0.638			0.571			0.591			0.582			0.605		
Correlations (cr)		Threat			Threat			Threat			Threat			Threat		
SUB NAT		0.18 (6.46)			0.11 (3.40)			0.33 (9.51)			0.23 (6.57)			0.38 (10.72)		

Predictors (β's)	1995 Wallonia (N = 1,041)			2003 Wallonia (N = 631)			2007 Wallonia (N = 736)			2014 Wallonia (N = 675)			2020 Wallonia (N = 543)		
	Threat	Sub_Nat	Style ^a	Threat	Sub_Nat	Style ^a	Threat	Sub_Nat	Style ^a	Threat	Sub_Nat	Style ^a	Threat	Sub_Nat	Style ^a
No_trust (-)	0.774		0.178	0.733		0.185	0.722		0.126	0.744		0.316	0.756		0.241
Expl_sz (-)	0.816		0.178	0.773		0.185	0.761		0.126	0.784		0.316	0.797		0.241
Contribute (+)	-0.754		0.178	-0.714		0.185	-0.703		0.126	-0.403		0.316	-0.736		0.241
Culthreat (+)	0.813		0.178	0.770		0.185	0.758		0.126	0.781		0.316	0.794		0.241
Enrich	-0.765		0.178	-0.724		0.185	-0.713		0.126	-0.735		0.316	-0.747		0.241
Vw_id		0.660			0.656			0.557			0.464			0.648	
Exclu_vw		0.609			0.606			0.531			0.429			0.599	
Indepnt		0.588			0.585			0.513			0.414			0.578	
Decide		0.550			0.547			0.479			0.387			0.540	
Correlations (cr)		Threat			Threat			Threat			Threat			Threat	
SUB_NAT		- 0.12 (-2.86)			-0.07 (-1.31)			-0.08 (-1.87)			-0.02 (-0.41)			-0.00 (-0.09)	

Overall fit statistics Flanders: Chi-square = 827.22; df = 212; RMSEA = 0.049; SMRM = 0.043; CFI = 0.965. Overall fit statistics Wallonia: Chi-square = 728.55; df = 212; RMSEA = 0.057; SMRM = 0.080; CFI = 0.940 all fixed to be equal. cr = Critial Ratio = Unstandardized parameter/SE (controlled for age and education). In bold if these are significant at 0.05 alpha level.

National Identity and Perceived Threat

TABLE 2 | Measurement model: Within group standardized solutions of over-time metric invariant model for perceptions of ethnic threat (THREAT), territorial identity (TERR_ID), and attitudes toward state reform (STA_RE) in Wallonia.

Predictors (β's)		1995 Wallonia (N	= 1041)		2003 Wallonia (N = 631)				2007 Wallonia (N = 736)			
	Threat	Terr_ld	Sta_Re	Style*	Threat	Terr_ld	Sta_Re	Style*	Threat	Terr_ld	Sta_Re	Style*
Distrust (-)	0.788			0.171	0.766			0.173	0.731			0.126
Exploit sz (-)	0.825			0.171	0.802			0.173	0.766			0.126
Contribute (+)	-0.760			0.171	-0.719			0.173	-0.706			0.126
Cult_threat (-)	0.830			0.171	0.807			0.173	0.770			0.126
Enrich (+)	-0.761			0.171	-0.746			0.173	-0.711			0.126
Vw_ld		0.711				0.697				0.704		
Exclu_id		0.640				0.626				0.633		
Decide			0.637				0.697				0.576	
Independent			0.570				0.624				0.516	
Correlations (cr)	Threat	Terr_ld			Threat	Terr_ld			Threat	Terr_ld		
Terr_ld	-0.01 (-0.21)	_			0.17 (2.78)	_			-0.04 (0.66)	_		
Sta_Re	- 0.21 (-4.38)	0.73 (10.32)			- 0.28 (-4.80)	0.55 (6.14)			- 0.10 (-2.00)	0.46 (5.67)		

Predictors (β's)		2014 Wallonia (A	<i>l</i> = 675)		2020 Wallonia (N = 543)						
	Threat	Terr_ld	Sta_Re	Style*	Threat	Terr_ld	Sta_Re	Style*			
Distrust (-)	0.755			0.299	0.761			0.229			
Exploit sz (-)	0.791			0.299	0.797			0.229			
Contribute (+)	-0.409			0.299	-0.734			0.229			
Cult_threat (-)	0.766			0.299	0.802			0.229			
Enrich (+)	-0.735			0.299	-0.740			0.229			
Vw_ld		0.601				0.782					
Exclu_id		0.541				0.703					
Decide			0.535				0.580				
Independent			0.479				0.519				
Correlations (cr) Terr_ld	Threat 0.09 (1.61)	Terr_ld			Threat 0.04 (0.66)	Terr_ld					
Sta_Re	-0.10 (-1.72)	0.20 (2.25)			-0.07 (-1.29)	0.58 (6.06)					

Notes. Cr = critical ratio = Unstandardized parameter/SE (controlled for age and education). In bold if these are significant at 0.05 alpha level. Overall fit statistics: Chi-square = 436.59; df = 188; RMSEA = 0.043; SRMR = 0.055; CFI = 0.972.
*All fixed to be equal.

the relationships in the structural part of the models: are the size and direction of the correlations between the latent variables theoretically as expected? Moreover, theoretical reflections on the meaning of the concepts are required.

Although this alternative model was also acceptable in Flanders, 15 we decided not to adopt this model in Flanders because the correlations between the two latent variables territorial identity (TERR_ID) and support for state reform (STAT_RE) were all positive and larger than 0.73, up to 0.84 in 1995 and 0.80 in 2020. Moreover, as opposed to Wallonia, in the Flemish samples the correlations between these two identity subfactors and perceived ethnic threat are all very similar in size within the time samples. The choice to use a different conceptual model for Wallonia compared to Flanders is, as already argued, in line with the suggestion that national identity in Wallonia points more to regionalism than to subnationalism. On the one hand, Flemish identity has become a consolidated national identity, mirrored in robust and unified institutions, strong support for state reform, and a Flemish nationalism that relates the cultural and political community directly. As a consequence, ethno-territorial identity is strongly related to the political claim of sovereignty—rendering the boundaries of the nation congruent with those of its governance unit. On the other hand, the Walloon identity has remained a kind of light regional identity (De Winter, 2007; see also Moscovitz, 2020: 15), seeking decentralization—or even federalism-but not the total self-determination of a sovereign state. Accordingly, the Walloon identity is less politically mobilized around a communitarian division and less connected to strong claims for state reform. In Wallonia, the majority of the population is satisfied with the status quo, or would prefer the Belgian federal state to have more power, making state reform issues less salient in the region.

We should add some final remarks about the latent variable STYLE, capturing the agreeing response style. When (quasi) balanced sets of Likert items are used as indicators for latent variables, ARS should be modelled. Otherwise, exploratory factor analysis could potentially find one factor for the positively worded items and another for the negatively worded ones, for overruling the content factors (Billiet and McClendon, 2000). The slopes of the indicators of the STYLE factor and the structural relationships with the latent content factors were fixed to zero since it is presumed that response style is independent from content (see Billiet and McClendon, 2000). When there were indications that one or another slope was not identical with the

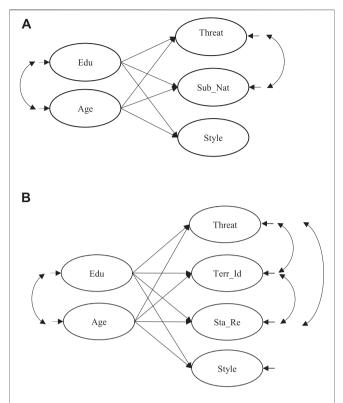


FIGURE 2 | (A) Structural model for Flanders and Wallonia (one-factor solution for national identity) (see **Table 1**). (B) Structural model for Wallonia (two-factor solution for national identity) (see **Table 2**).

other response style slopes within a sample, these were relaxed. Due to the change in the wording of the CONTRIBUTE item in 2014, STYLE could not be measured as reliably as we would have preferred. Because a substantive proportion (about 20%) of the respondents who endorsed the positively worded CONTRIBUTE item also endorsed the negatively worded EXPL_SZ OR CULTHREAT items in the set, the slope of the indicator CONTRIBUTE of THREAT was considerably lower in 2014 than in previous samples. Moreover, all the estimated slopes of the STYLE variable were much higher than in previous cross-sections. As a consequence, STYLE could have been affected by some invalidity in 2014, because in that year it captured a mixture of "yes" answers and a moderate attitude towards immigrants.

Structural Model: The Relationship Between (sub)national Identity and Perceived Ethnic Threat Over Time

The second objective is to investigate how (sub)national identity and ethnic threat are related in each region, and whether or not this relationship has changed over time (see Figures 2A,B). Age and education level are included as control variables, but they may also provide information about the construct validity of the core concepts. The structural relationships are presented in Table 1 (Flanders), in Table 2 (Wallonia), and in Supplementary Appendix S2 (including the control variables and ARS factor).

 $^{^{15}}$ Chi-square = 588.49; df = 188; RMSEA = 0.048; SRMR = 0.032; CFI = 0.977. 16 This indeed happened when the indicators where explored by means of an exploratory factor analysis.

¹⁷This means that there are no reported standard errors. The evaluation of the measured latent ARS is based on the statistics of the latent variable (standard error and critical ratio t-value). These should be different from zero. Otherwise, both the measurement of and the idea of controlling for the structural relations between the content variables is meaningless. The critical ratio (t-values) of the variance of ARS is not significantly different from zero in the 2007 Walloon sample, but differs from zero in the other Walloon samples. The variances of ARS are all significant in the Flemish samples.

Given our prior knowledge and insight into the (historical) sociopolitical context of Belgium, we expected an inverse relationship between perceived ethnic threat and (sub)national identity in Flanders and Wallonia. This expectation was indeed confirmed by the data: the correlations between perceived ethnic threat and (sub)nationalism are positive in the Flemish samples, but weaker in the samples before 2007 (r values between 0.18 and 0.11) compared to the more recent ones (r values between 0.23 and 0.38). This seems to be in contrast to Wallonia, where perceived ethnic threat and (sub)nationalism-measured as one latent variable (Figure 2A and **Table 1**)—are negatively and weakly correlated in 1995 (r = -0.12) and negatively but not statistically significant in the later years. Thus, while a stronger (sub)national identity is related to a stronger perception of ethnic threat in Flanders, the reverse seems to be true in Wallonia, where a stronger (sub)national identity is more likely to coincide with less perceived threat, or is not at all related in more recent cross-sections.

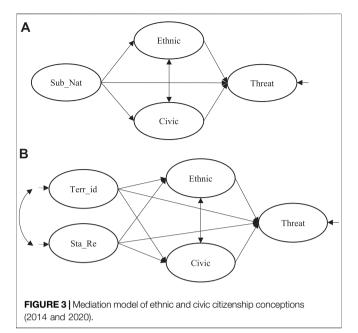
When we consider the relationships in the Walloon model with the two sub-factors of (sub)national identity ("Territorial identity" TERR_ID and "Support for state reform" STA_RE) (Figure 2B and Table 2), we find that the relationship between territorial identity and ethnic threat is not different from zero, except in 2003 where it is weakly positive. We also find that the inverse relationship found in the Walloon samples up to 2007 is largely driven by the state reform dimension. The negative relationship between support for state reform and ethnic threat is not surprizing since Walloon regionalism originates in the political left since the end of the sixties.

In line with other studies (e.g., Huang et al., 2009; Meeusen et al., 2013), we found a negative relationship between education and perceived ethnic threat and age to be (mostly) positively related to threat perceptions (**Supplementary Appendix S2**). In general, the older and the less educated people are, the more likely they are to feel threatened by the presence of immigrants.

With regard to ARS, we expected that lower-educated and older participants are more likely to agree with Likert items regardless of the content (Billiet and McClendon, 2000). The results are ambiguous and cannot reject or confirm these hypotheses in a consistent way across the samples.

Structural Model: The Role of Ethnic and Civic Citizenship Conceptions

Finally, we test whether the relationship between (sub)national identity and ethnic threat is differently mediated by the way people define the criteria of citizenship in Flanders and Wallonia. In terms of the statistical strategy we first tested for the metric invariance of ethnic and civic citizenship, perceptions of ethnic threat and (sub)national identity between 2014 and 2020. Except for the slopes of the CONTRIBUTE item of the ethnic threat scale, the latent scales proved to be invariant between the two time points (see **Supplementary Appendix S3** for the parameters and model fit of this measurement model). Next, we included the latent ethnic and civic citizenship conceptions in the structural equation model as presented in **Figure 3**. The model shows a good fit with the data for Flanders (Chi-square = 329.566; df = 246; RMSEA = 0.038; SRMR = 0.050; CFI = 0.983) and for Wallonia (Chi-square



= 443.246; df = 225; RMSEA = 0.038; SRMR = 0.055; CFI = 0.971) (see **Tables 3**, **4**). In the structural model, we specify ETHNIC and CIVIC so that high values represent stronger endorsement of, respectively, ethnic and civic citizenship conceptions. **Tables 3**, **4** present both the direct and indirect effects of (sub)national identity and citizenship conceptions on perceived ethnic threat.

The results confirm that the more strongly Flemish citizens identify with the subnational identity, the more likely they are to endorse quite strict citizenship conditionality, both in ethnic and civic terms. In Wallonia, neither (sub)national territorial identification nor support for state reform is related to the way people perceive national group membership. This means that the Flemish identity is both more exclusionary (ethnic) and conditional (civic) in content, whereas the Walloon identity is less pronounced in ethnic/civic terms. In Flanders and Wallonia, only the preference concerning ethnic citizenship is positively related to perceived threat, but the relationship might be somewhat stronger in Flanders compared to Wallonia.

In Flanders there is a significant direct relationship between subnational identity and ethnic threat, but also an indirect relationship via conceptions of ethnic citizenship. The mediation by ethnic citizenship preferences is only present in Flanders, not in Wallonia. This suggests that citizens who identify strongly as Flemings generally endorse ethnic citizenship representations to a greater extent, and this involves perceptions of immigrant threat. In Wallonia, there is no mediation of the citizenship preferences.

DISCUSSION AND CONCLUSION

In this study, we have examined the relationship between (sub) national identity and perceived ethnic threat in Belgium. We investigated this relationship across regions (Flanders and Wallonia) and over time (1995–2020), using a stepwise

TABLE 3 | Structural relationships of mediation model for Flanders (standardized parameters in 2014 and 2020 samples).

Flanders 2014	Total	effects on Explanatory v	ariables	Effects on THREAT				
(N = 1,182)	Sub_nat (cr)	Ethnic (cr)	Civic (cr)	Direct (cr)	Indirect (cr)	Total (cr)		
AGE6	0.139 (4.019)	0.206 (5.362)	0.031 (0.686)	-0.012 (-0.310)				
EDUC5	0.162 (4.612)	-0.320 (-9.130)	-0.163 (-3.950)	-0.143 (-3.880)				
SUB_NAT		0.274 (6.694)	0.212 (4.419)	0.086 (2.344)	0.183 (6.192)	0.269 (8.470)		
ETHNIC				0.668 (7.751)				
CIVIC		0.754 (24.120) ^a		0.003 (0.033)				
Flanders 2020 (N = 1,023)	Sub_nat (cr)	Ethnic (cr)	Civic (cr)	Direct (cr)	Indirect (cr)	Total (cr)		
AGE6	0.053 (1.385)	0.157 (3.479)	0.017 (0.361)	0.014 (0.351)				
EDUC5	0.012 (0.331)	-0.339 (-7.599)	-0.218 (-4.684)	-0.218 (-5.286)				
SUB_NAT		0.337 (7.064)	0.279 (6.010)	0.185 (4.396)	0.178 (5.300)	0.363 (11.960)		
ETHNIC				0.579 (5.341)				
CIVIC		0.735 (18.901) ^a		-0.060 (-0.632)				

Structural model is based on metric invariant measurement model presented in **Supplementary Appendix Table S3**. Style is included in the model but not shown. Cr, critical ratio. ^aCorrelation.

TABLE 4 | Structural relationships of mediation model for Wallonia (standardized parameters in 2014 and 2020 samples).

Wallonia 2014	7	Total effects on Ex	planatory variables		Effects on THREAT				
(N = 719)	Terr_ld (cr)	Sta_Re (cr)	Ethinic (cr)	Civic (cr)	Direct (cr)	Indirect (cr)	Total (cr)		
AGE6	-0.002 (-0.031)	0.048 (0.833)	0.206 (3.495)	0.115 (1.900)	0.077 (1.627)				
EDUC5	0.039 (0.667)	0.274 (4.792)	-0.325 (-5.425)	-0.115 (-1.770)	-0.096 (-1.635)				
TER_ID			0.051 (0.572)	-0.042 (-0.437)	0.181 (2.677)	0.017 (0.382)	0.199 (2.870)		
STA_RE	0.274 (2.954) ^a		-0.094 (-0.995)	-0.092 (-0.907)	-0.180 (-2.488)	-0.052 (-1.088)	-0.233 (-3.311)		
ETHNIC					0.441 (3.427)				
CIVIC			0.726 (12.749) ^a		0.122 (1.091)				
Wallonia 2020 (N = 599)	Terr_ld (cr)	Sta_Re (cr)	Ethinic (cr)	Civic (cr)	Direct (cr)	Indirect (cr)	Total (cr)		
AGE6	-0.027 (-0.460)	-0.102 (-1.604)	0.185 (2.616)	0.084 (1.296)	0.082 (1.414)				
EDUC5	-0.181 (-3.216)	0.087 (1.301)	-0.128 (-1.514)	-0.068 (-0.868)	-0.263 (-4.284)				
TER_ID			-0.008 (-0.055)	-0.079 (-0.588)	0.167 (1.774)	-0.001 (-0.017)	0.166 (1.973)		
STA_RE	0.274 (2.954) ^a		-0.060 (-0.423)	-0.077 (-0.596)	-0.143 (-1.516)	-0.027 (-0.400)	-0.170 (-1.961)		
ETHNIC					0.492 (4.026)				
CIVIC			0.685 (13.429) ^a		-0.035 (-0.295)				

Structural model is based on metric invariant measurement model presented in **Supplementary Appendix Table S3**. Style is included in the model but not shown. Cr, critical ratio.
^aCorrelation

approach. In the first step, we investigated whether the main constructs—national or subnational identity and perceived ethnic threat—are metric equivalent and/or conceptually valid over time and across regions. In the second step, we tested how (sub) national identity and perceived ethnic threat are related in Flanders and in Wallonia, and whether this relationship has changed during the last two decades. In the final step, we explored the mediating role of (ethnic and civic) citizenship conceptions in the relationship between (sub)national identity and perceived ethnic threat in Flanders and Wallonia. The main conclusion resulting from our sequential approach is that testing for measurement equivalence and evaluating the conceptual validity of measurements is not only a necessary condition for comparative and over-time analysis, but that it also provides very substantial empirical insights that call for further elaboration and

feedback on theoretical validity. In turn, this may result in adjustment and/or recalibration of the empirical analysis strategy.

Our test for measurement equivalence of national identity and perceived ethnic threat showed that the two latent scales are partially metric equivalent over time, but only for Flanders. For Wallonia, the modification indices indicated that the original concept "national identity," consisting of four items, potentially needed to be re-conceptualized. In particular, among the Walloon population the four items actually referred to two distinct concepts—ethno-territorial identification (cultural dimension/(sub)national belonging) and support for state reform (political dimension/state structure)—instead of one common concept as was the case for Flanders. Since the preferred level of equivalence is closely linked to the research question and the intentions of the study, instead of striving for measurement

equivalence at any cost, we opted to loosen the strict "one-size-fits-all" approach, allowing us to consciously detect potential subtle changes in the opinion structure and to gain more insight into substantial transformations within regions and cultural differences between the regions. In this approach, a thorough inspection of modification indices provides empirical insights that can make a substantive contribution. At the same time, it is up to researchers to interpret these indices and to see whether they are theoretically meaningful. If not, there is no added value in including them just to make the model fit better.

The results derived from testing the measurement invariance allowed us to gain additional insights. First, it appeared that in Flanders and Wallonia, the latent ethnic threat scales were metric equivalent over time, except for one item for which the question wording was changed substantially in the 2014 cross-section. Our results make clear that even a seemingly small change in the wording of one observed indicator can have major consequences for measurement invariance of the latent variable, and thus for comparisons between groups and over time. Although it is often legitimate to adapt the content of items to an evolving social and cultural context and public debate, anyone focusing on longitudinal research should be careful about changing items along the way. This can result in a comparative researcher facing an important trade-off: strict equivalence of the measurement guaranteeing comparison over time, versus partial equivalence in which measurements are adapted to the sociological reality. Second, the MIs suggested that for Wallonia from 2007 onwards, it is better to proceed using two factors for (sub)national identity, where in the past we had assumed a one-factor solution, as used for Flanders. In terms of theoretical validity, the different measurements of (sub)national identity in the two regions are in line with the distinction between (Flemish) nationalism and (Walloon) regionalism. The one-factor model in Flanders refers to the logic of Flemish nationalism that directly relates the cultural community, consolidated in a strong sub-state identity, to an unequivocal claim for political sovereignty and a political project characterized by institutional selfdetermination, or at least a sweeping state reform transferring competences to the regions. The two-factor model in Wallonia points more to regionalism, where the Walloon identity is less culturally consolidated and much less politically mobilized, and is certainly not directly connected to a pronounced political project of sub-state sovereignty and state reform.

The two-factor structure is possibly also due to Walloon public opinion shifting in reaction to drastic changes in the Flemish party system between 2003 and 2014—as the Flemish-nationalist N-VA became the largest party in Flanders with a 27.8% share of the vote—and salient nationalist discourses from 2003 onwards. At the 2010 federal elections, the two political parties that have independence for Flanders or at least co-federalism on their program (Vlaams Belang and N-VA), gained approximately 45% share of the vote in Flanders. The period of the mid-2000s is sometimes even labelled as "the golden age" of Belgian federalism, since the Flemish parties put forward new demands for greater self-rule and autonomy that were firmly opposed by the French-speaking political parties in Wallonia and Brussels (Dodeigne and Niessen, 2019, p. 3). The fear in Walloon public opinion regarding the splitting up of Belgium might be reflected in

the rise of the answering option "Only feel Belgian" in the EXCLU_VW indicator (from 28% in 2007 to 38% in 2014) at the cost of the middle position "Feel both Belgian and Walloon." At the same time, the support for more self-rule autonomy (DECIDE) in Wallonia increased over time. In this sense, the different measurement models detected substantial differences in Flanders and Wallonia, giving insights into the distinct logics of "nation building."

The results only partially support the hypothesis that (sub)national identity and perceived ethnic threat are inversely related in Flanders and Wallonia. In particular, (sub)national (territorial) identification had a direct positive relationship with perceived ethnic threat, both in Flanders and in Wallonia, falsifying the "reverse" thesis that, among Francophone Belgians, a stronger identification with Wallonia would be related to more positive attitudes towards immigrants. Both Flemish and Walloons with a strong territorial attachment to the sub-state are more likely to perceive threat. Compared to studies performed in Spain and Canada (Escandell and Ceobanu, 2010; Bilodeau et al., 2021), this result does not confirm the hypothesis that strong subnational territorial identification affects anti-immigrant attitudes only in regions characterized by minority nationalism. However, for Wallonia, as citizens make a clear distinction between the "cultural community" (ethno-cultural territorial identification) and the "political community" (sub-state sovereignty), it becomes clear that those who support further regional autonomy are more tolerant towards immigrants. This could be related to the historical leftist-i.e., liberal-socialist and anti-clerical-position of the Walloon regionalist movement (Kesteloot, 1993). Thus, while past studies have documented a negative (or zero) effect of subnational identity on ethnic threat in Wallonia, our two-factor model of national identity provides important additional insights and in fact shows a much more complex reality. Where we first thought that subnational identification was negatively correlated with ethnic threat in Wallonia, it actually turns out to be mainly attributed to the effect of support for state reform. These initially reported correlations appeared to be the sum of two opposite relationships for ethno-territorial identification and preferences for sub-state sovereignty. If rigorous measurement invariance testing had not been carried out in the first step, this important insight would not have come to light. Compared to the conclusions made by other scholars for the Spanish and Canadian case (Escandell and Ceobanu, 2010; Bilodeau et al., 2021), our results make clear that the mechanism of exclusion is indeed more pronounced in regions characterized by salient separatist tendencies based on primordial-ethnic referents (i.e. Flanders) as compared to regions without such claims (i.e. Wallonia). Nevertheless, it is not a strong regional identification as such, but the politicization of minority nationalism in primordial-ethnic terms that explains the differential impact on attitudes towards immigrants.

The relationship between national identification and ethnic threat depends on the nature of the citizenship representation linked to the particular subnational identity. For the Flemish case, the relationship with a strong subnational identification is not only intrinsic, but also partly determined by its ethnic content, and thus shaped by the ethnic conceptions of who can belong to the national group. Although our results confirm that the Flemish identity is more ethnic in content, we do not find evidence for the current image of an "ethnic" Flanders as opposed to a "civic" Wallonia, as the intrinsic effect of subnational identification on perceived ethnic

threat in Wallonia is not tempered by conceptions of civic citizenship. It is not the assumed civic nature of the Walloon identity, but instead a left-wing inspired regionalism in Wallonia—calling for further regional autonomy—that is responsible for the inverse relationship between subnational identification and perceived ethnic threat in Flanders and Wallonia often reported in previous research. As a consequence, there is only partial evidence that the differential ethnic-civic content of subnational identity is responsible for the different patterns of perceived ethnic threat in the regions. Our results nuance the assumption of previous studies (Billiet et al., 2003; Raijman et al., 2008; Bilodeau et al., 2021) that variations across subnational units are linked to salient conceptions of community membership in these regions.

One limitation of the current study concerns the conceptual validity of the measurements of (sub)national identity, ethnoterritorial identification, state reform attitude and even ARS. In these cross-sections, only two indicators could be used to measure the theoretical concepts territorial identification and state reform attitude in Wallonia, which is too limited to fully grasp their scope. The core indicator of territorial identity is the Linz-Moreno question, which has been seriously criticized because territorial identifications other than the regional versus national—such as province and local community-compete. However, if we want to compare over time, we are stuck with the items at hand. Future research should develop new measurements and more items to validate the two-factor structure in Wallonia. In addition, it becomes clear that including an agreeing response style factor in a measurement model improves the quality of the concepts, in particular when (quasi)balanced sets of items are used to measure the latent variables (Billiet and McClendon, 2000). Indeed, when exploratory factor analysis of perceived ethnic threat was applied without controlling for ARS, the set of five indicators was split into two factors that are strongly correlated and redundant: one for the three positively worded items and one for the two negatively worded ones.

The central aim of this study was to show that testing for measurement invariance is not only a necessary condition for comparative research, but that it is also a very meaningful exercise in its own right. Taking this step seriously and inspecting deviations from strict invariance can provide important and substantial insights; however, these can only be validated by linking them to contextual input and interpretation.

REFERENCES

- Abts, K., Dalle Mulle, E., and Laermans, R. (2019). Beyond Issue Diversification: N-VA and the Communitarisation of Political, Economic and Cultural Conflicts in Belgium. West Eur. Polit. 42 (4), 848–872. doi:10.1080/ 01402382.2019.1576407
- Asparouhov, T., and Muthén, B. (2014). Multiple-Group Factor Analysis Alignment. Struct. Equation Model. A Multidisciplinary J. 21 (4), 495–508. doi:10.1080/10705511.2014.919210
- Baudewyns, P., Billiet, J., Bol, D., Swyngedouw, M., and Frognier, A. P. (2009). Les Wallons et l'immigration. Une analyse sur la base de l'enquête post-électorale de 2007. (PIOP/ISPO Working Paper).
- Billiet, J., Abts, K., Galle, J., Meuleman, B., and Swyngedouw, M. (2017a). Vijfentwintig jaar onderzoek naar de houding tegenover migranten in België. Verandering en stabiliteit in de periode 1991-2014. Sociologos 38 (1), 3–19.

As is the case with sociological research in general, theory, empirics and statistics should triangulate when evaluating measurement invariance and structural relationships in a meaningful way.

DATA AVAILABILITY STATEMENT

The raw data supporting the conclusion of this article will be made available by the authors, without undue reservation.

ETHICS STATEMENT

The studies involving human participants were reviewed and approved by SMEC - Social and Societal Ethics Committee - KU Leuven. The patients/participants provided their written informed consent to participate in this study.

AUTHOR CONTRIBUTIONS

JB designed the study, identified the relevant theoretical frameworks, analyzed the data and drafted the article. CM designed the study, analyzed the data and modified the first and final draft of the article. KA designed the study, identified the relevant theoretical frameworks and corrected the final draft of the article.

FUNDING

This study was made possible by the support of the KU Leuven Research council (OT/13/30), the National Science Foundation – FWO-Vlaanderen, and the Belgian National Lottery.

SUPPLEMENTARY MATERIAL

The Supplementary Material for this article can be found online at: https://www.frontiersin.org/articles/10.3389/fpos.2021.676551/full#supplementary-material

- Billiet, J. B., and McClendon, M. J. (2000). Modeling Acquiescence in Measurement Models for Two Balanced Sets of Items. Struct. Equation Model. A Multidisciplinary J. 7 (4), 608–628. doi:10.1207/s15328007sem0704_5
- Billiet, J. (2003). "Cross -cultural Equivalence with Structural Equation Modeling," in *Cross-cultural Survey Methods*. Editors J. Harkness, F. van de Vijver, and P. Mohler (New York: Wiley), 247–265.
- Billiet, J., Jaspaert, E., and Swyngedouw, M. (2012). "Diversity in the Relationship between Perceived Ethnic Threat, Islamophobia, and (Sub)national Identity in Belgium: A Combination of Two Approaches," in *Methods, Theories, and Empirical Applications in the Social Sciences. Festschrift for Peter Schmidt.* Editors S. Salzborn, E. Davidov, and J. Reinecke (Wiesbaden: Springer VS), 279–289. doi:10.1007/978-3-531-18898-0_34
- Billiet, J., Maddens, B., and Beerten, R. (2003). National Identity and Attitude toward Foreigners in a Multinational State: A Replication. *Polit. Psychol.* 24 (2), 241–257. doi:10.1111/0162-895x.00327
- Billiet, J., and Matsuo, H. (2012). "Non-response and Measurement Error," in Handbook of Survey Methodology for the Social Sciences. Editor L. Gideon (New York: Springer), 149–178. doi:10.1007/978-1-4614-3876-2_10

- Billiet, J., Meeusen, C., and Abts, K. (2017b). "Does Measurement Equivalence between Groups and over Time Mean that Measured Concepts Have the Same Meaning? the Relation between (Sub)national Consciousness and Perceived Ethnic Threat in Two Belgian Regions 1991-2014," in Paper presented at the ESRA Conference, Lisbon.
- Billiet, J., Meeusen, C., and Meuleman, B. (2019). "Should Cultural Ethnic Threat Be Distinguished from Other Sources of Ethnic Threat? Findings, Surprises, Questions and Uncertainties Raised at Occasion of Repeated Cross-Sections Analysis (1991-2018) on Threat Perceptions in Flanders (BE)," in Paper presented at the ESRA Conference, Zagreb.
- Billiet, J. (2016). "What Does Measurement Mean in a Survey Context?," in *The Sage Handbook of Survey Methodology*. Editors C. Wolf, D. Joye, T. Smith, and Y. Fu (Los Angeles: Sage), 193–209.
- Bilodeau, A., Gagnon, A., White, S. E., Turgeon, L., and Henderson, A. (2021).
 Attitudes toward Ethnocultural Diversity in Multilevel Political Communities:
 Comparing the Effect of National and Subnational Attachments in Canada.
 Publius: J. Federalism 51 (1), 27–53. doi:10.1093/publius/pjaa020
- Brigevich, A. (2016). Eurosceptic Regionalists: Flemish and Walloon Identities Compared. L'Europe en Formation 379 (1), 95–121. doi:10.3917/eufor.379.0095
- Brubaker, R. (1992). Citizenship and Nationhood in France and Germany. Cambridge and London: Harvard University Press.
- Byrne, B. M., and van de vijver, F. J. R. (2010). Testing for Measurement and Structural Equivalence in Large-Scale Cross-Cultural Studies: Addressing the Issue of Nonequivalence. *Int. J. Test.* 10 (2), 107–132. doi:10.1080/ 15305051003637306
- Cheung, G. W., and Rensvold, R. B. (1999). Testing Factorial Invariance across Groups: A Reconceptualization and Proposed New Method. J. Management 25 (1), 1–27. doi:10.1177/014920639902500101
- Cieciuch, J., Davidov, E., and Schmidt, P. (2018). "Alignment Optimization," in Cross-cultural Analysis: Methods and Applications. Editors E. Davidov, P. Schmidt, J. Billiet, and B. Meuleman (New York and London: Routledge), 571–592. doi:10.4324/9781315537078-21
- Davidov, E., Datler, G., Schmidt, P., and Schwartz, S. H. (2018). "Testing the Invariance of Values in the Benelux Countries with the European Social Survey," in Cross-cultural Analysis: Methods and Applications. Editors E. Davidov, P. Schmidt, J. Billiet, and B. Meuleman (New York and London: Routledge), 157–179. doi:10.4324/9781315537078-6
- Davidov, E., Dülmer, H., Schlüter, E., Schmidt, P., and Meuleman, B. (2012). Using a Multilevel Structural Equation Modeling Approach to Explain Cross-Cultural Measurement Noninvariance. J. Cross-Cultural Psychol. 43 (4), 558–575. doi:10.1177/0022022112438397
- De Winter, L. (2007). La recherche sur les identités ethno-territorales en Belgique. Revue Internationale de Politique Comparée 14 (4), 575–595.
- Deschouwer, K., De Winter, L., Dodeigne, J., Reuchamps, M., and Sinardet, D. (2015). "Measuring (Sub)national Identities in Sureys. Some Lessons from Belium," in Paper presented at the conference The State of the Federation, Université de Liège.
- Dodeigne, J., and Niessen, C. (2019). The Flemish Negative Case: Explaining the Prevalence of Regionalist Demands without Request for an independence Referendum. Féderalisme and Régionalisme 19, 16.
- Duriez, B., Reijerse, A., Luyckx, K., Vanbeselaere, N., and Meeus, J. (2013).
 Which National Group Will I Identify Myself with? the Role of Preferred and Perceived Identity Representations. *Nations Natl.* 19 (3), 456–474. doi:10.1111/nana.12004
- Erk, J., and Anderson, L. (2009). The Paradox of Federalism: Does Self-Rule Accommodate or Exacerbate Ethnic Divisions?. Reg. Fed. Stud. 19 (2), 191–202. doi:10.1080/13597560902753388
- Escandell, X., and Ceobanu, A. M. (2010). Nationalisms and Anti-immigrant Sentiment in Spain. South Eur. Soc. Polit. 15 (2), 157–179. doi:10.1080/ 13608740903374486
- Greenfeld, L. (1992). Nationalism: Five Roads to Modernity. Cambridge: Harvard University Press.
- Guibernau, M. (2004). Anthony D. Smith on Nations and National Identity: A Critical Assessment. Nations and Nationalism 10 (1-2), 125–141. doi:10.1111/ j.1354-5078.2004.00159.x
- Hu, L. t., and Bentler, P. M. (1999). Cutoff Criteria for Fit Indexes in Covariance Structure Analysis: Conventional Criteria versus New Alternatives. Struct.

- Equation Model. A Multidisciplinary J. 6 (1), 1–55. doi:10.1080/10705519909540118
- Huang, J., Maassen van den Brink, H., and Groot, W. (2009). A Meta-Analysis of the Effect of Education on Social Capital. Econ. Education Rev. 28 (4), 454–464. doi:10.1016/j.econedurev.2008.03.004
- Jöreskog, K. G. (1990). New Developments in LISREL: Analysis of Ordinal Variables Using Polychoric Correlations and Weighted Least Squares. Qual. Quantity 24 (4), 387–404.
- Kesteloot, C. (1993). Mouvement wallon et identité nationale. Courrier hebdomadaire du CRISP n° 1392 (7), 1–48. doi:10.3917/cris.1392.0001
- Linz, J. J. (1973). "Early State-Building and the Late Peripheral Nationalisms against the State: The Case of Spain," in *Building States and Nations: Models, Analyses and Data across Words*. Editors S. N. Eisenstadt and S. Rokkan (Beverly Hills: Sage), 32–116.
- Maddens, B., Billiet, J., and Beerten, R. (2000). National Identity and the Attitude towards Foreigners in Multi-National States: The Case of Belgium. J. Ethnic Migration Stud. 26 (1), 45–60. doi:10.1080/136918300115633
- Meeus, J., Duriez, B., Vanbeselaere, N., and Boen, F. (2010). The Role of National Identity Representation in the Relation between In-Group Identification and Out-Group Derogation: Ethnic versus Civic Representation. Br. J. Soc. Psychol. 49 (2), 305–320. doi:10.1348/014466609x451455
- Meeusen, C., Boonen, J., and Dassonneville, R. (2017). The Structure of Prejudice and its Relation to Party Preferences in Belgium: Flanders and Wallonia Compared. Psychol. Belg. 57 (3), 52–73. doi:10.5334/pb.335
- Meeusen, C., de Vroome, T., and Hooghe, M. (2013). How Does Education Have an Impact on Ethnocentrism? A Structural Equation Analysis of Cognitive, Occupational Status and Network Mechanisms. Int. J. Intercultural Relations 37 (5), 507–522. doi:10.1016/j.ijintrel.2013.07.002
- Meuleman, B., and Schlüter, E. (2018). "Explaining Cross-National Measurement Inequivalence," in Cross-cultural Analysis: Methods and Applications. Editors E. Davidov, P. Schmidt, J. Billiet, and B. Meuleman (New York and London: Routledge), 363–390. doi:10.4324/9781315537078-13
- Meuleman, B., Swyngedouw, M., Abts, K., Meeusen, C., Stefanelli, A., Wopereis, D., et al. (2020). Belgian National Election Study 2020. Codebook: Questions and Frequency Tables. Leuven: KU Leuven.
- Moreno, L. (1988). "Scotland and Catalonia: The Path to home Rule," in Scottish Government Yearbook 1988. Editors D. McCrone and A. Brown (Edinburgh: Unit for the Study of Government in Scotland), 166–181.
- Moscovitz, H. (2020). Between Nationalism and Regionalism: Higher Education Policy and National/regional Identity in Quebec and Wallonia. Nat. National. 26 (3), 708–726.
- Oberski, D. L. (2018). "Sensitivity Analysis," in Cross-cultural Analysis: Methods and Applications. Editors E. Davidov, P. Schmidt, J. Billiet, and B. Meulemen (New York and London: Routledge), 593–614. doi:10.4324/ 9781315537078-22
- Pehrson, S., Brown, R., and Zagefka, H. (2009a). When Does National Identification lead to the Rejection of Immigrants? Cross-Sectional and Longitudinal Evidence for the Role of Essentialist In-Group Definitions. Br. J. Soc. Psychol. 48 (1), 61–76. doi:10.1348/014466608x288827
- Pehrson, S., Vignoles, V. L., and Brown, R. (2009b). National Identification and Anti-immigrant Prejudice: Individual and Contextual Effects of National Definitions. Soc. Psychol. Q. 72 (1), 24–38. doi:10.1177/ 019027250907200104
- Raijman, R., Davidov, E., Schmidt, P., and Hochman, O. (2008). What Does a Nation Owe Non-citizens? National Attachments, Perception of Threat and Attitudes towards Granting Citizenship Rights in a Comparative Perspective. Int. J. Comp. Sociol. 49 (2-3), 195–220. doi:10.1177/ 0020715208088912
- Reicher, S., and Hopkins, N. (2001). Self and Nation: Categorization, Contestation and Mobilization. London: Sage.
- Smith, A. D. (1991). National Identity. London: Penguin.
- Swyngedouw, M., Billiet, J., Abts, K., Galle, J., and Meuleman, B. (2021). "Évolution des attitudes anti-immigrés et devenir des partis populistes et d'extrême droite en Belgique," in *La Vie Politique*. Editors P. Ignazi and D. Reynié (Paris: Presses des Sciences Po), 251–265. doi:10.3917/scpo.reyne.2021.01.0251
- Swyngedouw, M., Rink, N., Abts, K., Poznyak, D., Frognier, A. P., and Baudewyns, P. (2009). 2007 General Election Study Belgium: Codebook: Questions and Frequency Tables. Leuven: ISPO/UCL: PIOP.

- Van Dam, D. (1996). Blijven we buren in België? Vlamingen en Walen over Vlamingen en Walen. Leuven: Van Halewyck.
- Van Ginderachter, M., and Leerssen, J. (2012). Denied Ethnicism: On the Walloon Movement in Belgium. *Nations and Nationalism* 18 (2), 230-246.
- Van Ginderachter, M. (2012). "Nationalist versus Regionalist? the Flemish and Walloon Movements in Belle Époque Belgium," in *Region and State in Nineteenth-century Europe*. Editors J. Augusteijn and H. Storm (London: Palgrave-Macmillan), 209–226. doi:10.1057/9781137271303_12
- Welkenhuysen-Gybels, J., Billiet, J., and Cambré, B. (2003). Adjustment for Acquiescence in the Assessment of the Construct Equivalence of Likert-type Score Items. J. Cross-Cultural Psychol. 34 (6), 702–722. doi:10.1177/ 0022022103257070
- West, S. G., Taylor, A. B., and Wu, W. (2012). "Model Fit and Model Selection in Structural Equation Modeling," in *Handbook of Structural Equation Modeling*. Editor R. H. Hoyle (New York: Guilford Press).

Conflict of Interest: The authors declare that the research was conducted in the absence of any commercial or financial relationships that could be construed as a potential conflict of interest.

Publisher's Note: All claims expressed in this article are solely those of the authors and do not necessarily represent those of their affiliated organizations, or those of the publisher, the editors and the reviewers. Any product that may be evaluated in this article, or claim that may be made by its manufacturer, is not guaranteed or endorsed by the publisher.

Copyright © 2021 Billiet, Meeusen and Abts. This is an open-access article distributed under the terms of the Creative Commons Attribution License (CC BY). The use, distribution or reproduction in other forums is permitted, provided the original author(s) and the copyright owner(s) are credited and that the original publication in this journal is cited, in accordance with accepted academic practice. No use, distribution or reproduction is permitted which does not comply with these terms.