



25 Years of Molecular Biology Databases: A Study of Proliferation, Impact, and Maintenance

Heidi J. Imker*

University Library, University of Illinois at Urbana-Champaign, Urbana, IL, United States

Online resources enable unfettered access to and analysis of scientific data and are considered crucial for the advancement of modern science. Despite the clear power of online data resources, including web-available databases, proliferation can be problematic due to challenges in sustainability and long-term persistence. As areas of research become increasingly dependent on access to collections of data, an understanding of the scientific community's capacity to develop and maintain such resources is needed. The advent of the Internet coincided with expanding adoption of database technologies in the early 1990s, and the molecular biology community was at the forefront of using online databases to broadly disseminate data. The journal Nucleic Acids Research has long published articles dedicated to the description of online databases, as either debut or update articles. Snapshots throughout the entire history of online databases can be found in the pages of Nucleic Acids Research's "Database Issue." Given the prominence of the Database Issue in the molecular biology and bioinformatics communities and the relative rarity of consistent historical documentation, database articles published in Database Issues provide a particularly unique opportunity for longitudinal analysis. To take advantage of this opportunity, the study presented here first identifies each unique database described in 3055 Nucleic Acids Research Database Issue articles published between 1991 and 2016 to gather a rich dataset of databases debuted during this time frame, regardless of current availability. In total, 1,727 unique databases were identified and associated descriptive statistics were gathered for each, including year debuted in a Database Issue and the number of all associated Database Issue publications and accompanying citation counts. Additionally, each database identified was assessed for current availability through testing of all associated URLs published. Finally, to assess maintenance, database websites were inspected to determine the last recorded update. The resulting work allows for an examination of the overall historical trends, such as the rate of database proliferation and attrition as well as an evaluation of citation metrics and on-going database maintenance.

Keywords: databases, research infrastructure, sustainability, data sharing, molecular biology, bioinformatics, bibliometrics

OPEN ACCESS

Edited by:

George Chacko, NET eSolutions Corporation (NETE), United States

Reviewed by:

Alexander Pico, Gladstone Institutes, United States Tim Clark, Massachusetts General Hospital, Harvard Medical School, United States

> *Correspondence: Heidi J. Imker

imker@illinois.edu

Received: 10 March 2018 Accepted: 04 May 2018 Published: 29 May 2018

Citation:

Imker HJ (2018) 25 Years of Molecular Biology Databases: A Study of Proliferation, Impact, and Maintenance. Front. Res. Metr. Anal. 3:18. doi: 10.3389/frma.2018.00018

INTRODUCTION

In the past 25 years online database technologies, and especially web-available databases, have transformed scientists' use of research data¹. Online resources offer researchers unencumbered access to digital content regardless of who they are, where they are, or when they are working. While easy access is undeniably powerful, the sustainability of proliferating scientific resources comes with many challenges. The costs of computation and storage have decreased steadily for decades and are no longer rate-limiting factors. However, database providers are still challenged to acquire funds-both initial and ongoing-to cover staff and other technology costs, including efforts to find and retain skilled professionals, update and secure systems, and ensure data are accurate and current. In light of these challenges, sustainability becomes a key concern as online resources and data proliferate (Kalumbi and Ellis, 1998; Guthrie et al., 2008; Ember and Hanisch, 2013).

The recent intensified interest in data, including data science, big data, and data analytics, has been coupled with a push by funding agencies, publishers, and scientists themselves for increased access to research data. A memo from the Office of Science and Technology Policy explicitly called for public access to the products of federally funded research, including data (Holdren, 2013). Sharing data via web-available databases is a common mechanism, yet this creates a conundrum: how can more access to data be attained when there is already intense competition for funding to maintain current databases? A better understanding of the scientific community's capacity to develop and maintain web-available databases would help our understanding of the sustainability of such resources.

To date, database studies have tended to fall on either end of a spectrum. On one end, studies have covered small- or mediumsized samples, allowing careful inspection of individual resources (Marcial and Hemminger, 2010; Kirlew, 2011; Attwood et al., 2015). At the other extreme, studies have evaluated Scientific Data Analysis Resources (SDARs) by proxy through mining tens of thousands of URLs in the academic literature (Wren et al., 2017). Both strategies have provided valuable insights, but studies that have straddled the middle are rarer. This work aims to complement these efforts by gathering a historical sampling of databases that is large enough to evaluate trends in proliferation and impact, but also granular enough to allow identification of sizable subsets of individual databases to assess for maintenance. An overarching goal of this study is to provide the ability to identify subsets of databases for further analysis, both as presented within this study and through subsequent use of the openly released dataset.

Absent the ability to evaluate all online databases across all academic disciplines, a large, diverse, and well-documented

sampling of databases is required. Molecular biology is a farreaching field where principles and techniques are core to nearly all other disciplines in the life sciences, from immunology to biophysics. Correspondingly, molecular biology databases cover a wide swath of physical, chemical, and biological phenomenon across a range of organisms (Fernández-Suárez and Galperin, 2013) and are often created with the intent to be useful to a variety of biologists (Galperin and Cochrane, 2009). Additionally, the molecular biology community has progressively created standards, technology, and community norms to support widespread reuse of data.

The desire to develop and maintain community resources is not unique to molecular biology; many other disciplinesranging from astronomy to hydrology to archeology-have a high appetite for community resources, but as academic endeavors all are similarly constrained by the funding options available. Sustainability of data resources has been a topic of active discussion for many years and continues to be an unresolved issue (OECD, 2017). However, the long and enterprising history of database adoption in molecular biology provides a wealth of diverse databases with mature lifecycles to study. Some are under the purview of large, well-established government organizations, such as ArrayExpress from EMBL-EBI, and others are created by small university-based research groups such as RDP: Ribosomal Database Project. Especially as a population, these databases' lifecycles provide an opportunity to examine the variable conditions under which online databases are created, utilized, and maintained. Given the underlying similarities associated with the challenges of database sustainability across all academic disciplines, lessons gleaned from these molecular biology and bioinformatic resources are likely informative for other domains.

With this in mind, the study presented here aimed to create a census of sufficiently documented molecular biology databases to answer several preliminary research questions and serve as fodder for future work. Namely, the questions addressed herein include: (1) what is the historical rate of database proliferation vs. rate of database attrition? (2) to what extent do citations indicate persistence? and (3) are databases under active maintenance and does evidence of maintenance likewise correlate to citation? Articles published in the annual Nucleic Acids Research (NAR) "Database Issues" were used to identify a population of databases for study. NAR is a prominent, well-respected journal in the molecular biology and bioinformatics communities that has long served as a vehicle for description of data and databases. NAR published articles related to compilations of data, especially gene sequences, for many years, but it wasn't until 1991 that a dedicated supplemental NAR issue focused on databases (Fernández-Suárez and Galperin, 2013). The first formally named Database Issue was published in 1993, but for the purpose of capturing these earlier efforts, the study here includes these two preceding supplemental issues from 1991 and 1992 to provide a fuller history of database development. This affords an exceptionally long period of time given the pace of technology change and development of science itself.

To make use of this 25 year history, the author mined the articles published within these issues to answer fundamental

¹"Online" used here refers to any networked access to resources on the Internet, including the current World Wide Web but also FTP or even earlier transfer protocols such as Gopher. "Web-available" used here is more specific and refers to availability through World Wide Web, which relies on HTTP, URLs, and browsers to provide access to resources on the Internet.

questions about the databases reported. Subsequently, this work represents the identification of 1,727 unique databases and the collection and analysis of descriptive statistics for each, including year debuted in a *NAR* Database Issue, current availability, as well as article and citation counts for all associated *NAR* Database Issue publications for each unique database. Additionally, to address gaps in our current knowledge, the apparent date of last update was also determined through visual inspection of web pages for all databases currently available. While assessment of URL response provides a binary understanding of database availability, e.g. either "accessible" or "not accessible," the apparent date of last update is an important but previously unreported metric that provides a window into the activeness of a database's current operation.

METHODS

Dataset Assembly

The initial source of metadata for each database article, including Author, Title, Year, Cited by, and DOI, was gathered from the Scopus abstract and citation database on December 6, 2016. For the purposes of this study, the issues included as "*NAR* Database Issues" include the formal Database Issues from 1993 forward as well as two preceding supplemental issues in 1991 (Vol. 19, Issue suppl) and 1992 (Vol. 20, Issue suppl). No Database Issue was published in 1995, resulting in a total of 25 issues subjected to query.

Only articles that describe a specific resource were included in analysis. Of the 3,115 records extracted from Scopus for *NAR* Database Issues, 3,055 articles were included. The articles removed include editorials (n = 10) and overall descriptions of resources at the National Center for Biotechnology Information (n = 17) and the European Bioinformatics Institute (n = 7); both of which commonly mention a dozen or more resources, including non-databases. Articles describing generic topics such as Oracle, Wikipedia, legal interoperability, and regular expressions (n = 4) were also removed. Finally, a small number of duplications and other indexing errors (n = 22) were also discovered and removed, leaving a final count of 3,055 articles in the sample.

Identification of Unique Databases

Unique databases published in *NAR* Database Issues were identified from individual articles. In 2009 article titles were standardized to "Database Name: short description," and database names were readily extracted using this syntax. However, previous years offered no such standardization, and titles required manual review. When a name could not be identified from the title, the abstract was reviewed. If this failed, the articles themselves were reviewed. While the vast majority of articles describe a single resource, a small portion (n = 37) were found to describe two or more resources. Assuming equal representation, citations for these articles were divided by the number of resources within to provide a citation count for each database described.

Articles fall into two categories: "debut" articles which cover a database's first appearance in an NAR Database Issue

and "update" articles which provide an update of a database previously described in an NAR Database Issue. A "debut" year is not necessarily a creation year since a database may have existed for several years prior to publication. While annual updates were common in early years, submission of update articles were later limited to every other year, with a few exceptions for major resources such as GenBank, DDBJ: DNA Data Bank of Japan, and ENA: European Nucleotide Archive (Galperin and Cochrane, 2009). With the expectation that a given database may be associated with multiple articles over the years, the next step was to determine how many articles describe each unique database. This enables a fuller understanding of a database's history through determination of metrics over multiple years. In order to accomplish this, extracted database names were checked for standardization and then cross-checked to ensure that a single unique database was not misidentified as two (or more) separate databases through cryptic reference in separate articles. Confounding issues complicate this task such as the names of databases changing over the years or mergers between resources. A set of criteria were defined to guide name standardization (Imker, 2018), and for additional validation URLs and author names were also checked to identify potentially missed matches.

Database Availability and Updating

Only web-available databases (n = 1,714) were assessed for availability. Database URLs were recorded from article abstracts and tested manually once between the period of Dec 19, 2016-Feb 22, 2017 to inspect evidence of ongoing updating and maintenance. For databases with more than one URL, either as a result of multiple articles or multiple access points (e.g., mirror sites), only one functional URL had to direct to the database in order for the database to be categorized as available for this study. In some cases, URLs were not functional and returned typical client or server errors, e.g., 403 Forbidden, 404 Not Found, etc. However, HTTP status messages were not uniformly reliable since in other cases the HTTP status message returned code 200 OK, indicating a functional website, yet the website did not provide database access. Examples include webpages that contain a discontinued notice or a redirect either to a related, but generic website (e.g., the home page of a university) or to an entirely unrelated website (e.g., an e-commerce site). In these cases, although these URLs technically resolve, these were recorded as the database being unavailable if no other URLs resolved to the actual database.

For URLs that did resolve appropriately, the websites were inspected for evidence of database upkeep and maintenance. Since there is no standard reporting mechanism, maintenance was inferred through observation of a visible update date on the database's website. Specifically, the home page was scanned, and any areas or navigational elements labeled as "announcements," "news," "updates," "versions," or "releases" were inspected and the year of the update was recorded, if found. Date stamps for page updates were not counted since these can be auto-generated every time a webpage is accessed. Likewise, copyright dates in footers can be dynamically updated and were not counted as evidence of active maintenance. A database for which no date could be located does not necessarily indicate the database is not being maintained, simply that the date of last update could not be determined. From this analysis a date was located for a total of 591 databases covering the entire 1991–2016 time frame.

Validation and Assignment of Identifiers

Identifiers were assigned to standardized database names to facilitate analysis. As another check of accuracy and also to enhance future usability of the dataset, identified databases were mapped to those found in the Molecular Biology Database Collection (MBDC). The MBDC is hosted on the NAR website at the Oxford University Press and is updated annually to provide researchers with a compendium of current databases (Rigden et al., 2016). Databases within the MBDC collection are assigned a numeric identifier referred to here as MBDC IDs. These identifiers and associated database names were collected from the MBDC website on December 8, 2016. Databases within the MBDC were matched with the standardized database names assigned in this study; when no match was recognized or resources were named ambiguously, the MBDC page was accessed to determine the associated article. As expected, not all MBDC databases correspond to articles published within in NAR Database Issues since the MBDC accepts database submissions without an associated NAR publication. Likewise, not all databases identified in this study are represented in the MBDC since the MBDC is meant to represent a current list of active databases and defunct databases are culled from the collection on an annual basis. A total of 322 databases could not be mapped to MBDC ID, leaving 1,405 that map to the MBDC. The 322 that could not be mapped were given an identifier unique to this study.

Assignment to Citation Quartiles

Two major issues that can skew citation analysis include (1) the number of article citations strongly correlates with time since publication resulting in disproportionately low citation counts for new articles and (2) raw citation counts fluctuate wildly and are difficult to compare side-by-side. To address the first issue, publications from years 2013 to 2016 were excluded from citation analysis based on deviation from average citations/article seen over the preceding period (see Supplementary Figure 1). To address the second issue, percent rankings were adopted as a method to normalize citations (Waltman and Schreiber, 2013). In this analysis, each article's ranked placement within an issue ("Issue Percent Rank") was calculated by ordering articles by number of citations and determining each article's percentile. For databases with a single debut article published prior to 2013 (n = 842), this represents the database's overall Percent Ranking. For databases with a debut article plus additional subsequent update articles published prior to 2013 (n = 515), the Issue Percent Rank was averaged across all articles to determine the database's overall Percent Ranking. With this calculated, each database was binned into its corresponding Citation Quartile; e.g., databases with a Percent Ranking between 1.0 and 0.75 assigned to the first quartile, and so forth.

Data Analysis

Since the dataset was initially arranged by individual article, the data were subsequently reshaped in the statistical programming language R 3.3.3 to obtain aggregate issue-level, article-level, and database-level metrics. Transformations were performed using the tidyverse "core," namely the package dplyr_0.7.4 (Wickham et al., 2017), through simplified attachment via the tidyverse_1.1.1 "meta" package (Wickham, 2017b). Analyses were performed using base functions in R as well as the package stringr_1.2.0 (Wickham, 2017a). Results were visualized using the packages ggplot2_2.2.1 (Wickham, 2009) and ggpmisc_0.2.16 (Aphalo, 2016) using the Tol technical specifications for color schemes (Tol, 2012). The explicit steps used for reshaping and analysis are detailed in the documentation provided with the R scripts and data files in the associated openly available dataset (Imker, 2018). To assess potential statistical significance of increasing or decreasing trends for quartiles, a chi-squared test for trends in proportions was used (Dalgaard, 2008). To assess the distribution within quartiles Pearson's chi-squared test for count data was used (Agresti, 2007). Data for trend lines were selected to maximize linearity as determined by calculating the second derivative to identify data points associated with maximum curvature.

RESULTS AND DISCUSSION

Growth for *NAR* Database Articles and Debuted Databases

Although NAR occasionally published small, supplemental issues devoted to compilations of gene sequences throughout the 1980s, articles in a supplemental issue from 1991 began to show a marked movement toward the adoption of database technologies. Both the 1991 and 1992 issues contained many articles that described databases that already existed online or described precursor efforts to develop future web-available databases. The first supplemental issue in 1991 contained just 18 articles and represents a snapshot of change. Several of the databases described were only available via postal delivery of physical media such as floppy disks, CD-ROM, or even paper printout (e.g., see Gupta and Reddy, 1991; Wada et al., 1991; Wells and Brown, 1991). Others offered server access through Gopher or FTP, and yet others indicated an expectation to transition to new forms of access, such as "new-style databases" offered via centralized services (e.g., Giannelli et al., 1991). The first databases accessible via the World Wide Web appeared in 1994, and adoption quickly spread. All told, 53 databases published in NAR Databases Issues started either prior to or concurrent with the advent of the World Wide Web. Of these 53 databases, 40 (75%) transitioned to a web-accessible format and 18 (45%) of those remain available as of December 2016 (Imker, 2018). The last publication that did not offer web access, for the WT1 Gene Database, occurred in 1998 (Jeanpierre et al., 1998). The fact that entire issues, which had grown 5-fold to over 100 articles by 1999, could exclusively cover web-accessible databases is a remarkable change in just 5 years.

By 1999 such a large number of databases had been published that the Database Issue needed a resource itself. First compiled as a list and then moved online a year later, the Molecular Biology Database Collection (MBDC) serves as a continually updated auxiliary resource that facilitates researchers' ability to locate current, relevant databases (Baxevanis, 2000). As submissions to the NAR Database Issue continued to balloon through the early 2000s, a 2009 Database Issue editorial reiterated strict publication criteria that emphasized "thoroughly curated databases that are expected to be of interest to a wide variety of biologists, primarily bench scientists" with a preference toward unique, web-accessible, and persistent databases not described elsewhere (Galperin and Cochrane, 2009). In 2010 it was announced that a new journal, Database: The Journal of Biological Databases and Curation, was launched by Oxford University Press with the hope that this new journal, along with Bioinformatics, would provide an appropriate venue for databases deemed not appropriate for inclusion within an NAR Database Issue. These changes checked growth, and in the following years the issue size leveled out to an average of 183 articles published per year over 2011-2016 (Figure 1).

As dissemination of data via the web became the norm, the number of unique databases debuted began to accumulate. Debuts grew steadily throughout the 1990s with a sharp inflection around the turn of the century (**Figure 2**). The data gathered here show that for over the last decade the rate of database debut has closely followed a linear trend. This rate is necessarily limited due to the capacity of the *NAR* and the community to handle editorial and peer review responsibilities for associated articles. Despite this constraint, a brisk "proliferation rate" of 104 database debuts/year can be calculated for 2002–2016.

NAR Database Issues focus on highly-developed, well-curated databases that are expected to be of broad interest to research communities. More databases are developed that are not included within NAR Databases Issues, although a database provider survey conducted for ELIXIR in 2009 indicated that NAR dominates database publication (Southan and Cameron, 2017). Thus, the work here is expected to provide a robust sampling, but also represents a "lower limit" of database proliferation. Especially when considered as a lower limit, this proliferation rate illuminates the magnitude of the sustainability issue. An annual growth rate of 104 new, unique, and highquality databases that are expected to persist well into the future is not a trivial number. Given erratic funding for scientific research, the ability to indefinitely sustain a growing number of resources-regardless of quality-is a major cause for concern (Merali and Giles, 2005; Baker, 2012). Indeed, multiple successful resources published within NAR Database Issues have suffered. Example databases within this dataset that have amassed >1,500 total citations and yet have moved to variable subscription or donation models include OMIM: Online Mendelian Inheritance in Man, TAIR: The Arabidopsis Information Resource, TRANSFAC, and even KEGG: Kyoto Encyclopedia of Genes and Genomes. As a database with 16,832 total citations, the second highest found in this study, KEGG's value to the community is not ambiguous. Thus, the proliferation rate found for databases published in NAR Database Issues puts pervasive funding issues in starker light as database creators, funders, and researchers grapple with sustainability.

Measures of Database Impact

Databases require financial and organizational support not only for initial creation, but for on-going maintenance and improvement. Most community databases, like other research infrastructure resources, function on unstable grant and institutional support (Kalumbi and Ellis, 1998; Bastow and Leonelli, 2010). This is despite their critical role in modern science; for example, Wren found bioinformatic resources were disproportionately overrepresented among articles with the most citations between 1994 and 2013 (Wren, 2016). Because of the lack of stable support, evidence of impact is highly sought after in order to prioritize allocation of funds and provide compelling justifications for continual government or institutional backing (Mayernik et al., 2017).

Citation analysis has well-acknowledged limitations yet remains a common method to assess impact in many areas of academia. Critics note that citations are not comprehensive indicators of impact since authors rarely cite everything that could or should be attributed (MacRoberts and MacRoberts, 2018). This is true for databases as well, and studies examining full-text journal articles found data citation is often underreported (Mooney, 2011; Jonkers et al., 2014). Two issues are especially confounding. Without a formal publication, databases in and of themselves generally do not map to a standard bibliographic format required by publishers. Additionally, researchers themselves often do not recognize their data sources as citable. Consequently, references are often relegated to inline text or not mentioned at all (Mayo et al., 2016). Jonkers et al. found that citations for HAMAP and SWISS- 2DPAGE, two databases included in this work, were underrepresented by 11.1 and 27.8%, respectively, when in-text mentions were evaluated, and results were even more variable when other ExPASY resources where examined (Jonkers et al., 2014).

In light of this underrepresentation, a major push to enable formal citation of data is underway. The Joint Declaration of Data Citation Principles brought together a group of interested parties to develop a set of principles to encourage data citation and acknowledge "data should be considered legitimate, citable products of research" (Martone, 2014). The organization DataCite, founded in 2009, issues digital object identifiers (DOIs) as a way to assign persistent identifiers to datasets (Neumann and Brase, 2014). According to DataCite's statistics dashboard, by the end of 2017 DataCite issued over 12 million DOIs² Additionally, large publishers such as Elsevier now include explicit encouragement in author guidelines to cite the data that support articles. PLOS not only has a strict availability requirement for data that underpins articles, but likewise includes guidance on how to cite databases and repositories. The momentum toward greater acknowledgement of data and

²https://stats.datacite.org/

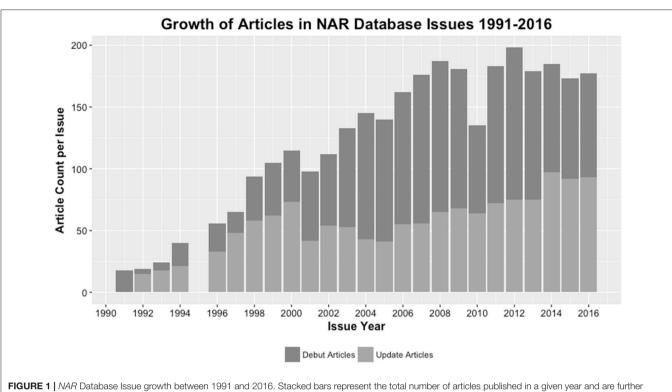
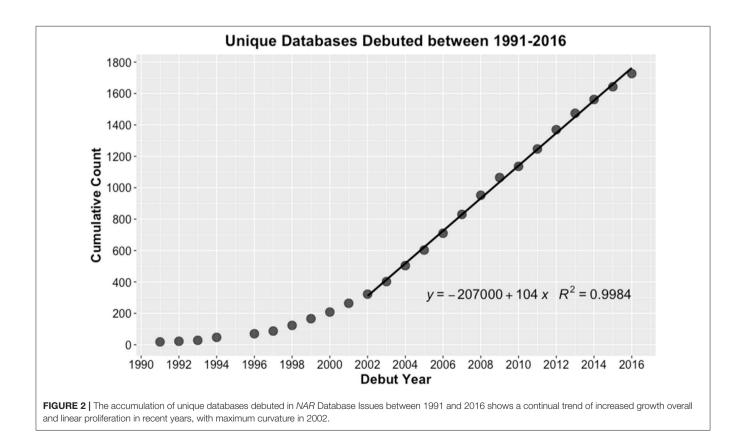


FIGURE 1 / VAR Database issue growth between 1991 and 2016. Stacked bars represent the total number of articles published in a given year and are further broken down into debut articles (dark gray) and update articles (light gray). Note that here (and figures throughout), the absence of data for 1995 is the result of no publication of a Database issue that year.



data resources is strong, and citation is clearly expected to be an essential metric.

The idea of data citation is certainly not new to database providers, and statements requesting citation can be found within early NAR Database Issue publications (e.g., Jeanpierre et al., 1998). Although the reinvigorated emphasis is welcome, change continues to percolate slowly through academic communities (Mavo et al., 2016). In the meantime, NAR Database Issues publications offer an opportunity to study data citation by proxy and also follow accepted criteria in citation analysis; i.e., citations evaluated in aggregate, and through comparisons within the same year, same type of publication, and from the same discipline (Leydesdorff et al., 2016).

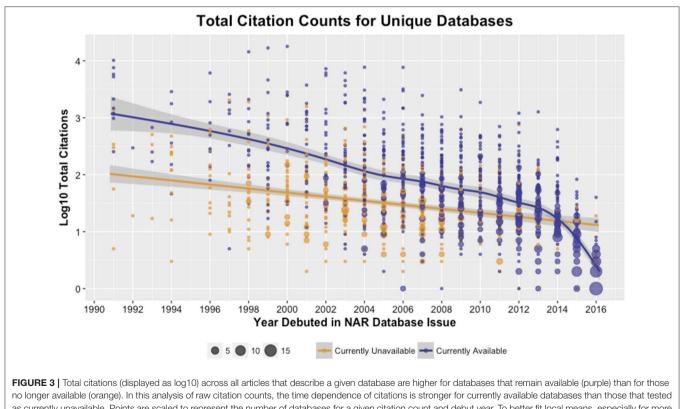
As of December of 2016, citations for all 3,055 Database Issue articles included in this analysis totaled 385,235. New issues show an expected citation lag, but cumulative citations show linear growth with each new issue at a rate of 22,800 citations/issue/year between years 1999 and 2012 (see Supplementary Figure 1).

The results in Figure 3 show database availability correlates to number of citations. These results corroborate a recent analysis of SDARs, which also included databases (Wren et al., 2017). However, this relationship does not hold true for recent articles since citation lag is readily apparent for recent publications. As such, these results indicate that a low number of citations within a few years of debut cannot be used to anticipate that a given database will not be popular. In their survey of >200

database providers, Southan and Camerson found over 90% of providers had <3 years of secured funding, and other surveys have indicated similar instability (Attwood et al., 2015). Since it is likely that additional support will be required during the first few years of a database's debut, early citation metrics should not be relied on as a raw measure of impact. This is an especially important point for those submitting (or evaluating) funding proposals.

Citations are known to vary wildly, as is true in this analysis. For example, the 2000 article for RCSB PDB: Protein Data Bank is a notable outlier with 16,498 citations. This is 3 times the second most cited article which has 5,558 citations for KEGG: Kyoto Encyclopedia of Genes and Genomes, also published in 2000. To mitigate this issue of skewing and enable more robust comparison across years, article citations were normalized within issues to calculate a Percent Rank which then was averaged across all NAR Database publications for a given database. To account for citation lag only articles and associated databases from 1991 to 2012 are included in this analysis. Percent Rank was then used to bin databases into Citation Quartiles for analysis (Table 1).

The data show a small proportion of databases in the 1st quartile (14%) ultimately represent the majority of the NAR Database Issue citations (72%). For some databases, these citations may accumulate over multiple articles. This percentage jumps to 92% when the top two quartiles, representing 39% of the set, are considered. The percentage of databases still available



as currently unavailable. Points are scaled to represent the number of databases for a given citation count and debut year. To better fit local means, especially for more recent years, a generalized additive model function was used, and curves are shaded with 95% confidence intervals.

Citation Quartile	Databases Count (% total)	Articles per database Average (STD)	Raw Citations Sum (% total)	Currently Available Count (% within quartile)
1	193 (0.14)	3.3 (3.3)	268,704 (0.72)	155 (0.80)
2	338 (0.25)	2.4 (2.8)	72,889 (0.20)	232 (0.69)
3	385 (0.29)	1.7 (1.6)	23,528 (0.06)	236 (0.61)
4	440 (0.32)	1.3 (0.90)	7,211 (0.02)	193 (0.44)
Totals	1,356	_	372,332	816

TABLE 1 Citation analysis for databases with articles published 1991–2012.

significantly decreases as the bottom quartile is approached ($\chi^2 = 87.508, p < 2.2e-16$). In availability testing for this analysis, 80% of the databases in the 1st quartile remain accessible. Considering the apparent impact of databases in this quartile, the absence of 20% is potentially problematic. However, it is possible that these databases migrated in a manner that was not detected in this analysis or have simply outlived their usefulness. An indepth analysis of these absent, high-ranking databases and the consequence of their absence on the community would aid this assessment.

On the other end of the spectrum, despite the relative lack of citations for databases in the 3rd and 4th quartiles, URL testing showed that 61 and 44%, respectively, persist. Although one might be concerned about the loss of any resource, this may be a natural consequence if low citations indicate the databases were not of as great of utility as originally expected. For example, Galperin suggested some databases may be duplicative or suffer from a narrow scope (Galperin, 2006). In that light, the retention of over 400 databases within these two quartiles is noteworthy. Closer inspection of these resources will help us understand what drives persistence with little external validation in the form of citation. Indeed, there may be important lessons to learn from these databases to apply more broadly. For example, is persistence achievable because of easy to maintain systems? A personal commitment? A different (and possibly more appropriate) measure of impact? With additional validation and refinement, assignment of citation quartiles provides a framework for targeting subsets of databases to assess in more detail, for example, to assess for support needed to sustain, sunset, or even resurrect resources.

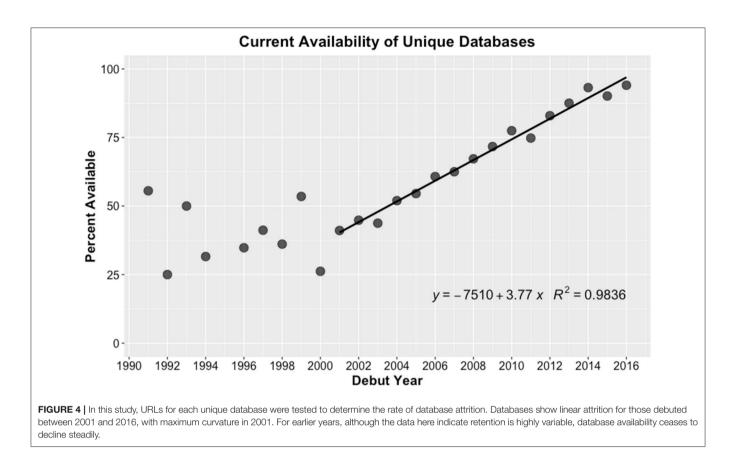
Persistence and Maintenance of Databases

Databases published in *NAR* Database Issues are expected to persist. If databases are neglected, the *NAR* Database Issue editorial from 2009 stated "respective senior authors (and in some cases, their host institutions) will be prevented from publishing new papers in the *NAR* Database Issue" (Galperin and Cochrane, 2009). Indeed, these expectations appear to be effective since the rate at which databases published in *NAR* Database Issues become defunct is low compared to other measures. For example, a 2014 study found that positive responses to requests for data supporting published articles fell by 17% per year (Vines et al., 2014). In contrast, the availability of the databases tested here decreased by only 3.8% per year from 2001 to 2016 (**Figure 4**), which corroborates an earlier estimation of <5% per year for databases included in the MBDC (Fernández-Suárez and Galperin, 2013).

Interestingly, attrition appears to level off for databases debuted between 1991 and 2001. This finding is notable as it allows us to quantify the number of databases that are, in fact, persistent for a long period of time (e.g., ≥ 15 years). The current availability of databases that debuted between 1991 and 2001 averages to 39.5% and equates to 105 databases. One interpretation of this result is that the community is able to sustain a net positive growth in the number of databases that can be supported long term. In this scenario, although the community is unable to sustain all debuts such that substantial attrition of new databases does occur, a portion of new databases are retained long-term and the total population grows. However, an alternative interpretation of this result is that leveling off represents the approximate maximum capacity the community can sustain, such that existing "established" databases must cycle off to make room for newer databases to hold the population steady at \sim 100 databases maintained overall. These interpretations represent two very different scenarios, and it is critical that this trend is watched closely in the coming years. Additionally, examination of the 105 long-lived databases in more detail will provide valuable insights into the characteristics that contribute to longevity.

Whether or not a URL continues to resolve to the database is helpful to evaluate if a database is still accessible. However, to measure on-going maintenance of the databases identified in this study, each available database website was inspected for an "update date." This date may be associated with any number of improvements, such as the addition of new data, development of new features, creation of tutorials, changes to the interface, server upgrades, etc. For the purposes of this study, any such activity was considered an update and was interpreted as evidence that the database is undergoing active monitoring and care. This evaluation is of interest because it signifies on-going effort and helps to assess the need for committed funding.

The same set of currently available databases with articles published between 1991 and 2012 (n = 816) assigned to citation quartiles was used to analyze maintenance. This subset provided the ability to examine maintenance relative to citation quartiles but also ensured the databases included were old enough that the need for update is likely. The results show that an update date could be located for 434 (53%) of these databases (**Table 2**). Since the inability to locate an update date could be the result of

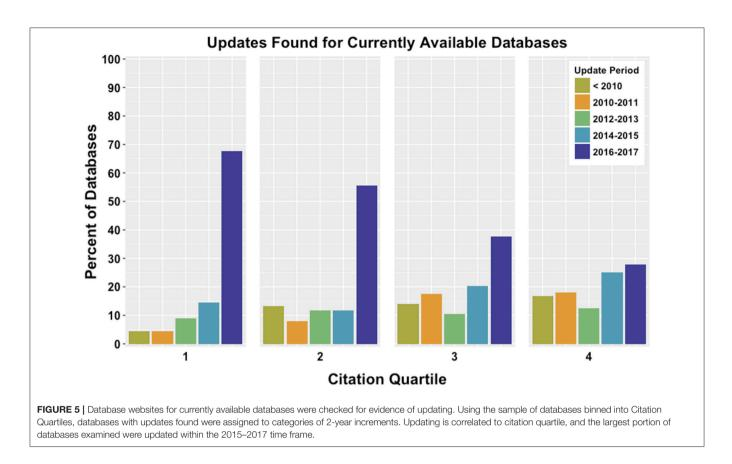


interface complexity or simply that updates are not publicized, the remaining 47% cannot be interpreted as not updated, simply that update is unknown. However, the higher the citation quartile, the more likely that updates were documented, with dates almost twice as likely to be found for a database within the 1st quartile vs. the 4th quartile ($\chi^2 = 46.084$, p = 1.133e-11). That the presence of an update date, regardless of what the actual date is, correlates to citation ranking is a surprising result and may hint at underlying issues with the usability of the database websites. Readily providing update information allows users to assess how current the database is and may influence users' interpretation of reliability. Biological databases and other bioinformatics resources frequently suffer from a lack of usercentered design (Pavelin et al., 2012; Helmy et al., 2016), and the trend could be related to this phenomenon.

Although a decreasing trend is also related to citation quartile $(\chi^2 = 23.599, p = 1.186e-06)$, analysis of updates revealed that the majority of databases across all quartiles undergo updating after debut (**Table 2**). While this is helpful to confirm the databases are not static, the timing of updates is also informative as the recentness of update is indicative of continual maintenance. When analyzed, the most predominate update period across all quartiles was also the most recent and occurred in 2016–2017 (**Figure 5**). This result was significant for 1st ($\chi^2 = 160.67, p < 2.2e-16$), 2nd ($\chi^2 = 108.73, p < 2.2e-16$), and 3rd ($\chi^2 = 25.386, p = 4.207e-05$) quartiles, but not the 4th ($\chi^2 = 5.6389, p = 0.2278$).

Citation Quartile	Currently Available Count	Databases With Update Found Count (% within quartile)	Update > 1 Year After Debut Count (% of found within quartile)
1	155	111 (0.72)	104 (0.94)
2	232	137 (0.59)	124 (0.91)
3	236	114 (0.48)	96 (0.84)
4	193	72 (0.37)	49 (0.68)
Totals	816	434	373

Especially bearing in mind this sample of databases was restricted to debut prior to 2013, these results show that for the majority of cases where documentation of updates could be found, databases are quite actively maintained. Recent updating was expected for databases that ranked more highly, but the results for the lower-ranking databases is somewhat more surprising. Although those in the 4th quartile are not statistically likely to be updated in a given time period, that any update examples exist again provides notable outliers. This suggests that while citations are one measure on which to evaluate a database, other factors must be identified and explored to understand what motivates the on-going commitment to these resources.



CONCLUSIONS

This work set out to gather a comprehensive census of molecular biology databases published in *NAR* Database Issues to provide a historical look at database development. The results here show rapid adoption of online molecular biology databases, with accumulation of over 1,700 unique databases during the 25 year period covered. Moreover, new databases published within *NAR* Database Issues are proliferating at a rate of over 100 per year and have been for well over a decade. This work reveals a tremendous appetite and capacity within the community to develop new resources.

Each of these databases was deemed of sufficient promise to be included in the prestigious *NAR* Database Issue. As such, each represents a significant amount of effort to bring it into existence. These efforts go well beyond acquiring hardware for computation and storage, or even that for development of the database's core architecture, to also include a myriad of activities around data acquisition and curation, quality control and validation, ingest workflows, interface design, and user support. With this in mind, the extent of proliferation uncovered here signals that the molecular biology and bioinformatics communities are remarkably energetic and willing to shoulder significant obligations in order to provide these resources to the boarder life science communities. Challenges will come later in these databases' lifecycles, but during the initial stages of development it appears that funding, access to technology and skilled staff, and enthusiasm for the promise of such resources are not sufficiently limiting to prevent the extent of growth shown here. However, this study also shows that such consistently rapid growth is coupled with a rate of attrition that indicates the ability to establish new databases well exceeds the ability to sustain those databases. As other domains likewise mature, a similar imbalance can be expected unless growth is more carefully metered or long-term support is more readily available.

As we contend with sustaining over 100 new databases per year, demonstration of impact becomes paramount. It is clear data citation will be a key indicator in this evaluation. In some regards, the results of the citation analyses presented here indicate data citation is a valid metric. This work shows that the more cited a database, the more likely it is to be available and the more likely it is to have been updated recently. However, although this study reveals the expected trends overall, it also reveals numerous outlier populations which, if examined in more detail, have the potential to improve our understanding of the nuances related to database impact and persistence. For example, further analysis will help us understand where-and why-citation fails to anticipate availability, whether it's for populations of high-ranking databases no longer available or populations of low-ranking databases somewhat unexpectedly available. Essential questions readily follow: Are high-ranking databases that go fallow simply recreated in a few years? Are low-ranking databases that persist essential, but in ways that

elude reliable citation? A deeper examination of where citation fails to be predictive is critical since considerable emphasis is currently being placed on increasing data citation, and there is a danger that citations will disproportionately dominate arguments to justify either the continuation or discontinuation of support. This study shows that while citations and categorization into citation quartiles are useful as exploratory indicators, they are not conclusive measures of impact in and of themselves. In keeping with the Leiden Manifesto on use of bibliometrics to evaluate research, it is critical that use of metrics must not result in "misplaced concreteness and false precision" (Hicks et al., 2015). Indeed, the outliers mentioned above appear especially wellplaced to demonstrate the core of this principle, and the databases within this study are posed to serve as a prime example of the necessity of using metrics as a tool to assist expert qualitative evaluation instead of letting metrics stand as unquestioned judgements.

In addition to reliable methods to evaluate database impact, optimized sustainability requires an understanding of the ongoing support needed to ensure databases remain current and relevant to users. When evidence could be found, the analyses here shows that the majority of databases were updated recently. This held true even for many of the databases that mapped to the 3rd or 4th citation quartiles and indicates that most databases still available are also, in fact, actively maintained. As an initial evaluation, the criteria used here to determine what constituted maintenance were broadly defined, and the results suggest that a follow-up chronicling explicit maintenance activities would be both worthwhile and illuminative. In the meantime, this initial result is a highly positive finding for those who depend on reliable access to these resources as well as for those that argue the necessity of on-going, committed support. As funders, researchers, and database providers continue to grapple with sustainability issues, the ability to clearly articulate maintenance needs will become increasingly important. The work here provides the first step in this articulation by gathering preliminary evidence to show how frequently databases are updated in practice.

The updates observed here were reported in highly variable ways on database websites, and this serves as an area for improvement. Standardizing how activities are documented and reported would give anyone, including users, the ability to quickly assess the current status of a database's operation. Some mechanisms, such as database certification, already exist and could facilitate the communication of such information. One such example is the Core Trust Seal³, a recent merger between the Data Seal of Approval and the World Data Systems certifications, which is an inexpensive and light-weight process that is applicable to data resources across many domains. More specialized processes may also be appropriate, especially to capture domain-specific metrics. For example, organizations such as ELIXIR, an intergovernmental effort that coordinates and develops life science resources across Europe, is currently working to identify "Core Data Resources" and has outlined a number of indicators to evaluate these resources (Durinx et al., 2017).

While it's likely that sustainability can be improved overall, we must be able to more nimbly address change given some attrition is unavoidable. A consequence of the discrepancy between capacity to develop databases and the capacity to sustain them, particularly in light of increased public access to data, is the need to better embrace the many transitions a resource may undergo. While a database may not necessarily live in perpetuity as debuted, it need not dissolve into oblivion either. Within the databases studied here, numerous examples of proactive migration, merger, sunsetting, and archiving were witnessed. Indeed, database creation and database attrition seem to go handin-hand; an article that regretfully announced a discontinuation appeared in just the second Database Issue (Schmidtke and Cooper, 1992). Yet these transitional activities are not widespread, let alone encouraged. Therefore, it is not surprising that examples of neglect, limbo, or complete abandonment were also found. These situations reveal themselves in many ways, some subtle and others not. For example, at the time of this publication, the website for the structural database SCOPe carries a funding alert indicating reliance on volunteer staff time while new funding is sought, but after repeated attempts it is not clear if those efforts will be successful⁴. As a community with a mature history of database development and use, promoting the legitimacy—and even necessity—of these proactive transitional activities would be a positive step forward. As other domains struggle with similar sustainability issues, a model that is more nuanced than "dead/alive" or "success/failure" would be valuable.

Prior to this work, the full extent of database proliferation was unclear. With over 1,700 molecular biology databases created in 25 years and a current pace of >100 new debuts per year, this work reveals the magnitude of the challenge to sustain such vigorous activity. Sustainability is often discussed in the context of a single or small number of resources, but these results indicate a need to move toward assessing sustainability for the community as a whole. The knowledge gained through the preliminary analyses reported here is a step toward this holistic view, and further analyses on subsets of this census will enable a deeper and more nuanced understanding of the activities that contribute to database proliferation, impact, and maintenance.

DATA AVAILABILITY STATEMENT

The data, scripts, and associated documentation for this article are archived and freely available in the Illinois Data Bank at https://doi.org/10.13012/B2IDB-4311325_V1. The author encourages corrections, reanalysis, reuse, and updating. Materials are also accessible on GitHub at https://github.com/1heidi/nar and may be updated since the time of this publication.

³https://www.coretrustseal.org/

⁴https://web.archive.org/web/20180418012723/http://scop.berkeley.edu/about/ ver=2.07

AUTHOR CONTRIBUTIONS

The author confirms being the sole contributor of this work and approved it for publication.

ACKNOWLEDGMENTS

The author would like to thank colleagues for helpful feedback on the manuscript, especially the Illinois Statistics Office for their comprehensive methods review, Hoa Luong

REFERENCES

- Agresti, A. (2007). An Introduction to Categorical Data Analysis, 2nd Edn. New York, NY: John Wiley & Sons.
- Aphalo, P. J. (2016). Learn R ... As You Learnt Your Mother Tongue. Leanpub. Available online at: https://leanpub.com/learnr
- Attwood, T. K., Agit, B., and Ellis, L. B. M. (2015). Longevity of biological databases. *EMBnet J.* 21:e803. doi: 10.14806/ej.21.0.803
- Baker, M. (2012). Databases fight funding cuts. *Nature* 489:19. doi: 10.1038/489019a
- Bastow, R., and Leonelli, S. (2010). Sustainable digital infrastructure: although databases and other online resources have become a central tool for biological research, their long-term support and maintenance is far from secure. *EMBO Rep.* 11, 730–734. doi: 10.1038/embor.2010.145
- Baxevanis, A. D. (2000). The molecular biology database collection: an online compilation of relevant database resources. *Nucleic Acids Res.* 28, 1–7. doi: 10.1093/nar/28.1.1
- Dalgaard, P. (2008). Introductory Statistics with R. New York, NY: Springer.
- Durinx, C., McEntyre, J., Appel, R., Apweiler, R., Barlow, M., Blomberg, N., et al. (2017). Identifying ELIXIR core data resources. *F1000Research* 5:2422. doi: 10.12688/f1000research.9656.2
- Ember, C., and Hanisch, R. (2013). Sustaining Domain Repositories for Digital Data: A White Paper. Available online at: http://datacommunity.icpsr.umich. edu/sites/default/files/WhitePaper_ICPSR_SDRDD_121113.pdf
- Fernández-Suárez, X. M., and Galperin, M. Y. (2013). The 2013 nucleic acids research database issue and the online molecular biology database collection. *Nucleic Acids Res.* 41, D1–D7. doi: 10.1093/nar/ gks1297
- Galperin, M. Y. (2006). The molecular biology database collection: 2006 update. Nucleic Acids Res. 34(Suppl. 1), D3–D5. doi: 10.1093/nar/gkj162
- Galperin, M. Y., and Cochrane, G. R. (2009). Nucleic acids research annual database issue and the NAR online molecular biology database collection in 2009. Nucleic Acids Res. 37(Suppl. 1), D1–D4. doi: 10.1093/nar/ gkn942
- Giannelli, F., Green, P. M., High, K. A., Sommer, S., Lillicrap, D. P., Ludwig, M., et al. (1991). Haemophilia B: database of point mutations and short additions and deletions—second edition. *Nucleic Acids Res.* 19(Suppl.), 2193–2220. doi: 10.1093/nar/19.suppl.2193
- Gupta, S., and Reddy, R. (1991). Compilation of small RNA sequences. Nucleic Acids Res. 19(Suppl.), 2073–2075. doi: 10.1093/nar/19.suppl.2073
- Guthrie, K., Griffiths, R., and Maron, N. (2008). Sustainability and Revenue Models for Online Academic Resources. Ithaka. Available online at: http://www.sr. ithaka.org/wp-content/uploads/2015/08/4.15.1.pdf
- Helmy, M., Crits-Christoph, A., and Bader, G. D. (2016). Ten simple rules for developing public biological databases. *PLoS Comput. Biol.* 12:e1005128. doi: 10.1371/journal.pcbi.1005128
- Hicks, D., Wouters, P., Waltman, L., de Rijcke, S., and Rafols, I. (2015). Bibliometrics: the leiden manifesto for research metrics. *Nat. News* 520:429. doi: 10.1038/520429a
- Holdren, J. P. (2013). Increasing Access to the Results of Federally Funded Scientific Research. Office of Science and Technology Policy. Available online at: http://web.archive.org/web/20160115125401/https://www.whitehouse.gov/ sites/default/files/microsites/ostp_public_access_memo_2013.pdf

for careful curation of the dataset, and Colleen Fallaw for feedback on the manuscript and documentation as well as independent verification that the deposited R code executed as expected.

SUPPLEMENTARY MATERIAL

The Supplementary Material for this article can be found online at: https://www.frontiersin.org/articles/10.3389/frma. 2018.00018/full#supplementary-material

- Imker, H. (2018). Molecular Biology Databases Published in Nucleic Acids Research between 1991–2016. University of Illinois at Urbana-Champaign. doi: 10.13012/B2IDB-4311325_V1
- Jeanpierre, C., Béroud, C., Niaudet, P., and Junien, C. (1998). Software and database for the analysis of mutations in the human WT1 gene. *Nucleic Acids Res.* 26, 271–274. doi: 10.1093/nar/26.1.271
- Jonkers, K., Derrick, G. E., Lopez-Illescas, C., and Van den Besselaar, P. (2014). Measuring the scientific impact of E-research infrastructures: a citation based approach? *Scientometrics* 101, 1179–1194. doi: 10.1007/s11192-014-1411-7
- Kalumbi, D., and Ellis, L. M. (1998). The demise of public data on the web? Special features. Nat. Biotechnol. 16, 1323–1324.
- Kirlew, P. W. (2011). Life science data repositories in the publications of scientists and librarians. *Issues Sci. Technol. Librariansh.* 65, 40–60. doi: 10.5062/F4X63JT2
- Leydesdorff, L., Bornmann, L., Comins, J. A., and Milojević, S. (2016). Citations: indicators of quality? The impact fallacy. *Front. Res. Metrics Analyt.* 1:1. doi: 10.3389/frma.2016.00001
- MacRoberts, M. H., and MacRoberts, B. R. (2018). The mismeasure of science: citation analysis. J. Assoc. Inform. Sci. Technol. 69, 474–482. doi: 10.1002/asi.23970
- Marcial, L. H., and Hemminger, B. M. (2010). Scientific data repositories on the web: an initial survey. J. Am. Soc. Inform. Sci. Technol. 61, 2029–2048. doi: 10.1002/asi.21339
- Martone, M. (ed.). (2014). Joint Declaration of Data Citation Principles FINAL. FORCE11. Available online at: https://www.force11.org/datacitationprinciples
- Mayernik, M. S., Hart, D. L., Maull, K. E., and Weber, N. M. (2017). Assessing and tracing the outcomes and impact of research infrastructures. J. Assoc. Inform. Sci. Technol. 68, 1341–1359. doi: 10.1002/asi.23721
- Mayo, C., Vision, T. J., and Hull, E. A. (2016). The location of the citation: changing practices in how publications cite original data in the dryad digital repository. *Int. J. Digit. Curat.* 11:150. doi: 10.2218/ijdc.v11i1.400
- Merali, Z., and Giles, J. (2005). Databases in peril. *Nature* 435, 1010–1011. doi: 10.1038/4351010a
- Mooney, H. (2011). Citing data sources in the social sciences: do authors do it? Learn. Publish. 24, 99–108. doi: 10.1087/20110204
- Neumann, J., and Brase, J. (2014). DataCite and DOI names for research data. J. Comput. Aided Mol. Des. 28, 1035–1041. doi: 10.1007/s10822-014-9776-5
- OECD (2017). Business Models for Sustainable Research Data Repositories. OECD. doi: 10.1787/302b12bb-en
- Pavelin, K., Cham, J. A., de Matos, P., Brooksbank, C., Cameron, G., and Steinbeck, C. (2012). Bioinformatics meets user-centred design: a perspective. *PLoS Comput. Biol.* 8:e1002554. doi: 10.1371/journal.pcbi.1002554
- Rigden, D. J., Fernández-Suárez, X. M., and Galperin, M. Y. (2016). The 2016 database issue of nucleic acids research and an updated molecular biology database collection. *Nucleic Acids Res.* 44, D1–D6. doi: 10.1093/nar/gkv1356
- Schmidtke, J., and Cooper, D. N. (1992). A comprehensive list of cloned human DNA SEQUENCES-1991 update. *Nucleic Acids Res.* 20(Suppl.), 2181–2198. doi: 10.1093/nar/20.suppl.2181
- Southan, C., and Cameron, G. (2017). D2.1: Database Provider Survey Report for ELIXIR Work Package 2. Zenodo. doi: 10.5281/zenodo.576013
- Tol, P. (2012). Colour Schemes. SRON/EPS/TN/09-002 Issue 2.2. SRON Netherlands Institute for Space Research. Available online at: https://personal. sron.nl/~pault/colourschemes.pdf

- Vines, T. H., Albert, A. Y., Andrew, R. L., Debarre, F., Bock, D. G., Franklin, M. T., et al. (2014). The availability of research data declines rapidly with article age. *Curr. Biol.* 24, 94–97. doi: 10.1016/j.cub.2013.11.014
- Wada, K., Wada, Y., Ishibashi, F., Gojobori, T., and Ikemura, T. (1991). Codon usage tabulated from the genbank genetic sequence data. *Nucleic Acids Res.* 19(Suppl.), 1981–1986. doi: 10.1093/nar/19. suppl.1981
- Waltman, L., and Schreiber, M. (2013). On the calculation of percentilebased bibliometric indicators. J. Am. Soc. Inform. Sci. Technol. 64, 372–379. doi: 10.1002/asi.22775
- Wells, D., and Brown, D. (1991). Histone and histone gene compilation and alignment update. *Nucleic Acids Res.* 19(Suppl.), 2173–2188. doi: 10.1093/nar/19.suppl.2173
- Wickham, H. (2009). ggplot2: Elegant Graphics for Data Analysis. New York, NY: Springer-Verlag. doi: 10.1007/978-0-387-98141-3
- Wickham, H. (2017a). stringr: Simple, Consistent Wrappers for Common String Operations (R Package Version 1.2.0). Available online at: https://CRAN.Rproject.org/package=stringr
- Wickham, H. (2017b). tidyverse: Easily Install and Load "Tidyverse" Packages (R Package Version 1.1.1). Available online at: https://CRAN.R-project.org/ package=tidyverse

- Wickham, H., Francois, R., Henry, L., and Müller, K. (2017). *dplyr: A Grammar of Data Manipulation (R Package Version 0.7.4)*. Available online at: https:// CRAN.R-project.org/package=dplyr
- Wren, J. D. (2016). Bioinformatics Programs are 31-fold over-represented among the highest impact scientific papers of the past two decades. *Bioinformatics* 32, 2686–2691. doi: 10.1093/bioinformatics/btw284
- Wren, J. D., Georgescu, C., Giles, C. B., and Hennessey, J. (2017). Use it or lose it: citations predict the continued online availability of published bioinformatics resources. *Nucleic Acids Res.* 45, 3627–3633. doi: 10.1093/nar/ gkx182

Conflict of Interest Statement: The author declares that the research was conducted in the absence of any commercial or financial relationships that could be construed as a potential conflict of interest.

Copyright © 2018 Imker. This is an open-access article distributed under the terms of the Creative Commons Attribution License (CC BY). The use, distribution or reproduction in other forums is permitted, provided the original author(s) and the copyright owner are credited and that the original publication in this journal is cited, in accordance with accepted academic practice. No use, distribution or reproduction is permitted which does not comply with these terms.