

HOW MATH HELPS US PREDICT WATER FLOWS IN FORESTS

Katarina Zabret^{1,2*}, Mojca Šraj¹ and John T. Van Stan II³

¹ Faculty of Civil and Geodetic Engineering, University of Ljubljana, Ljubljana, Slovenia
² Institute for Water of the Republic of Slovenia, Ljubljana, Slovenia
³ Department of Biological, Geological, and Environmental Science, Cleveland State University, Cleveland, OH, United States











ELI, ELLA,

JACK







SAHANA AGE: 13 Water flows through forests in many ways, so it is difficult to understand and predict where and when it will flow. Understanding how water flows through forests is important, as it affects many of the services that forests offer to people, like lumber for houses and cleaner air. Water scientists (called hydrologists) have a way to reduce the complex water flow of a forest into something we can explain with simple math: they turn forests into buckets! In this article, we describe a forest "water park," where leafy and bark buckets fill and empty into each other or onto the forest floor. These buckets help us describe and predict water flows in forests using simple arithmetic and statistics. We focus on the flow of rainwater as it drains through the canopy to the ground, contributing water needed for tree growth and filling the groundwater that we drink.

HYDROLOGIST

Scientist, who studies water and its movement around the planet.

EVAPORATION

A major process in the water cycle that happens when liquid water turns into a gas.

REDUCTIONISM

Analyzing and describing a complex process in a simple way, so that humans can better understand a process and make predictions.

RAINFALL INTERCEPTION

The part of rain (or snow) that does not make it to the ground beneath plants, because some of it evaporates while passing through plants' leaves and branches.

THROUGHFALL

Rainwater that falls through gaps in the forest and that drips from leaves and branches to the ground.

WATER SCIENTISTS AND THEIR LOVE OF BUCKETS

Water is an important part of nature, our societies, and our individual lives. It is cycling all the time—from land to the clouds; returning as precipitation; filling rivers, lakes, and seas; recharging groundwater aquifers; forming surface runoff; wetting fields and forests; and watering plants and trees. This movement of water is called the water cycle and it is studied by scientists called **hydrologists**. Hydrologists observe the various water processes in nature, trying to understand and predict them. Some water flows are hard to follow—for example, it is hard to watch liquid water become an invisible gas through **evaporation**. This makes the water cycle difficult to understand and even more difficult to explain or predict. To think about these complex processes, hydrologists imagine that all these processes act as one big water park full of interconnected buckets. Some buckets are being filled with rainfall, others with snow, and some are already full of water, which starts to overflow.

This mental "model" of nature may sound crazy, but it is actually quite useful in helping us understand and manage water. How? Well, let us begin by admitting something obvious: nature is very complex, so it can be hard to understand and predict. Even when we focus on one important piece of the water cycle-like, "how does rain recharge the soil in a forest?"—a lot of complexity remains [1]. For example, to reach the soil, rainwater must pass through the forest's canopy, which has leaves and branches that stick out in all directions and angles (Figure 1A). At any point during a storm, rainwater could be stuck or moving or splashing anywhere throughout that forest canopy! How can we keep track of all the water-at all times during the storm and at all places in the canopy—to understand how much rain reaches the soil (Figure 1B)? We *cannot*, at least not without enormous expense and difficulty. But hydrologists using the "water park" approach investigate this complex process using a scientific technique called reductionism, which is a way to describe something complex in a simple way. All those branches and leaves can be thought of as buckets (Figure 1C)! No matter where the rainwater is sitting in the forest's canopy, it is now simply sitting in a bucket. When a canopy bucket fills up, the extra rainwater empties out onto the soil below. Another benefit of this reduction (turning a canopy into a bucket) is that we can now use math to describe the evaporation (E) process, called rainfall interception, with some simple arithmetic:

$$\mathbf{E} = \mathbf{R} - \mathbf{R}_{\mathrm{T}} - \mathbf{R}_{\mathrm{S}}$$

In this equation, evaporation from rainfall interception (E) is really hard to measure (in fact, hydrologists still have not figured out how to measure this consistently [2]), but each of the letters on the right side of the equation represent something we *can* measure directly. If we measure the rain (R) falling in an open area next to trees, the rain that drips to the ground beneath the trees as **throughfall** (R_T), and the

Figure 1

(A) A complex forest canopy. (B) In real life, the flow of rainwater through the canopy to the ground is a messy process. Blue arrows show rainfall and red arrows are evaporation. (C) Using reductionism, hydrologists can create a simple bucket model to make water flow in the forest easier to understand. This allows us to use simple math to describe the process of rainfall interception as the filling and emptying of the bucket.

STEMFLOW

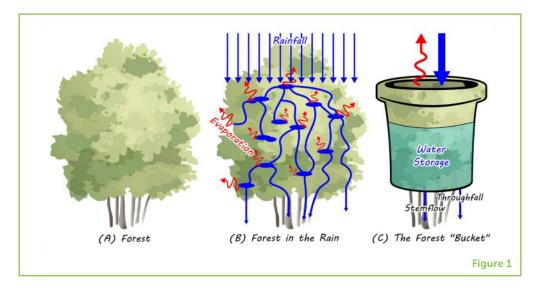
Rainwater that drains down the tree trunk to the forest floor.

VARIABLES

Characteristics, number, or quantity that can be measured or counted.

TRUNK DRAINAGE COEFFICIENT

The portion of rainfall that is captured by the canopy and drained to the trunk.



rain that drains down the tree trunks as $\ensuremath{\textit{stemflow}}\xspace$ (R_S), then we can estimate E.

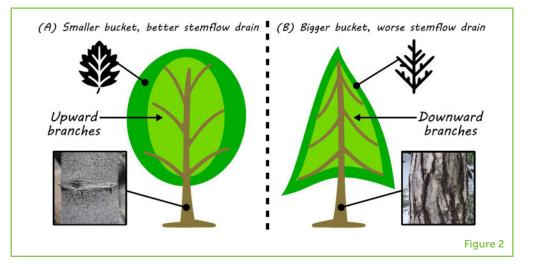
POKING HOLES IN HYDROLOGISTS' BUCKETS

Most of a hydrologists' buckets have a big hole at the top, so that storms can fill the buckets and evaporation can empty them. This is the case for a canopy bucket—the rain fills it up, while some water is constantly evaporating back into the atmosphere. But, to make the canopy bucket reduction more useful, we must poke two holes in it: one for throughfall and another for stemflow. These holes need to change based on how much water enters the canopy bucket over time. And all canopy buckets are not the same because there are many different kinds of trees.

Let us say that the bucket model is being used by hydrologists to understand and predict stemflow. The amount and timing of stemflow mostly depend on how much water the tree bucket can hold, how well the tree can drain rainwater to the trunk, and how the storm delivers the rainfall. All three of these categories are described by what are called variables, describing characteristics or values that can be measured or counted. For example, some trees have flat leaves, others have needles, and the leaves of some trees fall off during the winter. Trees can have a lot of trunks and branches or only one main trunk, and some trees have smooth bark while the others have thick, rough bark. All of these are different variables/tree properties that determine the size of the bucket and how well the canopy will drain rainwater to that bucket (Figure 2). That is a lot of properties, so let us reduce them all to a single number that will adjust the rainfall amount by the portion of rainfall that is captured by the canopy and drained to the trunk. Hydrologists call this the **trunk drainage coefficient** (p_t), and it can range from 0 to 100%! Thus, the bucket that overflows to make stemflow only receives the rainfall (R) times this coefficient,

Figure 2

Different types of trees have different canopy properties that affect the flow of rainwater to the ground. (A) This tree has a smaller water storage bucket that drains greater amounts of rainwater to the trunk, compared to the tree in (B), which has a larger water storage bucket that poorly drains rainwater to the trunk.



and minus the evaporation. Since the amount of water in the bucket (C) can sometimes be less than the total capacity of the bucket (S), we can adjust the evaporation rate [3]. Using math, we can write it like this:

$$\mathbf{R}_{\mathbf{S}} = (\mathbf{R} \times \mathbf{p}_{\mathbf{t}}) - (\mathbf{E} \times \mathbf{C}/\mathbf{S})$$

To estimate the evaporation rate, we need also information about the weather. Water will run down the trunk differently during a short, intense summer rainstorm, a long winter rainstorm, or a gentle spring drizzle. It is as if different holes are poked in the bucket depending on how much rain falls during the storm, how long it falls for, how much wind is blowing, whether it is warm or cold, and whether raindrops are large, small, numerous, or scattered. So, what is a useful way to deal with all these interacting conditions?

STATISTICS: CRAFTING BUCKETS FOR ALL WEATHER AND TREES

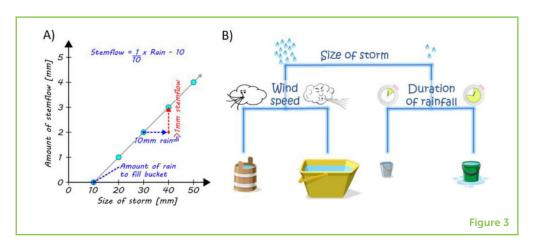
If we are not careful, all of these interacting forest and weather variables can turn our simple bucket water park back into a complex mess. Then, the equations we described above will seem too simple to be useful. But this does not happen because hydrologists pair these reductions with other mathematical methods, called statistics. This field of math helps us to make sense of large amounts of data, including its collection, organization, and analysis.

For example, hydrologists will often look to see if stemflow from a certain tree has a relationship with one weather variable, like the amount of rainfall. This relationship, called a correlation, can help us calculate the size of the bucket, how well the canopy drains rainwater to the trunk, and even how much evaporation occurs on the bark! Figure 3A shows an example tree that required 10 mm of rainfall to fill the canopy bucket and to get the bark wet enough to start stemflow

kids.frontiersin.org

Figure 3

Statistical analysis of stemflow data for an example tree. (A) A simple correlation plot between rainfall and stemflow that shows how a bucket can be sized (the lowest point on the horizontal axis) and the drainage coefficient estimated (blue and red arrows). **(B)** A simplification of a more complex statistical method, showing consideration of more variables in determining the most appropriate type of bucket [4]. Using more observations of stemflow across more types of storms, we can discover what types of buckets would be better for windy or calm conditions or for storms of different durations (longer or shorter).



flowing. Once stemflow began, the tree canopy could drain 1 mm of every additional 10 mm of rain to the trunk as stemflow. So, we now have the bucket size (10 mm) and the stem drainage coefficient (1/10 = 10%) for this tree!

This example uses only two variables, but we can look for correlations between stemflow and all the tree and weather variables at the same time, using more complex statistical methods. For example, hydrologists can use statistics to represent a tree canopy as different types of buckets according to different weather conditions (Figure 3B). In this way, hydrologists can still use the bucket concept even if the tree canopy responds differently in big windy storms compared to small windless storms. Using these methods, hydrologists can not only poke the right kinds of holes in the bucket, but they can also understand why some holes should be larger or why they should be positioned differently. These methods transform the messy reality of nature into the neat and orderly bucket water park.

THE IMPORTANCE OF HYDROLOGISTS' BUCKETS

Water is needed for all life on Earth, so it is no wonder that there is water all over our planet—including inside the Earth and inside us! It is therefore difficult to know where water is, how it moves around, and when it is where. Still, it is important to follow, understand, and predict the water cycle and how human actions will influence it. To reduce this complex water cycle into something we humans can follow, understand, and predict, the reductionist bucket approach is very useful. In this article, we focused on one type of bucket (the forest canopy) and one type of water flow that occurs during storms in the forest (stemflow). The forest bucket and its water flows are extremely important to understand because forests provide many services to humanity—from producing lumber used to build houses to cooling the air. Many of these services depend on the way water flows through the forest "water park." By reducing the complexity of the forest water cycle, hydrologists can describe those complex processes using math,

kids.frontiersin.org

which you now know is simple enough to be learned by kids all over the world!

ACKNOWLEDGMENTS

The paper was prepared as part of the activities at the UNESCO Chair of Water-related Disaster Risk Reduction, University of Ljubljana, Slovenia.

REFERENCES

- Allen, S. T., Aubrey, D. P., Bader, M. Y., Coenders-Gerrits, M., Friesen, J., Gutmann, E. D., et al. 2020. "Key questions on the evaporation and transport of intercepted precipitation," in *Precipitation Partitioning by Vegetation* (Cham: Springer). p. 269–80.
- 2. Coenders-Gerrits, M., Schilperoort, B., and Jiménez-Rodríguez, C. 2020. "Evaporative processes on vegetation: an inside look," in *Precipitation Partitioning by Vegetation* (Cham: Springer). p. 35–48.
- Rutter, A. J., Kershaw, K. A., Robins, P. C., and Morton, A. J. 1971. A predictive model of rainfall interception in forests, 1. Derivation of the model from observations in a plantation of Corsican pine. *Agric. Meteorol.* 9:367–84. doi: 10.1016/0002-1571(71)90034-3
- 4. Bezak, N., Zabret, K., and Šraj, M. 2018. Application of copula functions for rainfall interception modelling. *Water*. 10:995. doi: 10.3390/w10080995

SUBMITTED: 20 August 2021; ACCEPTED: 04 April 2022; PUBLISHED ONLINE: 27 April 2022.

EDITOR: Marco Aldi, Virginia Commonwealth University, United States

SCIENCE MENTORS: Patricia Welch Saleeby and Hana Maria Dobrovolny

CITATION: Zabret K, Šraj M and Van Stan JT II (2022) How Math Helps us Predict Water Flows in Forests. Front. Young Minds 10:762009. doi: 10.3389/frym.2022. 762009

CONFLICT OF INTEREST: The authors declare that the research was conducted in the absence of any commercial or financial relationships that could be construed as a potential conflict of interest.

COPYRIGHT © 2022 Zabret, Šraj and Van Stan. This is an open-access article distributed under the terms of the Creative Commons Attribution License (CC BY). The use, distribution or reproduction in other forums is permitted, provided the original author(s) and the copyright owner(s) are credited and that the original publication in this journal is cited, in accordance with accepted academic practice. No use, distribution or reproduction is permitted which does not comply with these terms.



YOUNG REVIEWERS

ELI, ELLA, JACK, AGE: 13

The article was easy to read and enjoyable. We were wondering why they used buckets and not jars or other containers, and the authors answered our question during the review.



ELLE, AGE: 12

My name is Elle, and I just turned 12 years old. I love cats, and wish I had one of my own. I love to dance, write, sing, read, and draw. I would like to become a lawyer when I am older. My favorite subjects in school have always been ELA and history. I have participated in the science fair all of my life, and I enjoy watching videos and reading articles to better understand the world around me. Fashion is a passion of mine too.



JOSI, AGE: 9

My name is Josi. I love to read and write stories. My favorite animals are pigs because they are really cute. Pink is my favortite color. Science is one of my favorite subjects along with math. For my science project this year, I explored the physics of a scooter because riding my scooter is a favorite activity of mine.

MANVI, AGE: 13

My name is Manvi Sharma and I live in Fort Worth, Tx. I like to read, play tennis, draw, and listen to music.



SAHANA, AGE: 13

Sahana was born in Canada and moved to the US when she was 4. She has a wide variety of interests and hobbies, but really loves math and science, spending extra time studying over the pandemic so that she could complete accelerated math courses. She is also active in student government, writes for the school newspaper and is helping put together the yearbook. In her spare time, she plays piano, ice skates and acts in her school theater productions.



KATARINA ZABRET

Katarina Zabret is a researcher involved in studies on water in our everyday life and on water—plants interaction. As a Ph.D. student she worked in an urban park, maintaining the measuring equipment and collecting data on rainfall, throughfall, and stemflow. By analyzing the data, she began to really appreciate how challenging field work could be during extreme weather conditions or due to interactions with animals. She also loves to use advanced statistical methods to get new insights into the collected data. *katarina.zabret@izvrs.si





MOJCA ŠRAJ

Mojca Šraj is an associate professor at the Faculty of Civil and Geodetic Engineering at the University of Ljubljana. She studied civil engineering at the same university and is now working as a hydrologist, which means her research is related to water. Her main areas of interest are floods, droughts, hydrological data analysis, water balance analysis, and hydrological modeling. She is particularly interested in rainfall interception by trees, which was also the topic of her Ph.D. thesis.



JOHN T. VAN STAN

John Van Stan is an ecohydrologist interested in what happens when plants and water meet during storms—rain, snow, sleet, or otherwise. He enjoys researching the roles that wet plants play in our Earth's energy balance, nutrient cycles, and landscape ecology. He is currently an associate professor at Cleveland State University, where he leads the Wet Plant Lab.