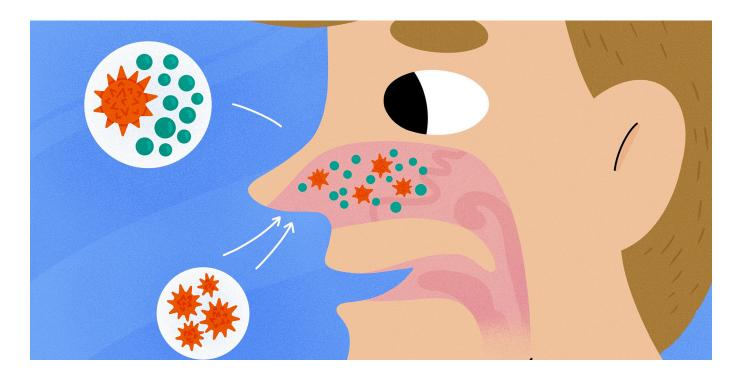
Frontiers | Frontiers for Young Minds



## **HOW THE NOSE RESPONDS TO SARS-COV-2, CELL BY CELL**

#### Faith Taliaferro<sup>1,2,3</sup>, Jaclyn M. Long<sup>1,2,3,4</sup> and José Ordovás-Montañés<sup>1,2,3,5,6\*</sup>

<sup>1</sup>Division of Gastroenterology and Nutrition, Boston Children's Hospital, Boston, MA, United States

<sup>2</sup>Broad Institute of Massachusetts Institute of Technology (MIT) and Harvard, Cambridge, MA, United States

<sup>3</sup>Ragon Institute of Massachusetts General Hospital (MGH), Massachusetts Institute of Technology (MIT) and Harvard, Cambridge, MA, United States

<sup>4</sup>Department of Immunology, Harvard Medical School, Boston, MA, United States

<sup>5</sup>Department of Pediatrics, Harvard Medical School, Boston, MA, United States

<sup>6</sup>Harvard Stem Cell Institute, Cambridge, MA, United States







KRITIKA AGE: 12



When people get infected with the SARS-CoV-2 virus, which causes COVID-19, why do some people get mildly sick while others get very sick? Although we know that SARS-CoV-2 enters the body via the nose and mouth, we do not fully understand how nasal cells respond to this infection or why some people get sicker than others. To answer these questions, we studied the immune response—the way the body fights infectious agents like bacteria and viruses-of cells from nasal swabs of healthy people and people with COVID-19. We found that nasal cells of very sick COVID-19 patients had a weaker immune response against the virus compared to that of cells from mildly sick patients, despite their virus levels being similar. Understanding how nasal cells interact with viruses and how their responses to infection

# are linked to how sick people get can help us better identify and manage the effects of viral infection.

Have you ever gotten sick at the same time as a friend, with a runny nose, cough, or chills, maybe by catching the same cold at school? A cold is actually a viral infection that can be caused by hundreds of different kinds of viruses, including coronaviruses. Even though you both caught the same cold, you might be sick for a week while your friend feels better in a few days. Why did you get sicker than your friend? Did your friend's cells respond differently to infection than yours did? This difference in responses between individuals has also been seen with other respiratory viruses, including SARS-CoV-2 and the disease it causes, COVID-19 [1, 2]. We studied cells from nasal swabs of people without COVID-19 as well as people with mild or severe COVID-19, to better understand people's varying responses to the virus and how these responses influence how sick people might get after infection.

## LOOKING AT THE NOSE CELL BY CELL

To study the immune response of nasal cells infected with SARS-CoV-2, we used a technology called **single-cell RNA sequencing** (scRNA-seq) (Figure 1). While this may sound complicated, this technology simply lets us take a bunch of cells from nasal swabs and analyze them, cell by cell [3]. To illustrate, imagine a fruit salad with apples, pomegranates, and grapes. We can count how many of each type of fruit we have, determine which fruits have seeds, or compare how each fruit tastes. scRNA-seq lets us do something similar with mixtures of cells, allowing us to describe their similarities and differences by measuring what each cell is doing at a certain time. We do this by counting the mRNA molecules in individual cells, which tell us about that cell's activity.

To make this clear, let us take a step back. Every human cell with a nucleus contains **DNA**—the genetic material passed down by our parents. **Genes** are bits of DNA that tell cells what to do—whether they should make a person's eyes blue versus brown, or whether a cell should become a heart cell or a lung cell. The instructions in a cell's genes are conveyed to the cell in the form of a message molecule called **messenger RNA (mRNA)**. When a cell makes mRNA from a gene, it is said to be "expressing" that gene. The "single" part of "single-cell RNA sequencing" means we can study each cell one by one, while the "sequencing" part means we can read each cell's mRNA to figure out what the cells are doing. Studying **gene expression** in this way can tell us what types of cells are present in a tissue, what they are doing there, and how healthy or sick those cells are. This powerful technology allowed us to see what nasal cells were doing in healthy and sick people.

#### SINGLE-CELL RNA SEQUENCING (scRNA-seq)

A technology used to study cells' behavior on a cell-by-cell basis, by studying their gene expression.

#### DNA

A molecule found in all living cells that contains genetic information instructing cells on what to do.

#### GENE

A specific part of DNA that contains instructions telling cells what to do or what type of cells to become.

#### MESSENGER RNA (mRNA)

A molecule found in all living cells that is produced during gene expression.

#### **GENE EXPRESSION**

The process by which a gene's information is expressed by a cell, where it is used to make RNA or protein that help that cell fulfill certain functions.

#### Figure 1

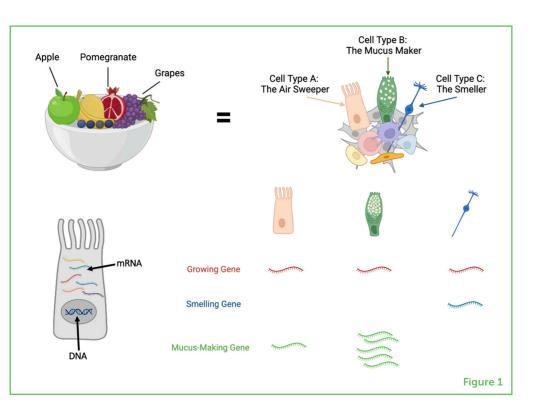
Using single-cell RNA sequencing, we can study gene expression on a cell-by-cell basis within a tissue or a mixture of cells. Counting the mRNA messages in each cell allows us to determine what kinds of cells are present and what those cells are doing. The scRNA-seq technology is similar to analyzing a fruit salad by studying the pieces of fruit one by one.

#### **IMMUNE RESPONSE**

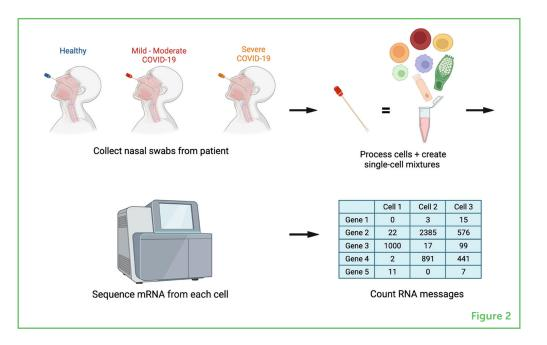
The reaction the body launches to recognize and defend itself against viruses, bacteria, and foreign substances.

#### Figure 2

To study the immune responses of nasal cells from people with or without COVID-19, we collected nasal swabs from these individuals and processed the swabs to isolate the cells from them. The gene expression of individual cells within these mixtures was then analyzed using a machine called a sequencer, which counted each cell's mRNA messages. The results tell us which cells were present and what those cells were doing.



We collected nasal swabs from over fifty people who visited the hospital (Figure 2). Swabs were classified based on whether the person had COVID-19 or not, and if they did, how bad they had it. We isolated cells from the swabs and used scRNA-seq to count how many specific RNA molecules each cell contained, as well as to read those messages to give us a look at their gene expression. This helped us determine how the nasal cells were responding to infection, known as their **immune response**. But what is an immune response, exactly?



### WHAT IS AN IMMUNE RESPONSE?

The immune response is the reaction the immune system mounts to protect a person exposed to potentially harmful organisms, like bacteria and viruses. The immune system recognizes certain "danger" proteins on the surfaces of these organisms, which signal that these organisms must be removed. You are probably familiar with the immune response that occurs when you get vaccinated against flu, for example. Vaccination trains the immune system to recognize and attack the virus before you actually catch it.

One of the first steps infected cells take is to release a substance called **interferon**, which tells other cells to fight back and stop the virus, thus "interfering" with its ability to spread. Interferon prompts cells to express certain genes, including virus-fighting genes called **antiviral genes**, which can help stop the virus from spreading and strengthen the immune response. In our work, we investigated what the immune response looked like in the nasal cells of healthy people and those fighting COVID-19, and whether there were any observable differences.

## INVESTIGATING CELLULAR RESPONSES TO SARS-CoV-2 INFECTION

We used scRNA-seq to analyze the immune response of nasal cells from swabs taken from healthy people or people with mild or severe COVID-19, to try to understand why some people got very sick and others did not. In comparing gene expression, we found that cells from people who were mildly ill and those who were severely ill both showed higher levels of interferon-related antiviral genes compared to cells from healthy people. This illustrates that the infected cells were trying to defeat the virus, which is what we expect to happen. Cells from people with mild COVID-19 showed high levels of antiviral genes. However, cells from people with severe COVID-19 showed *lower* levels of these antiviral genes, even early on during the infection. In some cases, these cells even behaved like those from healthy patients—as if they were not fighting a virus at all! Because these cells were having difficulty responding to the virus, the immune response in these people was not very strong, which seemed to result in these individuals getting very sick. On the other hand, when the cells could fight back by initiating a strong immune response, individuals seemed to get only mildly sick.

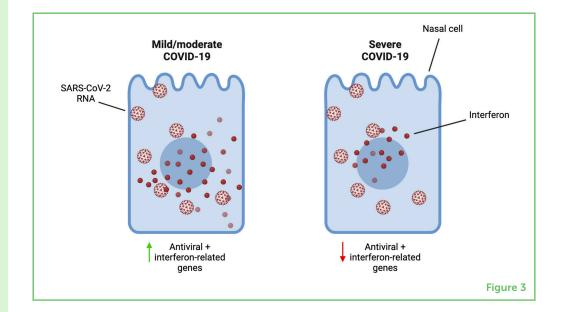
You might be wondering, "What if the really sick people just had to fight off more virus than the slightly sick people?" Surprisingly, we found that even when the levels of virus were the same, individuals with severe COVID-19 still had a much weaker immune response overall (Figure 3). This might be because the nasal cells from individuals with severe COVID-19 are impaired in some way,

#### **INTERFERON**

A substance made by the immune system that helps defend the body against viruses by stopping their spread, while signaling to other cells to do the same.

#### **ANTIVIRAL GENES**

Genes that help limit the spread of viruses within the body when expressed. preventing them from responding strongly to the virus through antiviral gene expression.



We also wondered what types of nasal cells were getting infected with SARS-CoV-2. As we mentioned earlier, scRNA-seq let us determine which types of cells were present in the nasal swabs, based on their gene expression. We found that a large portion of the infected nasal cells were ciliated cells, goblet cells, and secretory cells. Ciliated cells are like cellular brooms that help sweep things out of the respiratory system, using tiny hair-like structures called cilia. Secretory and goblet cells secrete mucus, which helps trap viruses, bacteria, or allergens and move them out of the body. The fact that these cells were the ones infected most often might indicate that these cell types are especially good at helping the virus spread.

Although we are now aware of the differences in immune responses between healthy people and those experiencing varying severities of COVID-19, there are still unanswered questions waiting for curious minds like yours to help answer them. For instance, we still do not know why this difference in immune response is happening in the first place, whether this difference depends on other factors (like age), or why the interferon response varies so significantly between individuals. We also do not know how COVID-19 vaccines might influence this initial immune response, or how these responses might differ in other cell types or parts of the body besides the nose. More work on this immune response and the reasons why it might vary between individuals will need to be done by future scientists like you.

## **CONCLUSION**

So, why do some people get mildly sick with COVID-19 while others get really sick? We think it has to do with how well their nasal

Despite having similar levels of SARS-CoV-2 RNA in the nose (meaning similar levels of virus), individuals with mild COVID-19 showed strong expression of antiviral and other interferon-related genes, while individuals with severe COVID-19 showed much lower expression of these genes. This signifies that the nasal cells of people who developed severe COVID-19 failed to mount a strong immune response to the virus.

cells can launch an immune response. In response to SARS-CoV-2, some individuals' nasal cells cannot express enough antiviral and interferon-related genes, thus preventing them from ringing the alarm to alert other cells to fight. This results in a weakened immune response, which causes these people to get severely sick. However, some people's nasal cells *can* launch a robust immune response, so they only get mildly sick.

As we learn more about viruses such as SARS-CoV-2 or influenza, it is important that we work to decipher the immune response on a cellular level, to better understand why and how people get sick. Studying how cells respond to viruses will not only help us learn more about the viruses themselves but might also teach us how to help people affected by them. Going forward, we hope that this work will lead to treatments that improve the lives of people dealing with viral infections.

## **ORIGINAL SOURCE ARTICLE**

Ziegler, C. G. K., Miao, V. N., Owings, A. H., Navia, A. W., Tang, Y., Bromley, J. D., et al. 2021. Impaired local intrinsic immunity to SARS-CoV-2 infection in severe COVID-19. *Cell* 184: 4713–33.e22. doi: 10.1016/j.cell.2021.07.023.

## ACKNOWLEDGMENTS

We thank the authors of the original research paper for their scientific research on immune responses to SARS-CoV-2 infection. We especially thank the study participants and their families for making such contributions possible. Figures in this paper were made using BioRender.com.

## REFERENCES

- Guan, W. J., Ni, Z. Y., Hu, Y., Liang, W. H., Ou, C. Q., He, J. X., et al. 2020. Clinical characteristics of coronavirus disease 2019 in China. *N. Engl. J. Med.* 382:1708–20. doi: 10.1056/NEJMoa2002032
- Huang, C., Wang, Y., Li, X., Ren, L., Zhao, J., Hu, Y., et al. 2020. Clinical features of patients infected with 2019 novel coronavirus in Wuhan, China. *Lancet* 395:497–506. doi: 10.1016/S0140-6736(20)30183-5
- Kolodziejczyk, A. A., Kim, J. K., Svensson, V., Marioni, J. C., and Teichmann, S. A. 2015. The technology and biology of single-cell RNA sequencing. *Mol. Cell* 58:610–20. doi: 10.1016/j.molcel.2015.04.005

SUBMITTED: 03 June 2022; ACCEPTED: 21 February 2023; PUBLISHED ONLINE: 09 March 2023.

kids.frontiersin.org

**EDITOR:** Sara Busatto, Boston Children's Hospital and Harvard Medical School, United States

#### SCIENCE MENTOR: Jingyuan Zhang

**CITATION:** Taliaferro F, Long JM and Ordovás-Montañés J (2023) How the Nose Responds to SARS-CoV-2, Cell by Cell. Front. Young Minds 11:961113. doi: 10. 3389/frym.2023.961113

**CONFLICT OF INTEREST:** The authors declare that the research was conducted in the absence of any commercial or financial relationships that could be construed as a potential conflict of interest.

**COPYRIGHT** © 2023 Taliaferro, Long and Ordovás-Montañés. This is an open-access article distributed under the terms of the Creative Commons Attribution License (CC BY). The use, distribution or reproduction in other forums is permitted, provided the original author(s) and the copyright owner(s) are credited and that the original publication in this journal is cited, in accordance with accepted academic practice. No use, distribution or reproduction is permitted which does not comply with these terms.

## **YOUNG REVIEWERS**

## CAROLINE, AGE: 15

Hello! I am Caroline and I am 15 years old. I really enjoy biology, chemistry, and math. I am interested in studying medicine, specifically immunology. Aside from school, I play violin and like to read. Something else I like to do in my free time is creative writing. I am excited about the opportunity to serve as a young reviewer.

#### KRITIKA, AGE: 12

I am a 12-year-old going to 7th grade. Science is my favorite subject. I love doing experiments, we grow chicken eggs in the incubator and look at the embryos under a light to see when they will hatch. I want to become a veterinary doctor because I want to take care of animals, and I want to have a farm 1 day with horses. My hobbies are taking my dog for a walk, feeding our chickens, parakeets, and Japanese quails. I love reading books and my favorite books are Harry Potter and Keeper of The Lost Cities.



Hi my name is Madeline and I am going into the 8th grade at the Boston Latin School. I enjoy reading, drawing, and playing sports. I am interested in a career in biology and science. My love for science first began last school year when I did my science fair project about mushrooms. I think mushrooms are fascinating!









## **AUTHORS**

#### FAITH TALIAFERRO

Faith Taliaferro is a research assistant in the Ordovás-Montañés lab at Boston Children's Hospital in Boston, MA, where she studies inflammation and how cells within the nose might remember previous inflammatory events in response to flu. She is an engineer turned budding immunologist, having earned her bachelor's degree in mechanical engineering and applied mechanics at the University of Pennsylvania.

#### JACLYN M. LONG

Jaclyn Long is a Ph.D. candidate in the immunology program at Harvard Medical School. She grew up in Massachusetts and attended Northeastern University for her undergraduate studies, where she completed degrees in bioengineering and biology and did research on the immune system. As a graduate student, she now works in the labs of José Ordovás-Montañés and Arlene Sharpe. Her research is focused on how we develop immune memory of viral infections in the nasal mucosa.

#### JOSÉ ORDOVÁS-MONTAÑÉS

Dr. José Ordovás-Montañés, Ph.D. is a principal investigator at Boston Children's Hospital. He received his B.A. in biology from Tufts University, and Ph.D. from Harvard University, where he studied how the nervous system and the immune system function together as the principal sensory interfaces between the internal and external environments. As a Damon Runyon Postdoctoral Fellow at MIT, the Broad Institute, and the Ragon Institute, he discovered how human stem cells can be shaped by, and remember, inflammation. Jose started his group in 2019, and they seek to understand the principles of how inflammation drives immunological memory in human barrier tissues like the nasal mucosa. \*jose.ordovas-montanes@childrens.harvard.edu

