



Providing Humans With Practical, Best Practice Handling Guidelines During Human-Cat Interactions Increases Cats' Affiliative Behaviour and Reduces Aggression and Signs of Conflict

Camilla Haywood^{1†}, Lucia Ripari^{2†}, Jo Puzzo¹, Rachel Foreman-Worsley² and Lauren R. Finka^{1,2*}

OPEN ACCESS

Edited by:

Benjamin Hart, University of California, Davis, United States

Reviewed by:

Harriet Ritvo, Massachusetts Institute of Technology, United States V. Wensley Koch, Retired, Loveland, United States

*Correspondence:

Lauren R. Finka lauren.finka@ntu.ac.uk

[†]These authors have contributed equally to this work

Specialty section:

This article was submitted to Veterinary Humanities and Social Sciences, a section of the journal Frontiers in Veterinary Science

> **Received:** 24 May 2021 **Accepted:** 28 June 2021 **Published:** 23 July 2021

Citation:

Haywood C, Ripari L, Puzzo J, Foreman-Worsley R and Finka LR (2021) Providing Humans With Practical, Best Practice Handling Guidelines During Human-Cat Interactions Increases Cats' Affiliative Behaviour and Reduces Aggression and Signs of Conflict. Front. Vet. Sci. 8:714143. doi: 10.3389/fvets.2021.714143 ¹ Battersea Dogs and Cat Home, London, United Kingdom, ² Animal, Rural and Environmental Sciences, Nottingham Trent University, Nottingham, United Kingdom

The importance of animals' experiences and associated comfort during Human-Animal Interactions (HAI), and particularly Animal Assisted Interventions (AAI), are increasingly recognised. However, there remains a paucity of published research, particularly concerning less formal but frequent HAIs to which companion animals are typically exposed, such as stroking or petting. Additionally, few practical evidence-based guides to facilitate humans' optimal animal handling and interaction in these contexts exist. A simple set of Human-Cat Interaction (HCI) guidelines were therefore created, with the aim to enhance domestic cats' comfort during generic HCl contexts. Based around a "CAT" acronym, guidelines focused on providing the cat with choice and control ("C"), paying attention ("A") to the cats' behaviour and body language and limiting touch ("T"), primarily to their temporal regions. Guidelines were presented to human participants during a brief training intervention, and guideline efficacy was subsequently assessed. Domestic cats available for rehoming at Battersea Dogs and Cats Home, UK (n = 100) were filmed during interactions with novel members of the public (n = 120). Cats were exposed to a maximum of six, 5-min interaction sessions, balanced across "control" (interactions with humans pre-training) and "intervention" conditions (interactions with humans post-training). For each observation, cat behaviour and posture were coded and humans' cat-directed behaviour rated on the degree to which it reflected best practice principles. Data were extracted from a total of 535 observations and average human interaction ratings and cat behaviour values compared between control and intervention conditions via paired Wilcoxon tests. Compared to the control, humans' interaction styles were rated as significantly more closely aligned with best practice principles in the intervention condition. Cats also displayed significantly greater frequencies and/or durations of affiliative and positively-valenced behaviours in the intervention. In contrast, cats in the control displayed significantly greater frequencies of human-directed aggression, in addition to greater frequencies and/or durations of behaviours associated with conflict

1

and negative valence. Results demonstrate the positive impact of practical interaction guidelines on cats' social behaviour and comfort during HCI, with the potential to improve cats' general experiences during interactions, reduce human-directed aggression and ultimately improve cat-human relationships.

Keywords: human animal interactions, animal assisted interventions, cattery management, petting, gentling, felis silvestris

INTRODUCTION

As scientific interest in the value of Human Animal Interactions (HAIs) grows, our understanding of their dynamics and associated impacts to both human and animal parties increases. Over the past several decades, pet ownership and various forms of HAI, including Animal Assisted Interventions (AAIs), have been investigated for their potential benefits to humans' physical and mental health, in addition to their support of children's learning, literacy and the development of prosocial behaviour [see reviews by Barker and Wolen (1), Brelsford et al. (2)]. In this regard, however, the general body of literature remains largely anthropocentric, with considerations for animals' perspectives in HAI contexts gaining traction comparatively recently [e.g., (3, 4)]. Historically, investigation into the impacts of HAIs on animals has been limited to agricultural contexts, with a heavy emphasis on animal productivity and predominantly negative aspects of wellbeing, such as stress, fear and anxiety [e.g., (5-7)]. Few studies have sought to investigate the benefits of HAIs for animals or explored the impact of HAIs on companion populations.

Despite their limited representation within welfare-based HAI literature, companion animals' social significance within human society [e.g., (8, 9)] means their interactions with humans likely represent a substantial portion of all HAIs taking place. For species such as domestic cats, the majority of these HAIs likely occur with their caregivers in the domestic home or animal rescue/rehoming environment. During HCIs, cats can be observed displaying a range of affiliative behaviours (e.g., a vertically raised tail on approach, purring, kneading and rubbing against the person), which are generally assumed to be indications of their enjoyment of, and willingness to participate in, HCI (10–12). In both home and rehoming centre contexts, cats may also show preferences for human interaction over food and toys (13), suggesting the potential value of HCI to individuals.

However, it is not appropriate to assume that HCIs are always of mutual benefit to both parties. For example, the relatively high occurrence of cat human-directed aggression amongst catowning households (14–16) is potentially indicative of cats' discomfort during HCI. In a large survey of Brazilian cat owners (15), cat aggression was reported by almost 50% of respondents and was most likely to occur in situations where owners were directly interacting with their cats in a social context (such as during petting or play). Aggressive responses were also more likely to occur amongst cats described as "disliking" petting. At the same time, a lack of aggressive response does not necessarily imply enjoyment, or an absence of negative experience for the cat, as significantly higher faecal cortisol metabolite levels were found amongst cats that were described as "tolerating" rather than actively "liking" or "disliking" being stroked (17).

Cats' desire for, and experiences during HCI are likely to be context dependent and moderated by their individual characteristics (such as temperament), in addition to the behaviour and characteristics of the human. For example, in novel environments or stressful situations, cats tend to seek out physical places of safety and security (18), and even otherwise friendly cats may prioritise these resources over social interactions with humans, particularly during periods of habituation. In a shelter environment, both fearful and frustrated cats may benefit from regular HCI, but only if humans are perceived as a positive (non-threatening) stimulus [e.g., (19, 20)]. Otherwise, human proximity and associated HCI may have negative, or at the least less positive, impacts on well-being [e.g., (19, 21)], particularly if the cat does not have the option to effectively "opt in" or "opt out" of the HCI [e.g., (19)].

Cats are also likely to value choice and control during HCI and to prefer humans that are sensitive to their behavioural responses and associated needs. Amongst well-socialised cats, individuals tend to prefer to interact with humans that do not approach them when they are resting, nor follow them when they are attempting to retreat, but instead adopt a lowered (cat height) position and vocalise to them [e.g., (22)]. Cats also tend to prefer HCI that they themselves initiate, and will respond more positively to humans that are generally more responsive to their requests for interaction (23). Finally, cats appear to have preferences for the regions of their bodies that are touched during HCI. Stimulation of cats' temporal regions is likely to induce more positive responses, whilst stimulation of the caudal region may have the opposite effect (11, 24). In contrast, stimulation to the cats' perioral, flank, stomach, and back areas may show more varied responses, depending on the their individual preference (11). The provision of sufficient autonomy and the importance of observing animals' reactions during HAI are thus fundamental to ensuring relationships with humans have a positive impact on animals (25).

With the growing popularity of cats being included in HAI outside of the domestic home, cats are being exposed to HCI across increasingly diverse landscapes, in novel environments, with novel people. For example, the involvement of cats within both educational and therapeutic forms of AAI appears to be on the rise. These range from cats being placed with families to provide social and emotional support to children diagnosed with Autism Spectrum Disorder (26), to cats housed in shelters being visited and read to by children [e.g., (27)], and cats visiting care facilities to provide emotional and physical health benefits

to the ill and elderly (28, 29). Initially a Japanese phenomenon (30), the growing international popularity of Cat Cafés present an additional (non-interventional) context, where cats are exposed to HCI for humans' benefit. Concerns over the negative impacts of Cat Cafés to cats (e.g., due to their being constantly handled by unfamiliar humans) have been raised (31, 32). Similar sentiments are also increasingly echoed in relation to the broader welfare implications of the inclusion of both companion and non-companion animals in HAIs such as AAI (33, 34), but also animal-based tourism (32).

To ensure HCI are enjoyable for cats, an understanding of their desire for, and preferences during, HCI are crucial. Evidence-based guidelines that translate these preferences into practical, species-specific and easy to implement actions are however missing, particularly outside of formal veterinary handling contexts [e.g., (35, 36)]. The development of simple, generic cat-interaction guidelines could therefore be extremely useful in supporting cats' well-being and enjoyment during all forms of HCI, including those that occur in the domestic home and rehoming centres, but also those taking place in interventional (i.e., AAI) and other tourism based contexts (e.g., Cat Cafes).

The purpose of the current study was to therefore test the efficacy of a set of "best practice" informed human catinteraction guidelines, when introduced to humans during a brief training intervention. Efficacy was primarily determined via the objective quantification of cats' behavioural responses during HCI, focusing on their human-directed social behaviour (both agonistic and affiliative), as well as more general indicators of comfort (e.g., behaviours linked to positive and negative affect and/or conflict). To maximise general efficacy, the guidelines were designed to be sufficiently generic to enable crosscontext application and to be usable by individuals without professional knowledge of cat behaviour. For this study, we therefore assessed guideline efficacy when applied by general members of the public within a rehoming centre context. This provided the additional benefit of easily controlling for human-familiarity and environmental effects during HCI. Given that cats' temperament can differentially mediate the wellbeing impact of HCI in shelter settings (19), we also sought to determine whether individuals might benefit more or less from humans' implementation of the guidelines, depending on the cats' temperament. For example, cats with emotional predispositions toward anxiety and/or frustration during HCI, might be predicted to respond relatively more positively (or at least less negatively) when humans followed the guidelines. In contrast, highly gregarious cats might be less sensitive to differences in humans' handling styles and therefore show little difference between conditions.

Overall, the guidelines encouraged a more hands-off or restrictive approach than most people might prefer when petting cats. In the rehoming context, the initial HCI between prospective adopters and cats are likely crucial to peoples' decision making. Therefore, to ensure that the guidelines could be effectively applied in this context without negatively affecting rehoming rates, we also sought to assess their effect on peoples' perceptions of individual cats during HCIs. Specifically, our aims were to:

- i) Determine whether the training intervention had a positive impact on the general handling styles cats were exposed to (i.e., did intervention handling align more closely to best practice principles, compared to the control?)
- ii) Determine whether the training intervention had a positive impact on the behavioural responses of cats during HCI (i.e., did cats respond more positively and less negatively toward participants in the intervention condition?)
- iii) Determine whether the temperament of the cat moderated the impact of the intervention on their behavioural responses (i.e., depending on their temperament, did some cats display relatively more positive and less negative behaviours in the intervention condition?)
- iv) Determine whether adherence to a potentially more restrictive form of HCI might negatively impact humans' impressions of cats (i.e., did participants rate cats less positively during the intervention condition?).

METHODS

All supplementary materials are available via https://doi.org//10. 6084/m9.figshare.14828397.

Development of the "CAT" Interaction Guidelines

The interaction guidelines were developed by author LF and aimed to reflect current best practice methods of interactions with cats, informed by a combination of expert opinion (e.g., LF and colleagues) and the (limited) published evidence on this topic [e.g., (11, 22-24)]. Based around a "CAT" acronym, the guidelines aimed to provide a memorable and easy to implement set of instructions for people to follow during all HCI contexts, with the exception of situations requiring specific handling for formal veterinary procedures or specific husbandry activities. The "C" represented providing the cat with Choice and Control during the HCI, enabling them to both "opt in" and "opt out." The "A" encouraged people to pay attention to the cats' behavioural and postural responses during interactions, and to moderate their behaviour accordingly. The "T" encouraged people to restrict their touching of cats primarily to the cats' temporal regions (see Table 1).

Data Collection

Data collection took place at Battersea Dogs and Cats Home, Battersea, London, UK between 20th January and 13th March 2020 and was carried out by authors LF, RFW, CH and JP. Participants were recruited on a voluntary basis via an online advert circulated on social media, with a similar version also sent directly to Battersea's LinkedIn contacts. Participant contact details were collected for the purposes of arranging testing slots only. Upon arrival, each person was allocated a reference number so that the subsequent study data collected could be fully anonymised. Participants were given a short verbal introduction to the study but were not told of the

С	Provide the cat with choice and control during the interaction								
choice and control	• While remaining in your seated position, gently offer your hand to the cat, allow the cat to approach you, and let them choose if they want to interact with you or not								
	If the cat wants to be touched, he or she will rub against you. If they don't make contact, avoid stroking the cat								
	 Allow the cat to move away from you if they choose, and don't be tempted to follow after them 								
	• Allow the cat to control how much you stroke them. If stroking the cat, briefly pause every 3–5 s to "check in" with the cat–when you stop stroking them, do they rub against you to ask for more? If not, they may be ready for a break								
A attention	Pay attention to the cat's behaviour and body language								
	The following are signs that the cat may need a little break:								
	The cat turns it head or moves away from you								
	Their ears become flattened or rotate backwards								
	They shake their head								
	The fur on their back appears to ripple								
	They lick their nose								
	They go a bit still, and stop purring or rubbing against you								
	They sharply turn their head to face you or your hand								
	 They suddenly start grooming themselves, lasting only a few seconds 								
	Their tail twitches or 'swishes' vigorously, usually when held horizontally or close to the ground								
T touch	Think about where you're touching the cat								
	 Most friendly cats will prefer being touched at the base of their ears, around their cheeks, and some also under their chin, so try to stick mainly to these areas 								
	• Avoid the base of their tail and tummy, and be cautious then touching the cat's back, flank, legs, and tail-pay close attention to their body language to see if they appear comfortable								

TABLE 1 | A summary of the key principles of the "CAT" interaction guidelines explained to participants during the training intervention.

specific study aims (i.e., to investigate the impact of the training intervention on cats' behaviour). Participants were asked to complete a short survey that included very basic demographic questions (i.e., age and gender), in addition to several questions about cat ownership and experiences with cats. The second part of the questionnaire included the 44-item Big Five Inventory (BFI) to assess human personality (37) (see **Supplementary File 1** for a copy of participant questionnaire). Data extracted from this questionnaire is currently being analysed for inclusion in further publications. Participants visited six different cats, three prior to and three after receiving training on the "CAT" guidelines. These conditions, respectively.

Cat and Human Demographics

A total of 114 cats were initially included in the study. Almost all cats (93%) were neutered at the time of testing. Forty two percentage were male and 58% were female, with an average age of 6.1 years (sd 4.3 years). With the exception of 4 cats (a British short hair, Somali, Burmese, and Ragdoll) all study cats were domestic short or semi-long haired (see **Supplementary Data 2** for full details).

A total of 120 participants took part in the study, the vast majority of which were female (90%). Ages spanned the following ranges, 18–25 (9%), 26–35 (30%), 36–45 (25%), 46–55 (21%), 56–65 (12%), and 66–75 (3%), and 57% of participants currently lived with at least one cat. To reduce the collection of unnecessary sensitive data, no further demographic information were collected from participants.

Test Protocol Control Condition

Participants visited three different cats for 5 min each. They were initially presented with a brief instruction sheet explaining the protocol (Supplementary File 3) before being instructed to quietly enter the cats' pen and to then sit in the corner nearest to the door, facing diagonally toward the back corner. Optimal camera placement and participant positioning was determined during piloting. Two GoPro HERO7 cameras were subsequently mounted on flexible mini tripods and attached (roughly 1-1.5 m from the ground) to the front and back sections of each cats' pen, facing inwards and angled downwards, in order to capture the whole area of the pen. The control condition was designed to encourage relatively "naturalistic" interactions between humans and cats, whilst ensuring the cat was protected from handling that might cause them distress or lead to participant injury. Participants were therefore instructed to interact with the cat as they usually would, without picking the cat up or restraining them, and to remain in their seated position for the duration of the test. This ensured that if the cat chose to retreat or hide during the HCI, they could do so without the risk of being disturbed. To reduce external visual and acoustic disturbance during tests, sessions predominantly took place on the cattery floors that were off-access to the general public. In the rare cases where cats located on the public floor were used, this occurred during quieter periods of the day. Once the test began, a dark curtain was placed over the door of the cats' pen to reduce the impact of external disturbance. For infection control purposes and to remove the scent of previous cats, participants were instructed to sanitise their hands with Anigene (Medimark Scientific) hand sanitiser in between cats.

Intervention Condition

Following the control condition, participants were exposed to a short training intervention. This consisted of a 5-min educational video created by LF (**Supplementary Video 4**), explaining and visually demonstrating the CAT guidelines (**Table 1**) whilst a cat was present. Participants were then presented with an instruction sheet (**Supplementary File 5**) that further highlighted key points of the CAT guidelines. Following the training, participants visited three additional cats using a similar test protocol to the control condition, with the expectation that they were requested to follow the CAT guidelines. As a further prompt, and to encourage compliance during HCI, a laminated poster containing the CAT acronym was attached to the wall in the cats' pen during each test (**Supplementary File 6**).

Experimental Set Up

Each cat was housed singly in a pen measuring approximately $2 \times 3 \times 1.5$ m. All cats were provided with a litter tray, several concealed areas (one elevated and another at ground level, located in the back section of their pen), blankets, toys, a scratching post, and water. Cats were fed and provided with a clean litter tray twice daily. Cleaning, feeding and opportunities for human interaction followed a predictable daily schedule. On test days, cats were not provided with opportunities for human interaction outside of those occurring during feeding and cleaning. This was to standardise the amount of social interaction to which test cats were exposed and to avoid possible carry over effects from interactions with staff or volunteers prior to testing.

Participant Inclusion Criteria

Participants were required to be aged 18 or over, comfortable interacting with cats whilst sitting or kneeling on the floor for short periods of time and also willing to travel to Battersea on an agreed date and time.

Cat Inclusion/Exclusion Criteria

Cats were required to be >6 months of age and physically healthy (i.e., not currently in pain or experiencing any acute health complaints). At the time of testing, cats needed to have been occupying their respective pen in the cattery for a minimum of 48 h to support initial habituation/acclimatisation to the cattery environment [e.g., (38, 39)]. Cats deemed notably stressed, unsettled or uncomfortable were not enrolled in the study on welfare grounds, and to ensure sufficient HCI data could be collected (given such cats would likely remain hiding for the duration of the test, irrespective of human interaction style). For inclusion, cats had to be deemed well-socialised to humans and considered suitable to be rehomed to live with humans as a companion (i.e., rather than requiring a "non-pet" outlet such as a farm).

Cat Testing Order

All cats were tested between 9 a.m. and 3 p.m. to avoid feeding and cleaning times. Cats were tested in blocks of 12, over the course of two consecutive days, receiving 6 tests in total and 3 per day, each time with a novel participant. As time of day could potentially impact on the cats' behavioural responses during HCI, and the number of previous cats a person had visited (i.e., 0 compared to 5) might impact on the participants' behaviour toward a cat, these factors were controlled via a complete balanced block design [e.g., (40)]. Additionally, condition order always alternated between a "control" and an "intervention" with a minimum break of 1.5 h between each test per cat to control for potential carry over effects between tests. To provide sufficient numbers of cats for each block of testing, 17 cats were exposed to a second set of 6 tests, with a minimum break of 1 week in between testing blocks.

Cat Ratings

After visiting each cat, participants were asked to complete a form (see **Supplementary File** 7) where they rated each cat on a 5-point Likert scale for (i) how friendly and (ii) how comfortable they found the cat, in addition to (iii) how likely they would be to choose that cat if they were considering rehoming one.

Cat Temperament Assessment

To determine whether cat temperament might mitigate or mediate any impact of the CAT intervention on cats' behavioural responses, cattery staff filled out an L-CAT questionnaire for each cat enrolled in the study (**Supplementary File 8**). The L-CAT is a validated (i.e., demonstrated convergent, discriminant, and predictive validity), reliable (i.e., demonstrated inter, intra-rater and temporal stability) and practical tool which provides cats with three scores based on their perceived level of friendliness, fearfulness, and tendency toward frustration in the context of HCI (41).

Behaviour Coding

Human Behaviour

To ensure that participants' interactions with cats changed in line with the "CAT" guidelines following the training intervention, a simple human handling score was assigned to each participant for each observation. The score reflected the degree to which the participant was judged to be interacting with the cat in a way that aligned with the best practice principles of the "CAT" guidelines (3 = closely, 2 = somewhat, 1 = not at all).

Cat Behaviour

Videos were divided between authors CH and LR. Forty seven aspects of cats' behaviour were coded across all videos in BORIS coding software v. 7.9.8. (42), using a specially developed and thoroughly piloted ethogram (see **Supplementary Data 2** for the full list of behaviours and their operational definitions). The ethogram was informed by previously published work and was designed to capture a range of practically codeable and easily standardised measures, typically associated with either positive or negative valence in domestic cats in social contexts [e.g., (11, 24, 36, 43–45)]. These included human-directed social behaviours (both affiliative and agonistic), in addition to relevant postural and behavioural indicators of comfort (e.g., behaviours associated with negative arousal, relaxation and positive arousal). The ethogram also included two codes (Zones 1 and 2) that were used to quantify the position of the cat relative to the human. Zone 1 represented the first third of the pen where the cat was mostly within touching distance of the participant. Zone 2 represented the rest of the pen, furthest away from the participant where the cats' main hiding and sleeping areas were located. Zones could be easily visually discriminated for standardisation, due to three equally sized glass panels positioned along the length of the pens. Duration of time the cats' head, tail, and body could not be coded (due to limited visibility) were also measured and later used to transform relevant behaviour measures into proportion data (see further). Depending on the specific nature of the behaviour, behaviours were coded as frequencies (e.g., approaches person), durations (e.g., crouch/tense posture) or as both frequencies and durations (e.g., tail wave) (see Supplementary Data 2 for ethogram details). Video eligibility for coding required the cat to be visible for a total of at least 2 min out of the 5-min test duration and to have at least one observation for both the control and intervention conditions. With the exception of the videos coded by a second coder for inter observer reliability (see further), the majority of videos could not be blind coded for several reasons. The primary coder (CH) was involved in the data collection process and was therefore aware of cat testing orders. Additionally, the CAT guidelines attached to the wall during the intervention condition (to act as a "prompt" for participants) were clearly visible within most videos, and therefore this condition was easily identifiable to those familiar with the test protocol (e.g., CH).

Inter-rater Reliability Coding

A sample of 20 videos coded by CH were pseudo-randomly selected for inter-rater reliability coding, ensuring an equal number of "control" and "intervention" conditions were included, and that each video was of a different cat. Selected videos were blind coded by LR (who was unfamiliar with the test protocol).

Data Preparation

Collapsing of Measures With Low Occurrences

To provide a more detailed, exploratory picture of potential differences in cats' behavioural responses between conditions, we opted to avoid the collapsing/grouping of behaviour variables prior to analysis where possible. However, due to the relatively low individual occurrence of frequency-based behaviours linked to conflict/negative affect (n = 6, see ethogram in **Supplementary Data 2**) within both conditions, it was necessary to collapse these variables into a "conflict" composite score, so that their values could be analysed statistically. For the same reasons, this process was also undertaken for frequency-based measures relevant to agonistic behaviour (n = 3), creating an "agonistic" composite score (see **Supplementary Data 2** for further details of measures). A total of 40 cat behavioural measures were therefore assessed, including their inter-rater reliability, in addition to the human-handling ratings.

Creation of Averaged Measures for Each Condition

To account for potential inter-individual variation in human handling and human perceptions of cats within conditions, single averaged scores were generated for each cat for humanhandling and human cat-ratings, in both the control and intervention conditions.

Behaviour measures retained post-reliability analysis (see further), were transformed into proportion data based on the duration of time each measure could be coded within each video due to the cats' visibility. Average proportion values were then generated for each cat for both the control and intervention conditions (see **Supplementary Data 2** for full dataset).

Cats With Missing Data

Excluded Cats

Of the 114 cats initially included in the study, 14 were subsequently excluded from the dataset due to (i) being visible for <120 s for each of their observations (n = 6), or (ii) not having at least one observation from both the control and intervention condition. The latter occurred due to early removal from the study for health and welfare reasons (n = 4), the cat being rehomed (n = 2) and concerns for participants' safety (n = 2).

Included Cats

From the remaining cats (n = 100), a total of 586 videos were coded. Of these 100 cats, 30 did not have a full set of 6 observations, due to video camera malfunction (n = 5), early removal from the study due to rehoming (n = 5), health or welfare reasons (n = 3), or the cat being visible for < 120 s during some of their observations (n = 22). To retain as large a dataset as possible, in these instances, averaged values for the control and intervention conditions were created from 2 rather than 3 observations (n = 19 for control, n = 19 for intervention), or a single non-averaged value was used (n = 10 for control), n = 7 for intervention). In the cases where cats had been exposed to two blocks of tests (i.e., 2×6 observations, n = 17), observations from their first block of 6 tests were extracted. If there were any missing observations from the first block, data were supplemented from their second block, in order to create a full set of 6 observations. Of the initial total of 586 observations coded, data were extracted from 535.

Statistical Analysis

All statistical analyses were undertaken in R version 4.0.2 (46) using functions within the "psych" package (47), "base" and "stats" packages (46). Boxplots were generated via "ggplot2" (48).

Inter-rater Reliability

Inter-rater reliability for both the behaviour measures and human-handling scores were assessed via Intraclass Correlation Coefficients (ICC2), a measure of absolute agreement between raters (49), with an ICC2 threshold of <0.5 used to identify measures with poor agreement (50). Measures with poor agreement (n = 3, see **Supplementary Data 2**) were excluded from subsequent analyses.

Differences Between the Control and Post-intervention Condition

Differences in average control and intervention scores for all the behaviour measures as well as "human-interaction"

and "cat ratings" were non-normally distributed (Shapiro-Wilk tests, p < 0.05) and thus analysed via paired Wilcoxon signed rank tests. All behaviour measures with acceptable levels of inter-rater reliability were analysed (n = 31), with the exception of the frequency and duration values (n = 6) that were used to calculate relative proportions for the other measures (i.e., head/body/tail not visible).

Due to the exploratory nature of this study and the lack of "gold standard" measures of behaviour when testing the effect of an intervention of this nature on cats' behavioural responses, we opted to test differences in behavioural outcomes across a range of individual measures that were considered context appropriate and of high biological relevance. To avoid the risk of type 2 errors, we opted against performing any power reducing corrections (e.g., Bonferroni) and instead chose an alpha value of p < 0.05 to determine significance and also calculated the effect size for each measure [as recommended by Nakagawa (51)], using the standard formula for non-parametric data ($r = Z/\sqrt{N}$). The r value varies from 0 to close to 1, with values of 0.10 to <0.3 considered indicative of small effects, 0.30 to <0.5 moderate effects and >0.5 large effects (52).

Data Visualisation

Data were plotted via a series of boxplots in order to visualise the relative difference in values between the pre and postintervention conditions.

Interactions Between Cat Temperament and Relative Difference in Behaviour Between Conditions

Outcomes of the Wilcoxon tests highlighted several measures associated with affiliative behaviour and/or positive affect that were significantly greater in the intervention condition (n = 5, see results for full details), as well several measures associated with social discomfort/negative affect (n = 4) that were significantly greater in the control. These respective "positive" and "negative" affect linked measures were subsequently summed to create "positive" and "negative" composite scores for each cat for both the control and intervention conditions. Both frequency and duration values were included in each composite score, thus all measures were scaled (using the "scale" function in r) prior to summing. Relative differences in "positive" and "negative" scores between the two conditions were then calculated by subtracting the respective intervention score from the control. Separate Generalised Linear Models (GLM) were performed, with either the "relative positive" or "relative negative" composite score included as the response variable and the three temperament scores and their interaction as the explanatory variables (i.e., frustration*friendliness*fearfulness). A summary of the full model was called to identify potential effects of the explanatory variables. In both cases, all explanatory variables and their interactions were non-significant, thus a lack of effect was then confirmed by comparing each full model to the null model via ANOVA chi-square tests. Five cats were missing L-CAT scores, therefore data used in the GLMs was n = 95.

RESULTS

Inter-rater Reliability

With the exception of three measures relating to treading frequency, crouching duration and tail parallel duration, reliability coefficients for the behaviour measures and human handling score were generally well-above the acceptability threshold of 0.5. ICC values ranged from 0.64 to 1 (see **Supplementary Data 2**).

Differences Between the Pre and Post-intervention Conditions Human-Interaction Scores

Average human-handling scores were significantly higher (indicating greater compliance with best practice) in the intervention compared to control condition [p < 0.001, v = 8.5, r = 0.866, mean (control) score = 1.7189, mean (intervention) score = 2.803], see **Table 2** and **Figure 1**.

Human Cat-Behaviour Ratings

Average "friendly," "comfortable," and "rehomeable" ratings given to cats by participants did not differ significantly between the control and intervention conditions (all p > 0.05, **Table 2**).

Cat Behaviour Measures

Various frequency and duration-based measures differed significantly (*p*-values ranged from p < 0.001 to p < 0.05) between the control and intervention conditions (for full results, see **Table 2** and **Figures 2**, **3**). Associated effect sizes were generally moderate (i.e., 0.30 to <0.5). The exceptions included small effects (i.e., 0.10 to <0.3) for frequency of entering zone 1, frequency of ears rotated and/or flattened, and durations of sniff person and tail swish, and large effects (i.e., >0.5) for duration of ears rotated and/or flattened, frequency of rub/paw person, and also human-handling score.

Summary of Differences in Affiliative and Positive Affect-Linked Behaviours

Compared to the control, on average, cats in the intervention condition waved their tails for significantly longer and more frequently, had their ears in a neutral or forwards position for longer, "treaded" or "kneaded" with their front paws for longer, sniffed the participant for longer and also rubbed against them more frequently.

There were no significant differences in the average frequencies with which cats approached and made contact with the participants between conditions, although cats were in physical contact with participants for significantly longer average durations in the control.

Summary of Differences in Agonistic and Negative Affect-Linked Behaviours

Agonistic events occurred amongst 27% of cats in at least one of their observations for the control and amongst 16% of cats in at least one of their observations in the intervention condition. Average agonistic scores (i.e., composite of hiss/growl, cuff/swipe, bite) were significantly higher in the control condition, compared to the intervention. TABLE 2 | Paired Wilcox test outputs and descriptive statistics of all behaviour measures coded across the control and intervention conditions for n = 100 cats.

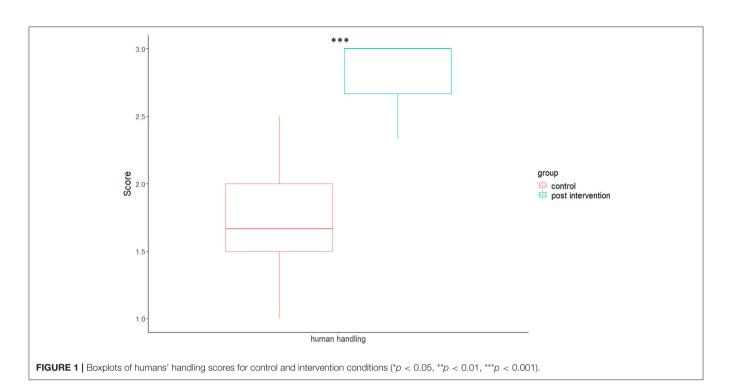
Measures	Paired wilcox test values			Descriptive statistics-control				Descriptive statistics-intervention			
	P-value	V-value	Effect size (r)	Mean	sd	Median	se	Mean	sd	Median	se
Zone1_dur	0.8004	2,252	0.0120	0.8688	0.1602	0.9395	0.0160	0.8486	0.2064	0.9505	0.0206
Zone1_freq	0.005102	3,340	0.280	0.0068	0.0049	0.0051	0.005	0.0056	0.0035	0.0044	0.0003
Zone2_dur	0.7768	2,111	0.0148	0.1307	0.1605	0.0588	0.0161	0.1514	0.2064	0.0495	0.0206
Zone2_freq	0.002631	2,971	0.307	0.0067	0.0067	0.0051	0.0007	0.0051	0.0050	0.0033	0.0005
Tail_s_dur	0.0142	3,118	0.245	0.1752	0.1778	0.1188	0.0178	0.1487	0.1601	0.0860	0.0160
Tail_s_freq	0.2188	2,773	0.126	0.0257	0.0349	0.0178	0.0035	0.0223	0.0193	0.0167	0.0019
Tail_w_dur	0.0001388	775	0.379	0.0117	0.0359	0.0021	0.0036	0.0160	0.0215	0.0089	0.0022
Tail_w_freq	3.564e-05	710	0.416	0.0017	0.0025	0.0011	0.0003	0.0032	0.0036	0.0022	0.0004
Ears_f_dur	4.256e-06	1,157	0.459	0.7297	0.2207	0.7877	0.0221	0.8120	0.1599	0.8440	0.0160
Ears_f_freq	0.3162	2,817	0.100	0.0191	0.0096	0.0182	0.0010	0.0186	0.0091	0.0178	0.0009
Ears_r_dur	1.264e-08	4,106	0.569	0.2636	0.2184	0.2085	0.0218	0.1713	0.1435	0.1267	0.0144
Ears_r_freq	0.02019	3,141	0.233	0.0166	0.0097	0.0156	0.0010	0.0151	0.0090	0.0145	0.0009
Roll_dur	0.9527	1,129	0.00929	0.0813	0.1202	0.0172	0.0120	0.0900	0.1557	0.0050	0.0156
Roll_freq	0.3131	1,301	0.0625	0.0037	0.0056	0.0011	0.0006	0.0031	0.0053	0.0011	0.0005
Sniff_dur	0.04881	1,869	0.196	0.0405	0.0636	0.0140	0.0064	0.0467	0.6072	0.0231	0.0067
Sniff_freq	0.1232	1,990	0.153	0.0098	0.0096	0.0068	0.0010	0.0113	0.0094	0.0091	0.0009
Approach	0.6786	2,404	0.0416	0.0109	0.0077	0.0090	0.0008	0.0110	0.0069	0.0089	0.0007
Meow	0.9146	507	0.0556	0.0040	0.0143	0.0000	0.0014	0.0034	0.0104	0.0000	0.0010
Tread_dur	3.394e-06	255	0.470	0.0963	0.2325	0.0000	0.0232	0.1394	0.2654	0.0082	0.0265
Phys_cont_dur	0.001684	3,439	0.314	0.6795	0.2244	0.7098	0.0224	0.6057	0.2516	0.6167	0.0252
Phys_cont_freq	0.3453	2,800	0.0946	0.0371	0.0386	0.0318	0.0039	0.0335	0.0215	0.0300	0.0022
Rub	1.396e-14	286	0.770	0.0450	0.0334	0.0385	0.0033	0.0801	0.0464	0.0782	0.0046
Confl_disc	0.0006854	3,513	0.340	0.0189	0.0189	0.0156	0.0018	0.0138	0.0087	0.0121	0.0009
Agonistic	9.111e-05	500	0.380	0.0017	0.0041	0.0000	0.0004	0.0005	0.0014	0.0000	0.0001
Tail_u_dur	0.2935	2,831	0.105	0.4333	0.2500	0.4191	0.0250	0.4223	0.2365	0.4187	0.0236
Tail_u_freq	0.8784	2,570	0.0155	0.0194	0.0106	0.0179	0.0011	0.0194	0.0108	0.0189	0.0011
Tail_p_freq	0.137	2,092	0.149	0.0136	0.0111	0.0111	0.0011	0.0146	0.0110	0.0122	0.0011
Tail_d_dur	0.488	1,551	0.0705	0.0470	0.0866	0.0118	0.0089	0.0550	0.0936	0.0144	0.0094
Tail_d_freq	0.9547	1,756	0.0102	0.0063	0.0110	0.0022	0.0011	0.0054	0.0084	0.0022	0.0008
Tail_o_dur	0.2832	2,783	0.107	0.3713	0.2528	0.3648	0.0253	0.3554	0.2406	0.3177	0.0241
Tail_o_freq	0.5017	2,282	0.0683	0.0139	0.0099	0.0111	0.0010	0.0140	0.0100	0.0122	0.0010
Human handling (scale = 1–3)	<2.2e-16	8.5	0.866	1.7189	0.4108	1.6667	0.0413	2.803	0.2987	3	0.0300
Human cat rating (scale = 1–5) "Friendly"	0.2386	1,606	0.0817	4.3201	0.7461	4.6667	0.0702	4.2832	0.7292	4.3333	0.0686
"Comfortable"	0.7425	1,590.5	0.0235	4.3201	0.6543	4.3333	0.0616	4.3422	0.6751	4.5000	0.0635
"Rehomable"	0.2678	1,536.5	0.0913	4.1504	0.7539	4.3333	0.0709	4.1976	0.7597	4.3333	0.0715
L-cat personality	Maximum	Minimum	Mode	Mean	sd	Median					
"Friendliness" (scale = 4-20)	20	11	19	16.21296296	2.467028	17					
"Fearfulness" (scale = 3–15)	13	3	9	7.486238532	2.730607	8					
"Frustration" (scale = $3-15$)	9	3	3	3.42201835	1.450801	3					

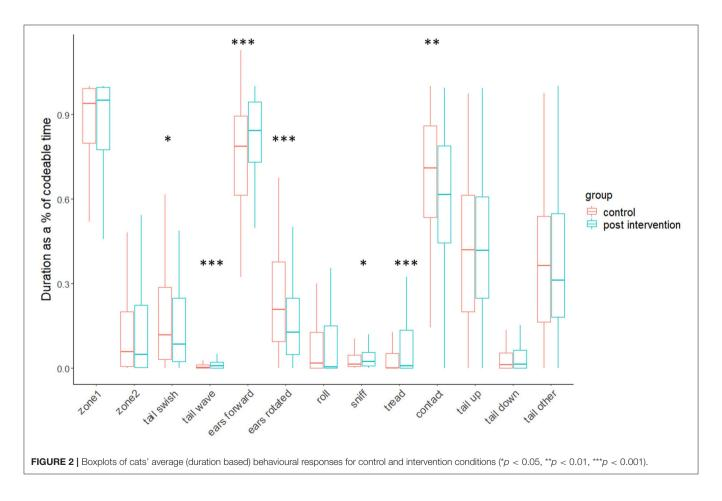
Measures with significant differences (p < 0.05) between conditions are indicated in bold.

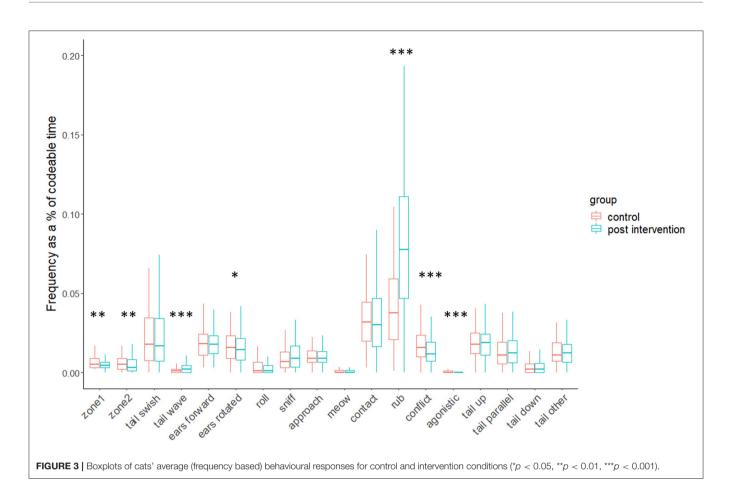
Average conflict/negative affect scores (i.e., composite of paw lift, rapid groom, head/body shake, freeze/crouch, sharp turn of head toward participant, avoid/move/turn away from participant) were significantly higher in the control condition, compared to the intervention. On average, cats also swished their tails for significantly longer durations and rotated and/or flattened their ears more frequently and for longer durations in the control.

Differences in Pen Location

On average, cats changed their position between zone 1 (nearest the participant) and zone 2 (furthest away from the participant) significantly more frequently in the control condition, but







did not spend significantly longer durations in either zone between conditions.

Interactions Between Cat Temperament and Relative Differences in Control and Intervention Behaviour

Results of the GLMs indicated a lack of significant relationship between cats' temperament scores (and their interactions) and the relative difference in their "positive" and "negative" behaviour composite scores between conditions. In both cases, outputs of the model summary and subsequent comparisons of the full and null models yielded non-significant (both p > 0.05) values, with the null models producing the lowest Akaike information criterion (AIC) values in both cases.

DISCUSSION

The results of this study demonstrate the beneficial impact of a simple set of cat-interaction guidelines on cats' real time responses to humans during HCI. Humans' general interaction style was significantly more closely aligned to "best practice" principles following the training intervention. Additionally, not only did cats behave less aggressively during the intervention condition, but they also performed fewer behaviours associated with conflict or negative affect, as well as more human-directed affiliative behaviours and those associated with positive affect. Collectively, these results suggested that the guidelines are easy for non-experts to understand and implement, and may facilitate safer and more beneficial HCIs for both cats and humans.

Perhaps counterintuitively, cats were in physical contact with humans for significantly longer average durations in the control compared to the intervention condition. However, as this measure did not differentiate between whether the contact was initiated by the cat or the human, it is likely that the direction of differences in this measure are reflective of participants adopting a more "hands-off" approach following training (as encouraged by the CAT guidelines). As cats otherwise reacted more positively and less negatively in the intervention condition (where physical contact occurred for shorter periods), a "less is more" approach is likely relevant when it comes to cats' preferences for physical contact during HCIs, even though cats rubbed against participants more frequently in this condition. Durations of time spent in either Zone 1 or 2 were not significantly different between conditions, however cats entered in (and out) of both Zones significantly more frequently in the control. As both zones represented the cats' relative proximity to the participant (i.e., Zone 1 was nearest to the person and Zone 2 furthest away), such behaviours are potentially indicative of greater participant-directed distance increasing/decreasing behaviour in the control, and therefore the cat possibly experiencing greater anxiety or perceived conflict [e.g., (53)] in this condition. This interpretation is plausible, given the higher frequency of other, more direct, cat conflict-linked measures identified in this condition. Interestingly, frequencies of the cat directly approaching and making contact with the person did not differ significantly between conditions. This potentially suggests that whilst the cat's comfort was negatively impacted by the participants' style of handling in the control (perhaps motivating them to periodically put more distance between themselves and the person), these potentially negative experiences did not affect the cats' general intent to physically/socially engage with the person overall.

Interestingly, applying the guidelines did not significantly positively impact participants' impressions of cats or their "desirability." This is surprising, given that human-directed affiliative behaviours (54, 55) and aggression (14, 16) are typically considered desirable and undesirable respectively. However, the guidelines had no significant *negative* impact on participants' impressions of cats either. This would suggest that prioritising cats' comfort and human safety, by encouraging "best practice" approaches during HCI, can potentially be achieved without limiting humans' ability to form positive associations with cats. As such, it is unlikely that applying the CAT guidelines would negatively impact upon rehoming rates, and might actually lead to increased adoption [e.g., (54, 55)], although this hypothesis requires further testing.

What is potentially concerning, is that whilst participants' ratings of cats' level of friendliness and degree of comfort did not differ between conditions, objective measures of cats' behaviour suggested their comfort during the control condition was compromised. This may indicate that participants were not sensitive to the degrees to which behaviours associated with positive/negative valence were present/absent in the cats they interacted with, or that they were at least unaware of the relevance of these behaviours to the cats' comfort. Such interpretations would appear congruent with other findings suggesting humans tend to struggle to correctly differentiate between positive and negative affective states in cats, based on their behavioural expressions (56), and do not focus on these cues when making adoption decisions (55). However, absolute occurrences of conflict and agonistic behaviours were relatively low across both conditions (meaning they could be easily missed by participants), and affiliative behaviours comparatively more frequent. Additionally, cats' control and intervention ratings were completed by different people, rather than by the same person making a comparative betweencondition judgement of the same cat. Both of these factors could equally explain the lack of significant between-condition differences concerning the "friendliness" and "comfort" ratings given to cats. Future educational interventions aimed at increasing humans' awareness of the important (but less overt) behavioural signs of cat comfort/discomfort during HCI would be beneficial none-the-less.

Effect sizes for the differences in cats' behaviour between the control and intervention were generally moderate. However, the protocols put in place to protect cats' well-being and

humans' safety during the study are likely to have mitigated the negative impact of the control condition on cats' experiences during HCI to a degree. For example, whilst the "control" condition was intended to encourage more "naturalistic" styles of HCI, the reality of instructing participants to remain seated and to not follow the cat, pick them up, or disturb them whilst hiding, meant the control already incorporated several key elements of "best practice" handling. Additionally, by only including cats considered well-socialised toward people, and subsequently removing any cats that showed more intense aggressive responses during the study (i.e., potential to cause real harm to participants), it is very likely that we selected against the cats that might actually have benefitted most from the CAT approach to HCI. This likely explains the relatively low levels of human-directed aggression and conflictbased behaviours across all observations, as well as the lack of effect of cats' temperament on relative differences in the occurrence of "positive" and "negative" behavioural responses between conditions. Indeed, mode L-CAT scores for the traits "Friendliness" and "Frustration" were near the maximum and minimum end of the scale, respectively, suggesting this was a relatively homogenous population of well-socialised cats, with minimal tendencies toward human-directed aggression. It is therefore anticipated that application of the CAT guidelines within more typical cat shelter populations (i.e., those that are less friendly but more anxious or easily frustrated), and when contrasted against more usual baseline styles of human handling, would produce even greater positive effects on cats' behaviour.

In addition to their application amongst members of the public visiting the cattery, the CAT guidelines may be particularly useful when incorporated into the standard HCI practices occurring between cats and their caretakers. As residing within the cattery environment is typically a stressful experience for cats, handling and husbandry protocols that promote positive cat well-being are essential (57). Several studies have investigated the potential benefits of exposing cats within a rehoming environment to "gentling" programmes (i.e., a human stroking and vocalising to a cat) in order to promote relaxation and improve well-being (19, 58). However, specific methods of "gentling," as described in these studies, were mostly unclear and/or implied that for at least some cats (i.e., those behaving aggressively), individuals were not provided with choice and control over the nature of the HCI (19). Indeed, within this latter study, certain individuals responded fearfully and/or defensively to "gentling" and did not appear to benefit from this form of HCI in the same way as did cats that responded in a positive, affiliative manner (19). These approaches to HCIs may therefore be beneficial for some, but not all cats, and in certain cases may induce (or at least exacerbate) negative affective states. Adopting HCI methods (such as the "CAT") which allow cats to either "opt in" or "opt out" of HCIs, as well as dictate their nature, are likely to ensure HCIs have positive impacts on cats. Such approaches may also ensure that HCIs do not inadvertently induce experiences of stimulus flooding or subsequent "learned helplessness" (59, 60) that could otherwise arise due to the cats' lack of perceived control or ability to remove themselves from the (potentially) aversive situation they are being exposed to [e.g., (61)].

Human-directed aggression is typically considered a "problem behavior" requiring professional intervention (62). Its presence may negatively impact cats' well-being, in addition to the cat-owner relationship (63), potentially influencing cat relinquishment decisions (64, 65). Application of the CAT approach to HCIs within the home may therefore help to promote more positive cat well-being and cat-human relationships, and reduce the likelihood of owners surrendering their cats. Whilst little information exists to enable accurate quantification of the numbers of cats involved in AAIs, the current popularity of AAIs within both educational and therapeutic settings [e.g., (1, 2, 34)] suggests this may be considerable. With greater inclusion of cats within AAI programmes, and increased popularity of Cat Cafes (31), comes a greater risk of cats exposed to suboptimal HCI, leading to human injury and cat discomfort. As the principles of the "CAT" are suitably generic for broad application, and associated training materials (see Supplementary Files 3-6) easily modifiable, effective application of the CAT guidelines within both the domestic home and a range of other HAI contexts are anticipated. Further studies to test "CAT" efficacy within such situations are therefore recommended.

Inter-reliability for the measures analysed within this study were established via coding contributions from a second coder that was blind to the conditions within observations. However, due to practical limitations, the majority of data used in the main analysis were coded by a (technically) un-blind individual, potential creating a source of coder bias. Therefore, where CAT efficacy testing is undertaken in further studies, suitable experimental protocols should be utilised to ensure that all video observations can be coded in a fully blind manner. Additionally, while highly reliable between coders, ratings of participants' handling styles were relatively subjective. Thus, further, more objective investigations of the impact of the CAT intervention on humans' behavioural styles during HCI are recommended. These may help to better understand the specific differences in humans' behaviour that underpin the more positive behavioural responses observed in cats following the intervention.

REFERENCES

- 1. Barker SB, Wolen AR. The benefits of human–companion animal interaction: a review. *J Vet Med Educ.* (2008) 35:487–95. doi: 10.3138/jvme.35.4.487
- Brelsford VL, Meints K, Gee NR, Pfeffer K. Animal-Assisted interventions in the classroom—a systematic review. *Int J Environ Res Public Health*. (2017) 14:669. doi: 10.3390/ijerph14070669
- Hediger K, Meisser A, Zinsstag JA. one health research framework for animal-assisted interventions. *Int J Environ Res Public Health*. (2019) 16:640. doi: 10.3390/ijerph16040640
- de Carvalho IR, Nunes T, de Sousa L, Almeida V. The combined use of salivary cortisol concentrations, heart rate, and respiratory rate for the welfare assessment of dogs involved in AAI programs. *J Vet Behav.* (2020) 36:26–33. doi: 10.1016/j.jveb.2019.10.011
- 5. Hemsworth PH, Barnett JL, Hansen C. The influence of handling by humans on the behavior, growth, and corticosteroids in the juvenile

DATA AVAILABILITY STATEMENT

The data presented in the study are deposited in the Figshare repository as '**Supplementary Data S2**' and can be accessed here: https://figshare.com/articles/dataset/Supplememntary_data_S1-8/14828397.

ETHICS STATEMENT

Ethical approval for the study was granted by the delegated authority of Nottingham Trent University, Research Ethics Committee ref: ARE192011. All aspects of experiments were performed in accordance with relevant guidelines and regulations. All personal data provided by participants for the purposes of the study were stored in line with current GDPR guidelines. All cats were periodically monitored during data collection by cat welfare experts LF, RF-W, CH and JP, in addition to the wider cattery team. Any cats observed showing signs of distress, illness or the potential to injure the participants were free to leave the experiments at any time.

AUTHOR CONTRIBUTIONS

LF conceived and designed the project, collected data, performed the data analysis, and wrote the manuscript. LR coded the videos and performed the data extraction and analysis. RF-W, CH, and JP collected the data. CH also coded the videos. All authors approved the submitted version of the article.

FUNDING

This project was part-funded by a grant from Battersea Dogs and Cats Home.

SUPPLEMENTARY MATERIAL

All supplementary materials are available via 10.6084/m9.figshare.14828397.

female pig. Horm Behav. (1981) 15:396–403. doi: 10.1016/0018-506X(81) 90004-0

- Barnett JL, Hemsworth PH, Hennessy DP, McCallum TM, Newman EA. The effects of modifying the amount of human contact on the behavioural, physiological and production responses of laying hens. *Appl Anim Behav Sci.* (1994) 41:87–100. doi: 10.1016/0168-1591(94)90054-X
- Breuer K, Hemsworth PH, Barnett JL, Matthews LR, Coleman GJ. Behavioural response to humans and the productivity of commercial dairy cows. *Appl Anim Behav Sci.* (2000) 66:273–88. doi: 10.1016/S0168-1591(99)00097-0
- Walsh F. Human-animal bonds I: the relational significance of companion animals. *Family Process.* (2009) 48:462–80. doi: 10.1111/j.1545-5300.2009.01296.x
- Meehan M, Massavelli B, Pachana N. Using attachment theory and social support theory to examine and measure pets as sources of social support and attachment figures. *Anthrozoös.* (2017) 30:273–89. doi: 10.1080/08927936.2017.1311050

- Bradshaw JW, Cook SE. Patterns of pet cat behaviour at feeding occasions. Appl Anim Behav Sci. (1996) 47:61–74. doi: 10.1016/0168-1591(95)01011-4
- Soennichsen S, Chamove AS. Responses of cats to petting by humans. *Anthrozoös.* (2002) 15:258–65. doi: 10.2752/089279302786992 577
- Wedl M, Bauer B, Gracey D, Grabmayer C, Spielauer E, Day J, et al. Factors influencing the temporal patterns of dyadic behaviours and interactions between domestic cats and their owners. *Behav Process.* (2011) 86:58–67. doi: 10.1016/j.beproc.2010.09.001
- Shreve KRV, Mehrkam LR, Udell MA. Social interaction, food, scent or toys? A formal assessment of domestic pet and shelter cat (Felis silvestris catus) preferences. *Behav Process.* (2017) 141:322–8. doi: 10.1016/j.beproc.2017.03.016
- Curtis TM. Human-directed aggression in the cat. Vet Clin North Am Small Anim Pract. (2008) 38:1131–43. doi: 10.1016/j.cvsm.2008.04.009
- Ramos D, Mills DS. Human directed aggression in Brazilian domestic cats: owner reported prevalence, contexts and risk factors. *J Feline Med Surg.* (2009) 11:835–41. doi: 10.1016/j.jfms.2009.04.006
- Amat M, Manteca X. Common feline problem behaviours: owner-directed aggression. J Feline Med Surg. (2019) 21:245–55. doi: 10.1177/1098612X19831206
- Ramos D, Reche-Junior A, Fragoso PL, Palme R, Yanasse NK, Gouvêa VR, et al. Are cats (Felis catus) from multi-cat households more stressed? Evidence from assessment of fecal glucocorticoid metabolite analysis. *Physiol Behav.* (2013) 122:72–5. doi: 10.1016/j.physbeh.2013.08.028
- Ellis JJ, Stryhn H, Spears J, Cockram MS. Environmental enrichment choices of shelter cats. *Behav Process.* (2017) 141:291–6. Available online at: https:// doi.org/10.1016/j.beproc.2017.03.023
- Gourkow N, Hamon SC, Phillips CJ. Effect of gentle stroking and vocalization on behaviour, mucosal immunity and upper respiratory disease in anxious shelter cats. *Prevent Vet Med.* (2014) 117:266–75. doi: 10.1016/j.prevetmed.2014.06.005
- Gourkow N, Phillips CJ. Effect of cognitive enrichment on behavior, mucosal immunity and upper respiratory disease of shelter cats rated as frustrated on arrival. *Prevent Vet Med.* (2016) 131:103–10. doi: 10.1016/j.prevetmed.2016.07.012
- Kessler MR, Turner DC. Socialization and stress in cats (Felis silvestris catus) housed singly and in groups in animal shelters. *Anim Welfare*. (1999) 8:15–26.
- Mertens C, Turner DC. Experimental analysis of human-cat interactions during first encounters. *Anthrozoös.* (1988) 2:83–97. doi: 10.2752/089279389787058109
- 23. Turner DC. The ethology of the human-cat relationship. Schweizer Arch Tierheilkunde. (1991) 133:63–70.
- 24. Ellis SLH, Thompson H, Guijarro C, Zulch HE. The influence of body region, handler familiarity and order of region handled on the domestic cat's response to being stroked. *Appl Anim Behav Sci.* (2015) 173:60–7. doi: 10.1016/j.applanim.2014.11.002
- Rault JL, Waiblinger S, Boivin X, Hemsworth P. The power of a positive human–animal relationship for animal welfare. *Front Vet Sci.* (2020) 7:867. doi: 10.3389/fvets.2020.590867
- Carlisle GK, Johnson RA, Wang Z, Bibbo J, Cheak-Zamora N, Lyons LA. Exploratory study of cat adoption in families of children with autism: impact on children's social skills and anxiety. *J. Pediatr. Nurs.* (2021) 58:28–35. doi: 10.1016/j.pedn.2020.11.011
- 27. Book Buddies. (2021). Available online at: https://www.berksarl.org/bookbuddies (accessed May 11, 2021).
- Stasi MF, Amati D, Costa C, Resta D, Senepa G, Scarafioiti C, et al. Pet-therapy: a trial for institutionalized frail elderly patients. *Arch Gerontol Geriatr.* (2004) 9:407–12. doi: 10.1016/j.archger.2004.04.052
- 29. Kumasaka T, Masu H, Kataoka M, Numao A. Changes in patient mood through animal-assisted activities in a palliative care unit. *Int Med J.* (2012) 19:737–77.
- Plourde L. Cat cafés, affective labor, and the healing boom in Japan. Jpn Stud. (2014) 34:115–33. doi: 10.1080/10371397.2014.928183
- Bradshaw J. Are Britain's cats ready for cat cafés? Vet Rec. (2013) 173:554–5. doi: 10.1136/vr.f7278
- Essen EV, Lindsj,ö J, Berg C. Instagranimal: animal welfare and animal ethics challenges of animal-based tourism. *Animals.* (2020) 10:1830. doi: 10.3390/ani10101830

- Ng Z, Albright J, Fine AH, Peralta J. Our ethical and moral responsibility: ensuring the welfare of therapy animals. In: Fine A, editor. *Handbook* on Animal-Assisted Therapy. Academic Press (2015). p. 357–76. doi: 10.1016/B978-0-12-801292-5.00026-2
- 34. Fine AH, Beck AM, Ng Z. The state of animal-assisted interventions: addressing the contemporary issues that will shape the future. Int J Environ Res Public Health. (2019) 16:3997. doi: 10.3390/ijerph162 03997
- Rodan I, Sundahl E, Carney H, Gagnon AC, Heath S, Landsberg G, et al. AAFP and ISFM feline-friendly handling guidelines. *J Feline Med Surg.* (2011) 13:364–75. doi: 10.1016/j.jfms.2011.03.012
- Moody CM, Picketts VA, Mason GJ, Dewey CE, Niel L. Can you handle it? Validating negative responses to restraint in cats. *Appl Anim Behav Sci.* (2018) 204:94–100. doi: 10.1016/j.applanim.2018.04.012
- John OP, Srivastava S. The big-five trait taxonomy: history, measurement, and theoretical perspectives. In: Pervin L, John OP, editors. *Handbook of Personality: Theory and Research*. Hoboken, NJ: John Wiley & Sons (1999). p. 102–38.
- Kessler MR, Turner DC. Stress and adaptation of cats (Felis silvestris catus) housed singly, in pairs and in groups in boarding catteries. *Anim Welfare*. (1997) 6(3):243–54.
- Kry K, Casey R. The effect of hiding enrichment on stress levels and behaviour of domestic cats (Felis sylvestris catus) in a shelter setting and the implications for adoption potential. *Anim Welfare*. (2007) 16:375–83.
- Tomar JS, Jaggi S, Varghese C. On totally balanced block designs for competition effects. J Appl Stat. (2005) 32:87–97. doi: 10.1080/0266476042000305177
- 41. Finka LR. *The Prediction of Human Sociability in the Domestic Cat.* (Doctoral dissertation), Lincoln: University of Lincoln (2015).
- Friard O, Gamba M. BORIS: a free, versatile open-source event-logging software for video/audio coding and live observations. *Methods Ecol Evolut*. (2016) 7:1325–30. doi: 10.1111/2041-210X.12584
- van den Bos R. Post-conflict stress-response in confined group-living cats (Felis silvestris catus). Appl Anim Behav Sci. (1998) 59:323–30. doi: 10.1016/S0168-1591(98)00147-6
- Stanton LA, Sullivan MS, Fazio JM. A standardized ethogram for the felidae: A Tool for behavioral researchers. *Appl Anim Behav Sci.* (2015) 173:3–16. doi: 10.1016/j.applanim.2015.04.001
- 45. Nicholson SL, O'Carroll RÁ. Development of an ethogram/guide for identifying feline emotions: a new approach to feline interactions and welfare assessment in practice. *Irish Vet J.* (2021) 74:1–9. doi: 10.1186/s13620-021-00189-z
- 46. R Core Team. *R: A Language and Environment for Statistical Computing.* Vienna: R Foundation for Statistical Computing (2020). Available online at: https://www.R-project.org/
- Revelle W. psych: Procedures for Personality and Psychological Research. Evanston, IL: Northwestern University (2020) Available online at: https:// CRAN.R-project.org/package=psych Version=2.0.12
- Wickham H. ggplot2: Elegant Graphics for Data Analysis. New York, NY: Springer-Verlag (2016). doi: 10.1007/978-3-319-24277-4
- Shrout PE, Fleiss JL. Intraclass correlations: uses in assessing rater reliability. Psychol Bull. (1979) 86:420–8. doi: 10.1037/0033-2909.86.2.420
- Koo TK, Li MY. A guideline of selecting and reporting intraclass correlation coefficients for reliability research. J Chiroprac Med. (2016) 15:155–63. doi: 10.1016/j.jcm.2016.02.012
- Nakagawa S. A farewell to Bonferroni: the problems of low statistical power and publication bias. *Behav Ecol.* (2004) 15:1044–5. doi: 10.1093/beheco/arh107
- 52. Fritz CO, Morris PE, Richler JJ. Effect size estimates: current use, calculations, and interpretation. J Exp Psychol Gen. (2012) 141:2–18. doi: 10.1037/a0024338
- La-Vu M, Tobias BC, Schuette PJ, Adhikari A. To approach or avoid: an introductory overview of the study of anxiety using rodent assays. *Front Behav Neurosci.* (2020) 26:145. doi: 10.3389/fnbeh.2020. 00145
- Sinn L. Factors affecting the selection of cats by adopters. J Vet Behav. (2016) 14:52–9. doi: 10.1016/j.jveb.2016.06.001
- 55. Caeiro CC, Burrows AM, Waller BM. Development and application of CatFACS: are human cat adopters influenced by cat facial expressions?

Appl Anim Behav Sci. (2017) 189:66-78. doi: 10.1016/j.applanim.2017. 01.005

- Dawson L, Niel L, Cheal J, Mason G. Humans can identify cats' affective states from subtle facial expressions. *Anim Welfare*. (2019) 28:519–31. doi: 10.7120/09627286.28.4.519
- Finka LR, Ellis SL, Stavisky J. A critically appraised topic (CAT) to compare the effects of single and multi-cat housing on physiological and behavioural measures of stress in domestic cats in confined environments. *BMC Vet Res.* (2014) 10:73. doi: 10.1186/1746-6148-10-73
- Liu S, Paterson M, Camarri S, Murray L, Phillips CJ. The effects of the frequency and method of gentling on the behavior of cats in shelters. J Vet Behav. (2020) 39:47–56. doi: 10.1016/j.jveb.2020.07.007
- McLean AN, Christensen JW. The application of learning theory in horse training. *Appl Anim Behav Sci.* (2017) 190:18–27. doi: 10.1016/j.applanim.2017.02.020
- Seligman ME, Rosellini RA, Kozak MJ. Learned helplessness in the rat: time course, immunization, and reversibility. J Comparat Physiol Psychol. (1975) 88:542–7. doi: 10.1037/h0076431
- Seward JP, Humphrey GL. Avoidance learning as a function of pretraining in the cat. J Comparat Physiol Psychol. (1967) 63:338–41. doi: 10.1037/h0024381
- Ramos D, Reche-Junior A, Hirai Y, Mills DS. Feline behaviour problems in Brazil: a review of 155 referral cases. *Vet Rec.* (2020) 186:e9. doi: 10.1136/vr.105462
- Serpell JA. Evidence for an association between pet behavior and owner attachment levels. *Appl Anim Behav Sci.* (1996) 47:49–60. doi: 10.1016/0168-1591(95)01010-6

- 64. Casey RA, Vandenbussche S, Bradshaw JW, Roberts MA. Reasons for relinquishment and return of domestic cats (Felis silvestris catus) to rescue shelters in the UK. *Anthrozoös.* (2009) 22:347–58. doi: 10.2752/089279309X12538695316185
- Salman MD, Hutchison J, Ruch-Gallie R, Kogan L, New, J. C Jr., et al. Behavioral reasons for relinquishment of dogs and cats to 12 shelters. J Appl Anim Welfare Sci. (2000) 3:93–106. doi: 10.1207/S15327604JAWS0302_2

Conflict of Interest: The authors declare that the research was conducted in the absence of any commercial or financial relationships that could be construed as a potential conflict of interest.

Publisher's Note: All claims expressed in this article are solely those of the authors and do not necessarily represent those of their affiliated organizations, or those of the publisher, the editors and the reviewers. Any product that may be evaluated in this article, or claim that may be made by its manufacturer, is not guaranteed or endorsed by the publisher.

Copyright © 2021 Haywood, Ripari, Puzzo, Foreman-Worsley and Finka. This is an open-access article distributed under the terms of the Creative Commons Attribution License (CC BY). The use, distribution or reproduction in other forums is permitted, provided the original author(s) and the copyright owner(s) are credited and that the original publication in this journal is cited, in accordance with accepted academic practice. No use, distribution or reproduction is permitted which does not comply with these terms.