



Host Selection Behavior of the Green Peach Aphid, *Myzus persicae,* in Response to Volatile Organic Compounds and Nitrogen Contents of Cabbage Cultivars

Nazeer Ahmed^{1,2,3†}, Hewa Lunuwilage Chamila Darshanee^{1,2,4†}, Imtiaz Ali Khan⁵, Zhan-Feng Zhang^{1,2} and Tong-Xian Liu^{1,2*}

¹ State Key Laboratory of Crop Stress Biology for Arid Areas, Northwest A&F University, Yangling, China, ² Key Laboratory of Integrated Pest Management on the Loess Plateau of Ministry of Agriculture, Northwest A&F University, Yangling, China, ³ Department of Agriculture, University of Swabi, Swabi, Pakistan, ⁴ Graduate Research School, University of Southern Queensland, Toowoomba, QLD, Australia, ⁵ Department of Entomology, The University of Agriculture, Peshawar, Pakistan

Plants emit volatile organic compounds (VOCs) in response to herbivore attack. VOCs emitted from the Chinese cabbage cultivars in response to the damage by the green peach aphid, Myzus persicae, were unknown. Using a solid-phase microextractionbased headspace collection method, we investigated and compared the emissions of VOCs from seven Chinese cabbage cultivars (Qibao, Qingan 80, Lvlong, Yuanbao, Qingan 70, Jinlv, and Lvqiu 66) in response to M. persicae attack. Our results showed that the VOCs emitted from the cultivars Qingan 80 and Yuanbao differed significantly from the other cultivars in response to the attraction of wingless M. persicae. Most importantly, out of the 27 detected compounds, a-caryophyllene was detected only in Qingan 80 and Qibao, but not in the other five cultivars. Among the compounds detected, 2 monoterpene and 12 terpenes were predominant in all cabbage cultivars. Furthermore, the wingless M. persicae showed preference to Qingan 80 while it had the highest nitrogen content among the tested cultivars. Moreover, we found a remarkable relationship among *M. persicae* attraction, plant nitrogen content, and total volatile emissions. Nitrogen content of the plants has a significant impact on volatile emission and preference behavior of M. persicae. Our results indicate that the wingless *M. persicae* were efficient in their interspecific host selection with an ability to distinguish plant cultivar differences by leaf nitrogen content. This study will be helpful in understanding aphid host selection, and sets a stage to further study the attractant-based integrated aphid management programs.

Keywords: cabbage cultivars, volatile blend, Y-tube olfactometer, aphid arrestment, nitrogen content

OPEN ACCESS

Edited bv:

Brigitte Mauch-Mani, University of Neuchâtel, Switzerland

Reviewed by:

Enric Frago, Centre de Coopération Internationale en Recherche Agronomique pour le Développement (CIRAD), France Iwona Małgorzata Morkunas, Poznań University of Life Sciences, Poland

*Correspondence:

Tong-Xian Liu txliu@nwsuaf.edu.cn [†]These authors have contributed equally to this work

Specialty section:

This article was submitted to Plant Microbe Interactions, a section of the journal Frontiers in Plant Science

Received: 19 July 2018 Accepted: 17 January 2019 Published: 12 March 2019

Citation:

Ahmed N, Darshanee HLC, Khan IA, Zhang Z-F and Liu T-X (2019) Host Selection Behavior of the Green Peach Aphid, Myzus persicae, in Response to Volatile Organic Compounds and Nitrogen Contents of Cabbage Cultivars. Front. Plant Sci. 10:79. doi: 10.3389/fpls.2019.00079

INTRODUCTION

In natural conditions, plants produce a great diversity of volatile organic compounds (VOCs) during their metabolic activities. VOCs are released into the surrounding air and can be perceived by other organisms in the environment such as insects. VOCs are released by the reproductive structures like open flowers, pollen, buds and roots of the plants (Jonsson et al., 2005; Hiltpold and Turlings, 2012; Himanen et al., 2017). The mostly studied VOCs from plants for insect ecology are green leaf volatiles (GLVs: C9 and C6 fatty acid derivatives), terpenoids, amino acid derivatives like benzenoids, phenylpropanoids and some other compound like glucosinolates breakdown products from Brassicae (Pichersky and Gershenzon, 2002). The VOCs composition and magnitude of release changes with the plant parts, phenology, diurnal rhythm, and genotype (Dudareva et al., 2013). Plant VOCs are made and changed by different cooccurring biotic (e.g., infection by pathogens and feeding or oviposition by herbivores) and abiotic factors. The emitted volatiles reveal significant information about plant status and identity, since volatile emissions are different by the herbivore damages and also in plant cultivars within species (McDaniel et al., 2016). Specific groups of plant VOCs, such as isoprene, are released constitutively, whereas others are synthesized de novo (Kesselmeier and Staudt, 1999). The host plant selection behavior of herbivore pests can vary based on qualitative and quantitative changes of the plant VOCs. These VOCs can act as an attractant or a repellent for the herbivore (Verheggen et al., 2007, 2008; Dicke and Baldwin, 2010; Vandermoten et al., 2012). Insect can use VOCs to assess host quality, while also obtaining information about the plant's natural enemies or competitors (Bengtsson et al., 2001; Magalhaes et al., 2012; Piesik et al., 2013). Several studies have shown that VOCs are produced by plants in response to an herbivorous insect's attack, and these induced VOC emissions can confer protection through signaling compounds at various levels of the trophic network (Arimura et al., 2009). Moreover, plant-released VOCs comprise more than 200 different compounds, which could be used by phytophagous insects during their host selection and acceptance (Bruce et al., 2005; Webster et al., 2012).

Generalist herbivores take longer time compared to specialists because they have to make decisions among a wider selection of possible plants and therefore possible types of information (Troncoso et al., 2005). As a generalist herbivore the green peach aphid M. persicae (Sulzer) (Hemiptera: Aphididae) has a large host range and they use both visual and olfactory cues to locate their host plants (Pickett and Glinwood, 2007). The significant role played by olfaction in the pre- and post-landing stages of host selection varies depending on the species of aphid (Powell and Hardie, 2001). In general, aphids don't have a lot of control over their movement but do seem to respond to plant color and odor. They can walk on an individual plant and do a little movement. (Webster et al., 2010), and distinguish the traits of their selected host plants based on individual VOCs or blends (Webster et al., 2010). Even as a generalist herbivore, M. persicae is capable of responding to host VOCs (Pickett and Glinwood, 2007) and distinguishing among the host VOC blends, including Herbivorous insects can be attracted or repelled by plants based on plant nutrient suitability and their experiences as well (Wang et al., 2008; Shah, 2017). Among plant nutrients, nitrogen contents of host plants play a significant role for preference and performance of herbivore pests. Some studies have observed changes of preference behavior of *M. persicae* (Jansson and Smilowitz, 1986) and the pea aphids (*Acyrthosiphon pisum* Harris) (Moravvej and Hatefi, 2008), due to variation in nitrogen concentration of their host plants. Further, plant volatile emission and herbivore attraction are related to the nitrogen content of plants (Olson et al., 2009). Therefore, we speculated that nitrogen levels of cabbage cultivars might affect volatile emissions that could alter attraction of *M. persicae*.

It is well known that interspecific variation in host plant suitability affects the survival and colonization of herbivorous insects in a natural system, which is one of the challenges involved in developing resistant cultivars (Fritz and Simms, 1992). In integrated pest management (IPM), the use of common pesticides can be minimized by practically applying semiochemicals (Shrivastava et al., 2010), trap crops or repellent cultivars (Birkett et al., 2004). The defensive and nutritional chemistry of the plant leaf is one of the factors that influences host choice and fitness of herbivore insects (Ahmed et al., 2018). Allelochemicals can influence selection of hosts by pest population (Slosser et al., 2004; Chau et al., 2005; Germano et al., 2011). On the basis of our previous study (Ahmed et al., 2018), in this study, we hypothesized that nitrogen content of cabbage cultivars affect the abundance of wingless M. persicae, and that this potential modification is related to changes in volatile compound of the plants. We tested our hypothesis by determination of nitrogen content in cabbage cultivars and observed host preferences of the wingless M. persicae through olfactory responses, and determined the plant volatiles emitted from cabbage cultivars. Finally, investigated whether nitrogen content in leaves was correlated with the attraction of green peach aphids and also plant volatile emission. Deciphering the VOC variation of cabbage cultivars and responses of wingless M. persicae will help to understand host selection of aphids.

MATERIALS AND METHODS

Plant Materials

Seeds of seven commercially available cabbage (*Brassica oleracea*) cultivars used in our previous experiments (Ahmed et al., 2018); Jinlv and Lvlong (Xian Gong Si Seed Company Limited, Shaanxi, Liaoning, China), Lvqiu 66 (Nongcheng Seed Company Limited, Xian, Shaanxi, China), Qibao (Shaanxi Jinxing Seed Company Limited, Xian, Shaanxi, China), Qingan 70 (Kyoto Tolly Seed Company Limited, Kyoto, Japan), Qingan 80 (Yangling Nongcheng Seed Company Limited, Yangling, Shaanxi, China) and Yuanbao (Xiang Ganghuang Seed Company Limited, Hong Kong, China) were purchased from a local vegetable seeds market (Yangling, Shaanxi, China), and grown in the same environmental conditions ($25 \pm 2^{\circ}$ C, $70 \pm 10\%$ RH and 12 h

light: 12 h dark photoperiod) in 250-ml plastic pots containing a potting media (peat moss: perlite = 4:1) for 5 weeks. All plants were fertilized from a commercial fertilizer, "Kang Pu Jin" 20-20-20 of N-P₂O₅-K₂O + Mg + TE (COMPO Expert GmbH, Krefeld, Germany), and watered as per necessary.

Insects Rearing

The population of wingless *M. persicae* was obtained from a single wingless individual, which was reared on cabbage (*Brassica oleracea* "Qingan 50") [Yangling Nongcheng Seed company Limited, Xian, China] in a greenhouse ($25 \pm 2^{\circ}$ C, $70 \pm 10\%$ RH and 12 h light: 12 h dark photoperiod).

Olfactory Choice Test With Y-Tube Olfactometer

A transparent glass Y-tube olfactometer that consisted of an 8cm-long base with an internal diameter of 0.8 cm and two lateral 8-cm branches at an angle of 60° from each other was used to evaluate the behavioral response of wingless M. persicae to plant VOCs, following the previously described procedures of Akol et al. (2003) and Saad et al. (2015) with slight modifications. The two arms of the Y-tube individually connected to the two 3-L glass containers with odorless tubes, and each glass container individually contained the odor-loaded air from an intact cabbage plant of each cultivar. After the initial setup, the plant was kept in the glass container for 1 h before the bioassay to expel impure volatiles from the system. To minimize the effect of volatiles released from the potting mixture, the pot was first covered with ovenproof polythene fitted around the plant stem (Easy One Oven bags, Reynolds Kitchens, Lake Forest, IL, United States), and then with aluminum foil. Plants kept in the glass containers were covered by a piece of thick paper to ensure that *M. persicae* individuals received no visual cues from the plants. The charcoalfiltered humidified and purified air was provided at 120 ml min⁻¹ to both branches of the Y-tube via odor sources using a vacuum pump (Beijing BCHP Analytical Technology Institute, Beijing, China) to circulate the VOCs. The airflow was adjusted and measured by an inline flow meter (LZB-3WB, Changzhou, Jiangsu, China). The adult M. persicae were starved for 2 h and then released within 0.5-1.0 cm of the base of the Y-tube with a small PCR tube, and their responses were assessed for 10 min. An aphid that walked half way or more toward the lateral branches of the Y-tube was considered as a responsive individual. If an individual made no decision within 10 min, it was considered as non-responsive insect. To eliminate differences in lighting across the Y-tube, a 20-W fluorescent light was placed 0.5 m above the Y-tube olfactometer. To vary the position of the two treatments, the two lateral branches of the Y-tube were rotated 180° after testing every five insects. Each olfactory test was repeated three times for each combination of stimulus pairs. Each replicate consisted of new 30 M. persicae adults and new set of plants. The bioassays were carried out between 12:00 and 16:00 h in a controlled environment maintained at $25 \pm 1^{\circ}$ C and $60 \pm 5\%$ RH. All glassware's and Y-tubes were washed with soap and tap water, then rinsed with distilled water and finally sterilized with 70% ethyl alcohol before oven drying (120°C for 3 h) to reduce the contamination risk of the previously tested doors.

Determination of Nitrogen Content in Cabbage Cultivars

Six cabbage plants (leaves with stem) were selected from each treatment and oven dried at 65° C for 4 days. The dried plant samples were ground with a mortar and a pestle, stored in a polythene bag and preserved at room temperature before analysis. Total nitrogen content in cabbage plant tissues was measured using the Kjeldahl method at FOSS Analytical (FOSS Innovation Centre, Hillerød, Denmark) was used to analyze total nitrogen content in cabbage plant tissues.

Volatile Compound Collection in Cabbage Cultivars

Dynamic headspace volatiles of different cabbage cultivars were collected using the solid-phase micro-extraction (SPME) fiber coated with poly dimethyl siloxane-divinylbenzene (PDMS-DVB, 65 μm) purchased from Supelco (Bellefonte, PA, United States). Many studies have been carried out static headspace VOCs collection by SPME method. However, this method consequently increased the temperature and relative humidity in the chamber, which could affect the normal physiological processes involved in the emission of volatile chemicals (Gouinguené et al., 2001; Gouinguené and Turlings, 2002; Egigu et al., 2014). Therefore, in our experiments, VOCs were collected using a dynamic headspace SPME method. To minimize the volatiles emitted from potting mixture, the pot was covered with an ovenproof polythene bag fitted around the plant stem and then with a piece of aluminum foil. A large hole on top of the glass container lid was closed with a glass cover with a bend opening (4 mm in diameter), which was used to insert the SPME fiber. At the bottom of the glass container was another hole for ventilation. The SPME fiber was conditioned at 250°C for 30 min in a gas chromatograph injection port, according to the manufacturer's guidelines. Plants were kept in the glass container for 1 h before sampling to eliminate any impure volatiles from the system. The SPME needle was inserted into the opening of the glass container, and the fiber was extended to absorb the plant volatiles that escaped in the dynamic headspace. After an hour, the SPME needle was inserted directly into a gas chromatograph-mass spectrometer (GC-MS) thermal desorption port, and thereafter the fiber was extended and kept for 5 min for the desorption of volatile substances. Each treatment repeated four times.

Analysis of Volatile Compounds

The system consisted of a GC (TRACE 1310, Thermo Fisher Scientific, Waltham, MA, United States) that was used for the separation of volatile chemicals and an MS (ISQ Single Quadrupole MS, Thermo Fisher Scientific, Waltham, MA, United States) used for their detection, identification and quantification. The thermally desorbed VOCs were separated in a fused silica capillary column (30 m length \times 0.25 mm diameter \times 0.25 µm film thickness; Zebron, ZB-5 MS Ui). The programming split less injector temperature was maintained at

250°C, whereas the MS transfer line and ion source temperatures were maintained at 280°C. Purified helium (99.999%) was used as a carrier gas, and the flow rate was maintained constantly at 1.0 ml min $^{-1}$. The initial GC oven temperature was set to 40°C for 4 min. The oven temperature was increased from 40 to 250°C at a rate of 8°C min⁻¹ and held for 5 min. The MS was operated in electron ionization mode. The ion energy and emission current were maintained at 70 eV and 25 μ A, respectively. The Xcalibur program (Ver. 2.1, Thermo Electron Corporation, United States) was used for data acquisition, which was performed in a total ion chromatogram with mass range from 33 to 500 amu. The identification of separated compounds was carried out with the NIST 2008 (National Institute of Standards and Technology, Washington DC, United States) database. The Kovats retention index of each volatile component was calculated using the retention time, and the data were matched to the previously published data (Table 1). The peak area

of each component (tentatively identified) of the volatiles was the relative quantity.

Statistical Analyses

Multivariate analysis performed on relative abundance (i.e., compositional) data. The centered log-ratio transformation, mathematically expressed as:

$$\operatorname{Clr}(\mathbf{x}) = \left(\log \left(\frac{\mathbf{x}}{g}(\mathbf{x}) \right), \dots, \log \left(\frac{\mathbf{x}}{g}(\mathbf{x}) \right) \right)$$

where x represents the composition, g(x) is the geometric mean of the composition x, and xD is Euclidean distances between the individual variables. We used the one-way analysis of variance (ANOVA), where means were separated by the least significant difference test. Bonferroni test was use for multiple testing, when comparing different plant cultivars. Data produced from Y-tube olfactometer choice bioassays were analyzed by X^2 test. Cabbage

TABLE 1 | Volatile organic compounds identified in 7 cabbage cultivars and number responses of green peach aphid to 7 cabbage cultivars.

Peak No.	Compound	Cabbage cultivars						
		Qingan.70	Qibao	Qingan 80	Yuanbao	Lvlong	JinLv	Lvqiu 66
Green leaf	volatiles							
1	Trans-2-Hexenal	ND	ND	5.64 ± 0.09	ND	ND	ND	ND
2	Hexanal	ND	ND	9.05 ± 0.22	ND	ND	ND	ND
3	(Z)-3-Hexen-1-ol,	8.02 ± 0.17	8.95 ± 0.20	9.42 ± 0.22	6.98 ± 0.12	7.67 ± 0.15	7.74 ± 0.15	7.51 ± 0.12
4	(Z)-3-hexenyl acetate	8.38 ± 0.14	8.93 ± 0.19	9.72 ± 0.24	3.75 ± 0.03	7.02 ± 0.19	6.48 ± 0.12	6.83 ± 0.12
Terpenes								
5	β-Thujene	3.24 ± 0.03	1.93 ± 0.01	9.11 ± 0.22	2.66 ± 0.02	6.19 ± 0.12	2.61 ± 0.02	6.63 ± 0.12
6	3-Carene	6.91 ± 0.12	ND	2.71 ± 0.01	1.43 ± 0.01	6.69 ± 0.13	3.97 ± 0.03	7.97 ± 0.15
7	á-Phellandrene	1.48 ± 0.01	5.80 ± 0.09	8.00 ± 0.17	ND	2.75 ± 0.02	2.05 ± 0.01	3.09 ± 0.03
8	á-Pinene	5.57 ± 0.07	5.95 ± 0.08	3.87 ± 0.03	2.80 ± 0.02	1.48 ± 0.01	1.32 ± 0.018	7.29 ± 0.15
9	à-Terpineol	1.29 ± 0.01	ND	ND	ND	2.24 ± 0.01	ND	ND
10	D-Limonene	1.37 ± 0.01	2.27 ± 0.01	1.30 ± 0.01	1.45 ± 0.01	4.23 ± 0.06	1.17 ± 0.01	4.25 ± 0.06
11	á-Ocimene	1.93 ± 0.01	5.84 ± 0.09	2.61 ± 0.02	9.47 ± 0.22	1.42 ± 0.01	1.00 ± 0.01	6.84 ± 0.12
12	cis-4-Thujanol	5.91 ± 0.09	1.09 ± 0.01	6.92 ± 0.02	1.66 ± 0.01	3.04 ± 0.03	2.73 ± 0.02	3.50 ± 0.03
13	(+)-2-Carene	ND	9.33 ± 0.22	ND	ND	ND	ND	ND
14	ç-Terpinene	3.02 ± 0.03	5.98 ± 0.09	6.28 ± 0.12	1.30 ± 0.01	1.90 ± 0.01	1.70 ± 0.01	3.76 ± 0.03
15	γ-Terpinene	5.91 ± 0.09	3.50 ± 0.03	9.44 ± 0.22	1.09 ± 0.01	2.73 ± 0.07	1.11 ± 0.01	3.04 ± 0.03
16	Cis-sabinene hydrate	3.60 ± 0.03	1.09 ± 0.01	1.12 ± 0.01	1.33 ± 0.01	1.48 ± 0.01	6.99 ± 0.12	6.05 ± 0.12
17	á-Terpinen-4-ol	1.59 ± 0.01	6.02 ± 0.12	7.17 ± 0.15	ND	1.54 ± 0.02	ND	2.08 ± 0.01
18	Caryophyllene	ND	1.49 ± 0.02	6.59 ± 0.12	ND	ND	ND	ND
19	cis-á-Farnesene	ND	ND	ND	5.88 ± 0.09	ND	ND	1.02 ± 0.01
20	Naphthalene	3.30 ± 0.03	3.30 ± 0.03	ND	ND	2.17 ± 0.01	ND	ND
21	α -Terpinonelene	2.08 ± 0.01	1.82 ± 0.01	4.97 ± 0.06	3.13 ± 0.03	1.02 ± 0.01	9.83 ± 0.22	2.54 ± 0.07
22	β-Myrcene	1.20 ± 0.01	9.79 ± 0.22	4.97 ± 0.06	1.18 ± 0.01	1.46 ± 0.01	1.88 ± 0.01	7.1 ± 0.15
23	(E)- β-farnesene	ND	ND	ND	6.76 ± 0.15	ND	ND	ND
24	1H-Phenalene	1.01 ± 0.01	ND	ND	ND	ND	ND	ND
25	(+)-4-Carene	2.44 ± 0.02	3.99 ± 0.03	ND	ND	ND	8.32 ± 0.17	1.70 ± 0.01
26	(+)-Camphene	7.87 ± 0.15	5.03 ± 0.09	2.27 ± 0.01	1.77 ± 0.01	5.67 ± 0.09	8.08 ± 0.17	6.90 ± 0.12
27	1,8-Cineole	1.21 ± 0.01	5.54 ± 0.09	7.66 ± 0.15	1.60 ± 0.01	5.82 ± 0.09	4.18 ± 0.06	0.0 ± 0.0
Total								
1	Green leaf volatile	16.40 ± 0.31	17.88 ± 0.39	26.84 ± 0.57	10.73 ± 0.15	14.60 ± 0.34	14.22 ± 0.27	14.34 ± 0.244
2	Terpenes	67.15 ± 1.43	72.17 ± 2.09	107.43 ± 2.61	40.02 ± 0.7	53.36 ± 1.18	60.23 ± 1.12	68.73 ± 1.66

Values are mean \pm SE (N = 4). ND indicates not detected.

plant volatiles and nitrogen contents were analyzed through one-way ANOVA; means were separated by the Tukey test. Correlation was used to identify a possible relationship between nitrogen, volatile constituent production, aphid preference of cabbage plants. On the basis of the relative abundance percentage of volatile compounds, principal component analysis (PCA) was used to determine whether plant cultivars in individual species belonged to separate groups. Nineteen major volatile compounds of cabbage cultivars were used to perform analysis. Volatiles produced in small amount were excluded from analysis. Score plots were used to visualize the results. In all cases, means were considered significant at P < 0.05 level. IBM SPSS statistics version 19 (Chicago, IL, United States) was used to conduct all statistical analyses.

RESULTS

Olfactory Choice Test

In the Y-tube olfactometer bioassays, the wingless M. persicae was significantly attracted to Qingan 80 compared with Yuanbao $(\chi^2 = 59.75, P < 0.000)$, Lvlong $(\chi^2 = 20.83, P < 0.000)$, Qingan 70 ($\chi^2 = 27.27$, P < 0.001), Qibao ($\chi^2 = 27.96$, P < 0.001), Lvqiu 66 ($\chi^2 = 24.60$, P < 0.001), and Jinlv ($\chi^2 = 41.86$, P < 0.001). Moreover, *M. persicae* selected Qibao when they relative to Yuanbao ($\chi^2 = 60.73$, P < 0.001), Jinly ($\chi^2 = 29.90$, P < 0.001), Lvqiu 66 ($\chi^2 = 12.16$, P < 0.001), Qingan 70 $(\chi^2 = 4.37, P < 0.036)$, and Lvlong $(\chi^2 = 14.22, P < 0.001)$ (Figure 1). The preference of M. persicae was stronger on Qingan 70 than on Lvlong ($\chi^2 = 3.20$, P = 0.074), Jinly $(\chi^2 = 2.84, P = 0.091)$, Yuanbao $(\chi^2 = 56.82, P < 0.001)$ or Lvqiu 66 (χ^2 = 3.36, *P* = 0.066). Additionally, *M. persicae* showed preference to Lvqiu 66 over Yuanbao ($\chi^2 = 32.14$, P < 0.001), Lvqiu 66 over Jinlv ($\chi^2 = 2.72$, P = 0.099), Lvqiu 66 over Lvlong ($\chi^2 = 1.75$, P = 0.185), Jinlv over Yuanbao ($\chi^2 = 9.00$, P = 0.003), Lvlong over Yuanbao ($\chi^2 = 12.10$, P = 0.001), and Lylong over Jinly ($\chi^2 = 1.05$, P = 0.305). Among all tested cultivars, Qibao and Qingan 70 were observed as highly susceptible cultivars, whereas Yuanbao was the least preferred cultivar by M. persicae. In the Y-tube olfactometer bioassays, the response of wingless M. persicae was significantly different $(F_{7,56} = 21.36, P = 0.012)$ when compared between highly repellent and attractive cultivars (Figure 2).

Headspace Volatiles of Cabbage Cultivars

Twenty-seven different chemical compounds, including 4 GLVs and 23 terpenes, were detected in seven cabbage cultivars. However, 19 compounds out of 27 showed statistical different among seven cabbage cultivars ($F_{6,28} = 5.120$, P = 0.001; **Table 1**). The highest amount of volatile emission was detected in Qingan 80 and Qibao, whereas the lowest was identified in Yuanbao. The total amount of volatiles in Qingan 80 and Qibao were higher than Yuanbao ($F_{6,28} = 6.28$, P = 0.003), whereas the remaining cultivars did not show significant differences with each other. The quantity of GLVs ($F_{6,2} = 5.31$, P = 0.005) and terpenes

($F_{6,42} = 19.26$, P = 0.004) detected in Qingan 80 and Qibao were significantly higher than those detected in Yuanbao (**Figure 3**).

There was nineteen volatile compounds showed significant different among seven cabbage cultivars such as hexanal $(F_{6,42} = 7.92; P < 0.001)$, *Trans*-2-hexanal $(F_{6,42} = 3.36; P < 0.001)$, α -pinene $(F_{6,42} = 9.07; P < 0.001)$, β -thujene $(F_{6,42} = 7.86; P < 0.001)$, 3-carene $(F_{6,42} = 22.14; P < 0.001)$, $\dot{\alpha}$ -ocimene $(F_{6,42} = 22.20; P < 0.000)$, α -caryophyllene $(F_{6,42} = 6.37; P < 0.001)$, α -terpinonelene $(F_{6,42} = 4.27; P < 0.006)$, β -myrcene $(F_{6,42} = 3.19; P = 0.02)$, (E)- β -farnesene $(F_{6,42} = 7.84; P < 0.001)$, (+)-2-carene $(F_{6,42} = 6.81; P < 0.001)$, (+)-4-carene $(F_{6,42} = 14.41; P < 0.001)$, (+)-camphene $(F_{6,42} = 4.33; P < 0.005)$, 1,8-cineole $(F_{6,42} = 10.38; P = 0.003)$, *cis*- \dot{a} -farnesene $(F_{6,42} = 6.67; P < 0.001)$, \dot{a} -terpinen-4-ol (F = 13.88; P < 0.001), γ -terpinene (F = 5.94; P < 0.001), φ -terpinene $(F_{6,42} = 17.61; P = 0.002)$ and *cis*-4-thujanol $(F_{6,42} = 3.02; P < 0.028)$.

Furthermore, α-ocimene ($F_{6,42} = 10.61$, P = 0.017), Thujanol ($F_{6,42} = 1.62$, P = 0.025), β-thujene ($F_{6,42} = 10.23$, P = 0.019), α-caryophyllene ($F_{6,42} = 19.69$, P < 0.001), Trans-2-hexenal ($F_{6,42} = 10.41$, P < 0.001), (E)-β-farnesene ($F_{6,42} = 19.27$, P < 0.001), Hexanal ($F_{6,42} = 4.45$, P = 0.001), 1,8-cineole ($F_{6,42} = 18.78$, P = 0.002), α-terpinen-4-ol ($F_{6,42} = 12.58$, P = 0.003), cis-α-farnesene ($F_{6,42} = 2.04$, P = 0.004), γ-terpinene ($F_{6,42} = 11.19$, P = 0.015), ς -terpinene ($F_{6,42} = 17.02$, P = 0.017) and α-phellandrene ($F_{6,42} = 14.23$, P < 0.001) had significant difference between the highest resistant and the highest susceptible cultivars (**Figure 4**).

A PCA for volatiles emitted by cabbage cultivars showed a clear separation among cultivars. First principal component separated Qingan 80 from the other six remaining cultivars and explained55.4% of the variance. Subsequently, Yuanbao was separated due to differences in volatiles from Qibao, Qingan 70, Lvqiu 66, Lvlong, and Jinlv at the second component (21.5%) (**Figure 5**).

Nitrogen Content in the Leaves of Cabbage Cultivars

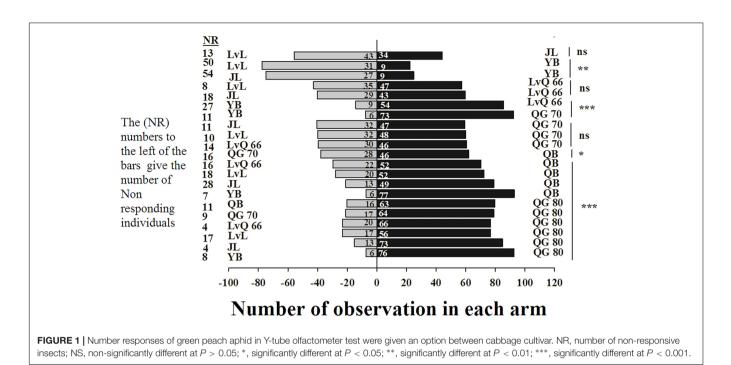
Significant differences were recorded in the nitrogen content of the leaves of seven cabbage cultivars ($F_{6,35} = 7.173$, P = 0.004). The highest nitrogen content was recorded in Qingan 80 and Qibao, whereas the lowest was observed in Yuanbao. The pattern of nitrogen content in the leaves of cultivars, from the lowest to the highestwas as follows: Yuanbao < Jinlv < Lvlong < Lvqiu 66 < Qingan 70 < Qibao < Qingan 80 (**Figure 6**).

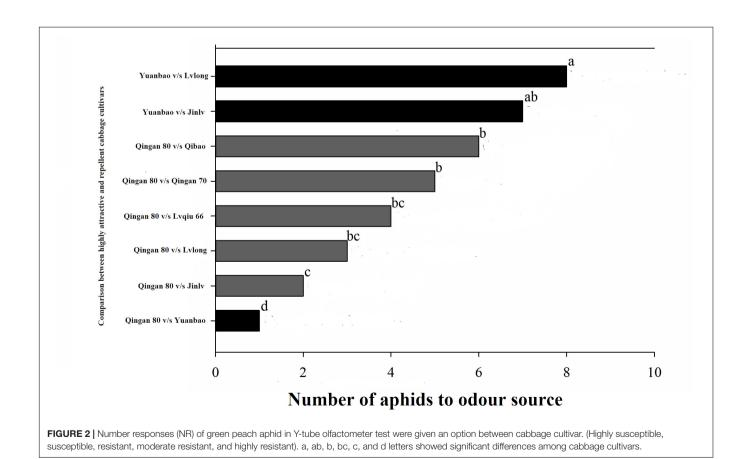
Correlation of Plant Nitrogen Content and Wingless *M. persicae* Attraction

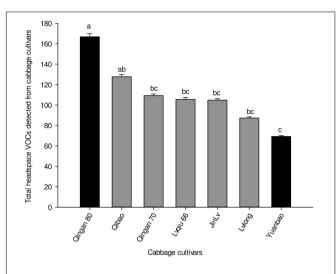
A significant (P = 0.002) and a positive (r = 0.885) correlation was observed between wingless *M. persicae* population and nitrogen content of cabbage cultivars. *M. persicae* were attracted to the cultivars having higher nitrogen content in the leaves (**Figure 7**).

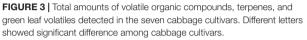
Correlation of VOCs With Nitrogen Content

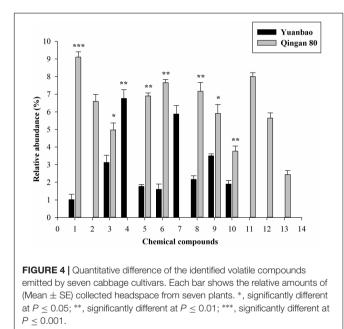
A significant (P = 0.001) and positive (r = 0.858) correlation was observed between wingless *M. persicae* and VOCs among











cabbage cultivars. As the VOCs increased, the aphid preference also increased. Moreover, *M. persicae* are more attracted to cultivars with higher nitrogen content that release higher amount of VOCs (**Figure 8**).

Correlation of VOCs, Nitrogen Content and Aphid

A significant (P = 0.002) and positive (r = 0.858) correlation was observed between wingless *M. persicae*, VOCs and nitrogen content among cabbage cultivars. As the nitrogen increased, VOCs also increased, similarly, the aphid preference also increased (**Figure 9**).

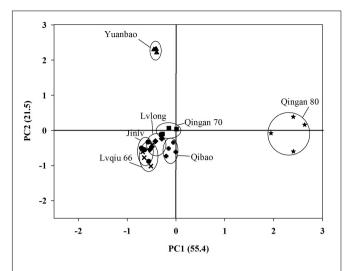
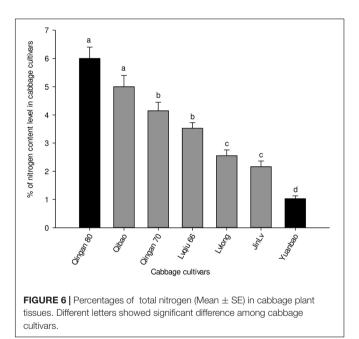


FIGURE 5 | Principal Component Analysis (PCA) for seven cabbage cultivars based on the 16 different chemical compounds (measured as relative abundances of total peak area in individual cultivar in SPME headspace volatile collection.



DISCUSSION

The behavioral response of herbivore can be altered based on their preference for host plant cultivars. In this study, *M. persicae* was attracted differently among seven cabbage cultivars, providing new insight into the relationship between herbivore host plant selections based on semiochemicals. These semiochemicals can potentially be used in pest control by manipulating the behavior of *M. persicae*. The results showed that wingless *M. persicae* exhibited a significant preference to the odors of Qingan 80 but no attraction to the odors of Yuanbao plants. In the olfactometer experiments, herbivore attraction

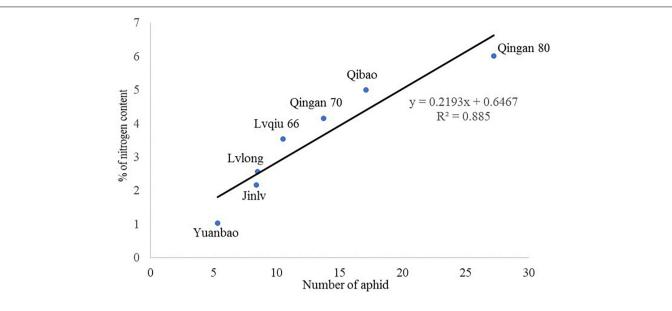
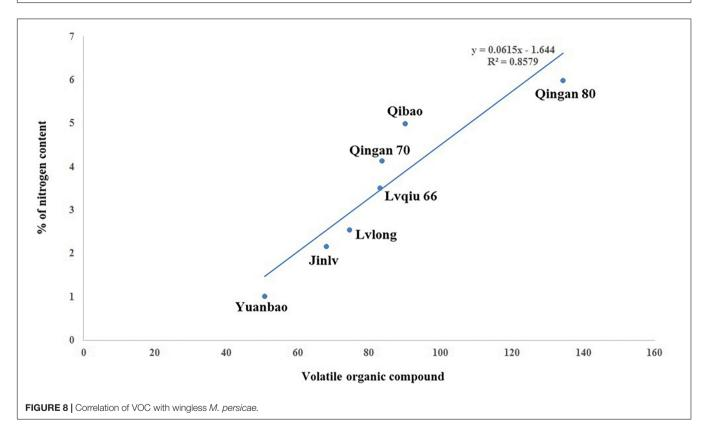


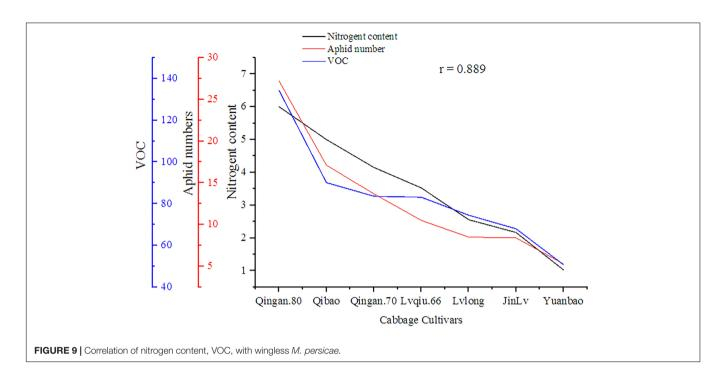
FIGURE 7 | Correlation of nitrogen content with wingless M. persicae.



to the host plants mainly depend on the plant olfactory cues. Therefore, we assume that plant volatiles play a pivotal role for *M. persicae* host plant selection. Our results was supported by a previous study showing different behavioral preference of *M. persicae* on odor blends of four potato cultivars (Eigenbrode et al., 2002; Werner et al., 2009; Rajabaskar et al., 2013). Although it is not known yet which VOCs are responsible for the attraction

of *M. persicae*, some VOC blends may act as kairomones for herbivorous insects (Park and Hardie, 2003; Tasin et al., 2007; Najar-Rodriguez et al., 2010; Webster et al., 2010).

Plant cultivars can be categorized based on the emitted VOCs, which indicate a remarkable correlation between herbivore attraction and mixture of volatile emission (Bleeker et al., 2009; Darshanee et al., 2017). Our PCA results separated the



most attractive, the most repellent and moderate attractive plants based on the VOCs. These results imply a consistent relationship between volatile chemical compounds emitted by the host plants and the preference behavior of *M. persicae*. It has been recognized that aphids use their antennae to detect odor emitted by their host plants, which could influence their acceptance of host plants (Picket et al., 1992; Storer et al., 1996). The host plant searching behavior of the bean black aphid, *Aphis fabae* Scopoli, was affected by15 chemical compounds (Webster et al., 2008a,b; Webster et al., 2012), while the wingless aphids responded to 11 different compounds (Kasmi et al., 2017). We have identified 19 important chemical compounds that showed significant differences among the cabbage cultivars, but 13 compounds showed significant differences among highly attractive and repellent cultivars.

The majority of volatiles emitted from the cabbage cultivars belong to terpene and GLVs classes. Most terpenes are info chemicals for herbivore species when emitted from the related host plants (Francis et al., 2005). Since aphids are known to discriminate small changes in the ratios of volatile compounds (Webster et al., 2012), the overall blend of volatiles emitted is likely responsible for host selection of *M. persicae* (Ngumbi et al., 2007). We found that the higher amount of total headspace volatile emission of Qingan 80 compared with the repellent cultivar Yuanbao, which may help to explain the strong arresting behavior of the aphids. However, it remains possible that the aphid behavior does not rely on particular compounds, but rather specific combinations and that many different blends can be attractive for *M. persicae*. Indeed, aphids often show strong responses to a blend of VOCs compared with an individual VOC (Michael et al., 2010; Bruce and Pickett, 2011). The behavior of the aphids can be altered by removing any one component or VOC class (Ngumbi et al., 2007). Some volatile substances, such

as (Z)-3-hexen-1-ol, α -pinene, (E)- β -caryophyllene, α -humulene and azulene, are related to host plant selection of herbivore pests (Williams et al., 2005; Domingue et al., 2016; Darshanee et al., 2017). These results are consistent with our finding that the VOCs detected were generally the same as detected previous studies. In our study, α-caryophyllene, α-phellendrene, hexanal and Trans-2-hexanal were prominent chemical compounds in the most aphid attractive cultivar Qingan 80. The emission levels of α -caryophyllene within volatile blends can repel or attract herbivores and enhance recruitment of biological control agents (Cook et al., 2007; Kos et al., 2013). a-phellandrene has also been shown to have similar chemical properties that can act as herbivore attractive chemical compounds (Raffaele et al., 2007; Kreuzwieser et al., 2014). Moreover, some research evidence has shown the ability to change behavioral responses of herbivorous when plants emit more hexanal and Trans-2hexanal chemical constituents (Rodriguez-Saona et al., 2006; Von Merey et al., 2011). However, (E)-β-farnesene and cis- α -farnesene emission was considerably higher in the cultivar Yuanbao which was least preference cultivar for the aphids. (E)-β-farnesene elicited a negative behavioral response toward aphids, which suggests it might be a repellent and is considered to be the main component of alarm pheromones released by aphids in response to parasitoids or predator attacks (Hardie et al., 1999; Verheggen et al., 2007; Vandermoten et al., 2012). (E)- β -farnesene is released from the specialized foliar trichomes in numerous plant species and is a common element of volatile blends induced by herbivore (Szafranek et al., 1998; Cavaleiro et al., 2002; Turlings and Ton, 2006).

Plant volatile emission and nutrients have a relationship. Among the plant nutrients, nitrogen is frequently considered as a limiting resource for insects, and the nitrogen content in plant leaves is used as a food quality indicator, as well as

an important factor in host selection by phytophagous insects (Scriber and Slansky, 1981). We found that M. persicae performed better on plants with higher nitrogen than those with lower nitrogen content. This trend was more obvious in some cultivars. Therefore, we hypothesized that high or low nitrogen affected the performance of the aphids differently. For instance, Yuanbao, which had low nitrogen, was more resistant to the aphids, but Qingan80, which contained high amount of nitrogen, was more susceptible to aphids. Similar relationships have been commonly found in the studies dealing with plant nutrition (Ponder et al., 2000; Lawlor et al., 2001; TerSteege et al., 2001; Liu et al., 2016). The nitrogen content of host plants is significantly correlated with herbivore attraction and development time (Jallow and Zalucki, 2003; Van Tol et al., 2004; Storey, 2007). This has been shown by host preference, offspring performance and intrinsic rate of increase (r_m) of aphids. In the current study, we showed a remarkable relationship among M. persicae attraction, plant nitrogen content and total volatile emissions. It implies that nitrogen content of the plants has a significant impact on volatile emission and preference behavior of M. persicae. In line with our findings, some research evidence showed that the nitrogen level on cotton plants directly affected plant volatile emissions, as well as attraction of the herbivore pest, Spodoptera exigua (Olson et al., 2009). In future studies, it will be necessary to examine the attraction level of parasites or predators for the host plants, which were more abundant than the M. persicae, as there might be correlation among natural enemy attraction, plant volatile emission and nitrogen content in cabbage plants.

CONCLUSION

This experiment provide a positive relationship between nitrogen content and VOC emission in leaves of cabbage cultivars. Our finding regarding the interaction between *M. persicae* attraction,

REFERENCES

- Ahmed, N., Darshanee, H. L. C., Fu, W.-Y., Hu, X.-S., Fan, Y., and Liu, T.-X. (2018). Resistance of seven cabbage cultivars to green peach aphid (Hemiptera: Aphididae). J. Econ. Entomol. 111, 909–916. doi: 10.1093/jee/ tox354
- Akol, A. M., Njagi, P. G. N., Sithanantham, S., and Muke, J. M. (2003). Effects of two neem insecticide formulations on the attractiveness, acceptability and suitability of diamondback moth larvae to the parasitoid, *Diadegma mollipla* (Holmgren) (Hym.: Ichneumonidae). J. Appl. Entomol. 127, 325–331. doi: 10.1046/j.1439-0418.2003.00771.x
- Arimura, G. I., Matsui, K., and Takabayashi, J. (2009). Chemical and molecular ecology of herbivore-induced plant volatiles: proximate factors and their ultimate functions. *Plant Cell Physiol.* 50, 911–923. doi: 10.1093/pcp/ pcp030
- Bengtsson, M., Backman, A. C., Liblikas, I., Ramirez, M. I., Borg-Karson, A. K., Ansebo, L., et al. (2001). Plant odor analysis of Apple: antennal response of codling moth females to apple volatiles during phonological development. J. Agric. Food Chem. 49, 3736–3741. doi: 10.1021/jf01 00548
- Birkett, M. A., Bruce, T. J. A., Martin, J. L., Smart, L. E., Oakley, J., and Wadhams, L. J. (2004). Responses of female orange wheat blossom midge, *Sitodiplosis mosellana*, to wheat panicle volatiles. *J. Chem. Ecol.* 30, 1319–1328. doi: 10.1023/ B:JOEC.0000037742.05022.9f

nitrogen content and VOC emissions might be exploited as an important component for IPM programs, although volatile chemical application is currently in its infancy for practical usage under open field conditions. Future studies should focus on investigating the role of particular compounds emitted after herbivore damage and identifying changes in the overall emitted volatile blends, which would significantly enhance our understanding of the olfactory cues used in host plant selection behavior of aphids.

AUTHOR CONTRIBUTIONS

NA, HLCD, and T-XL conceived and designed the experiments and wrote the manuscript. NA, HLCD, and Z-FZ performed the experiments. NA, HLCD, and IK analyzed the data.

FUNDING

This work was supported by National Natural Science Foundation of China (31471819), Special Fund for Agro-Scientific Research in the Public Interest (201303019), National Basic Research Program of Ministry of Science and Technology, China (973 Program, 2013CB127600), and China Agriculture Research System (CARS-25-B-06).

ACKNOWLEDGMENTS

Our special thanks to Yong-Liang Fan and Zelle Huma for their valuable technical instructions for doing experiments and data analysis. We are glad for the support of all students and staff in the Key Laboratory of Applied Entomology, Northwest A&F University at Yangling, Shaanxi, China.

- Bleeker, P. M., Diergaarde, P. J., Guerra, K. A. J., Weidner, W., Schutz, S., de-Both, M. T. J., et al. (2009). The role of specific tomato volatiles in tomatowhitefly interaction. *Plant Physiol.* 151, 925–935. doi: 10.1104/pp.109.14 2661
- Bruce, T. J. A., and Pickett, J. A. (2011). Perception of plant volatile blends by herbivorous insects- finding the right mix. *Phytochemistry* 72, 1605–1611. doi: 10.1016/j.phytochem.2011.04.011
- Bruce, T. J. A., Wadhams, L. J., and Woodcock, C. M. (2005). Insect host location: a volatile situation. *Trends Plant Sci.* 10, 269–274. doi: 10.1016/j.tplants.2005. 04.003
- Cavaleiro, C., Salgueiro, L. R., Antunes, T., Sevinate-Pinto, I., and Barros, J. G. (2002). Composition of the essential oil and micro-morphology of trichomes of *Teucrium salviastrum*, an endemic species from Portugal. *Flavour Fragr. J.* 17, 287–291. doi: 10.1002/ffj.1068
- Cook, S. M., Khan, Z. R., and Pickett, J. A. (2007). The use of push-pull strategies in integrated pest management. *Annu. Rev. Entomol.* 52, 375–400. doi: 10.1146/ annurev.ento.52.110405.091407
- Darshanee, H. L. C., Ren, H., Ahmed, N., Zhang, Z. F., Liu, Y. H., and Liu, T. X. (2017). Volatile-mediated attraction of greenhouse whitefly *Trialeurodes* vaporariorum to tomato and eggplant. *Front. Plant Sci.* 8:1285. doi: 10.3389/ fpls.2017.01285
- Dicke, M., and Baldwin, I. T. (2010). The evolutionary context for herbivoreinduced plant volatiles: beyond the 'cry for help'. *Trends Plant Sci.* 15, 167–175. doi: 10.1016/j.tplants.2009.12.002

- Domingue, M., Andreadis, J., Silk, S. S., Ryall, P. J. K. L., and Baker, T. C. (2016). Interaction of visual and chemical cues in promoting attraction of Agrilus planipennis. J. Chem. Ecol. 42, 490–496. doi: 10.1007/s10886-016-0706-y
- Egigu, M. C., Ibrahim, M. A., Riikonen, J., Yahiya, A., Holopainen, T., Tiitto, R. J., et al. (2014). Effects of rising temperature on secondary compounds of yeheb (*Cordeauxia edulis* Hemsley). *Am. J. Plant Sci.* 5, 517–527. doi: 10.4236/ajps. 2014.55066
- Eigenbrode, S. D., Ding, H., Shiel, P., and Berger, P. H. (2002). Volatiles from potato plants infected with potato *leafroll* virus attract and arrest the virus vector, *Myzus persicae* (Homoptera: Aphididae). *Proc. R. Soc. Lond. B. Biol. Sci.* 269, 455–460. doi: 10.1098/rspb.2001.1909
- Francis, F., Vandermoten, S., Verheggen, F., Lognay, G., and Haubruge, E. (2005). Is the (E)-*b*-farnesene only volatile terpenoid in aphids? *J. Appl. Entomol.* 129, 6–11. doi: 10.1111/j.1439-0418.2005.00925.x
- Fritz, R. S., and Simms, E. L. (1992). Plant Resistance to Herbivores and Pathogens. Chicago, IL: University of Chicago Press. doi: 10.1016/0169-5347(92)90015-4
- Gouinguené, S., and Turlings, T. C. J. (2002). The effects of abiotic factors on induced volatile emission in corn plants. *Plant Physiol.* 129, 1296–1307. doi: 10.1104/pp.001941
- Gouinguené, S., Degen, T., and Turlings, T. C. J. (2001). Variability in herbivoreinduced odour emissions among maize cultivars and their wild ancestors (teosinte). *Chemoecology* 11, 9–16. doi: 10.1007/PL00001832
- Hardie, J., Pickett, J. A., Pow, E. M., and Smiley, D. W. M. (1999). "Aphids," in Pheromones of Non-Lepidopteran Insects Associated with Agricultural Plants, eds J. Hardie and A. K. Minks (Wallingford: CAB International), 227–250. doi: 10.1046/j.1440-6055.2000.0152c.x
- Himanen, S. J., Li, T., Blande, J. D., and Holopainen, J. K. (2017). "Volatile organic compounds in integrated pest management of *Brassica* oilseed crops," in *Integrated Management of Insect Pests on Canola and other Brassica Oilseed Crops*, ed. G. V. P. Reddy (Wallingford: CABI Publishing), 281–294. doi: 10. 1079/9781780648200.0281
- Jallow, M. F. A., and Zalucki, M. P. (2003). Relationship between oviposition preference and offspring performance in Australian *Helicoverpa armigera* (Hübner) (Lepidoptera: Noctuidae). *Aust. J. Entomol.* 42, 343–348. doi: 10.1046/ j.1440-6055.2003.00365.x
- Jansson, R. K., and Smilowitz, Z. (1986). Influence of nitrogen on population parameters of potato insects: abundance, population growth, and within-plant distribution of the green peach aphid, *Myzus persicae. Environ. Entomol.* 15, 49–55. doi: 10.1093/ee/15.1.49
- Kasmi, A., Majdi, H., Emmanuel, G. R., Manef, A., Jalloul, B., and Christine, D. (2017). Chemical composition and behavioral effects of five plant essential oils on the green pea aphid *Acyrthosiphon pisum* (Harris) (Homoptera: Aphididae). *Chem. Biodivers.* 14:e1600464. doi: 10.1002/cbdv.201600464
- Kesselmeier, J., and Staudt, M. (1999). Biogenic volatile organic compounds (VOC): an overview on emission, physiology and ecology. J. Atmos. Chem. 33, 23–88. doi: 10.1023/A:1006127516791
- Kos, M., Houshyani, B., Overeem, A. J., Bouwmeester, H. J., Weldegergis, B. T., Van Loon, J. J. A., et al. (2013). Genetic engineering of plant volatile terpenoids: effects on an herbivore, a predator and a parasitoids. *Pest Manag. Sci.* 69, 302–311. doi: 10.1002/ps.3391
- Kreuzwieser, J., Scheerer, U., Kruse, J., Burzlaff, T., Honsel, A., Alfarraj, S., et al. (2014). The Venus flytrap attracts insects by the release of volatile organic compounds. J. Exp. Bot. 65, 755–766. doi: 10.1093/jxb/ert455
- Lawlor, D. W., Lemaire, G., and Gastal, F. (2001). "Nitrogen, plant growth and crop yield," in *Plant Nitrogen*, eds P. J. Lea and J. F. Morot-Gaudry (Berlin: Springer-Verlag), 343–367.
- Liu, Y. H., Kang, Z. W., Guo, Y., Zhu, G. S., Shah, M. M. R., Song, Y., et al. (2016). Nitrogen hurdle of host alternation for a polyphagous aphid and the associated changes of endosymbionts. *Sci. Rep.* 6:24781. doi: 10.1038/srep24781
- Magalhaes, D. M., Borges, M., Laumann, R. A., Sujii, E. R., Mayor, P., Caulfield, J. C., et al. (2012). Semiochemicals from herbivory induced cotton plants enhance the foraging behaviour of the cotton boll weevil, *Anthonomus grandis. J. Chem. Ecol.* 38, 1528–1538. doi: 10.1007/s10886-012-0216-5
- McDaniel, T., Tosh, C. R., Gatehouse, A. M. R., George, D., Robson, M., and Brogan, B. (2016). Novel resistance mechanisms of a wild tomato against the glasshouse whitefly. *Agron. Sustain. Dev.* 36:14. doi: 10.1007/s13593-016-0 351-4

- Michael, A. B., Toby, J. A. B., and John, A. P. (2010). Repellent activity of Nepeta grandiflora and Nepeta clarkei (Lamiaceae) against the cereal aphid, Sitobion avenae (Homoptera: Aphididae). Phytochem. Lett. 3, 139–142. doi: 10.1016/j. phytol.2010.05.001
- Moravvej, G. H., and Hatefi, S. (2008). Role of nitrogen content of pea (*Pisum sativum* L.) on pea aphid (*Acyrthosiphon pisum* Harris) establishment. *Caspian J. Environ. Sci.* 6, 113–131.
- Najar-Rodriguez, A. J., Galizia, C. G., Stierle, J., and Dorn, S. (2010). Behavioral and neurophysiological responses of an insect to changing ratios of constituents in host plant-derived volatile mixtures. *J. Exp. Biol.* 213, 3388–3397. doi: 10.1242/ jeb.046284
- Ngumbi, E., Eigenbrode, S. D., Bosque-Perez, N. A., Ding, H., and Rodriques, A. (2007). *M. persicae* is arrested more by blends than by individual compounds elevated in headspace of PLRV-infected potato. *J. Chem. Ecol.* 33, 1733–1747. doi: 10.1007/s10886-007-9340-z
- Olson, D. M., Cortesero, A. M., Rains, G. C., Potter, T., and Joe, L. W. (2009). Nitrogen and water affect direct and indirect plant systemic induced defense in cotton. *Biol. Control* 49, 239–244. doi: 10.1016/j.biocontrol.2009.02.011
- Park, K. C., and Hardie, J. (2003). Electroantennogram responses of aphid nymphs to plant volatiles. *Physiol. Entomol.* 28, 215–222. doi: 10.1046/j.1365-3032.2003. 00335.x
- Picket, J. A., Wadhams, L. J., Woodcook, C., and Hardie, M. J. (1992). The chemical ecology of aphids. *Annu. Rev. Entomol.* 37, 67–90. doi: 10.1146/annurev.en.37. 010192.000435
- Pickett, J. A., and Glinwood, R. (2007). "Chemical ecology," in *Aphids as Crop Pests*, eds H. van Emden and R. Harrington (Wallingford: CAB International).
- Piesik, D., Panka, D., Jeske, M., Wenda-Piesik, A., Delaney, K. J., and Weaver, D. K. (2013). Volatile induction of infected and neighboring uninfected plants potentially influences attraction/repellence of a cereal herbivore. J. Appl. Entomol. 137, 296–309. doi: 10.1111/j.1439-0418.2012.01742.x
- Ponder, K. L., Pritchard, J., Harrington, R., and Bale, J. S. (2000). Difficulties in location and acceptance of phloem sap combined with reduced concentration of phloem amino acids explain lowered performance of the aphid *Rhopalosiphum padi* on nitrogen deficient barley (*Hordeum vulgare*) seedlings. *Entomol. Exp. Appl.* 97, 203–210. doi: 10.1046/j.1570-7458.2000.00731.x
- Powell, G., and Hardie, J. (2001). The chemical ecology of aphid host alternation: how do return migrants find the primary host plant? *Appl. Entomol. Zool.* 36, 259–267. doi: 10.1303/aez.2001.259
- Raffaele, S., Mongrand, S., Gamas, P., Niebel, A., and Ott, T. (2007). Genomewide annotation of remorins, a plant-specific protein family: evolutionary and functional perspectives. *Plant Physiol.* 145, 593–600. doi: 10.1104/pp.107. 108639
- Rajabaskar, D., Ding, H., Wu, Y., and Eigenbrode, S. D. (2013). Behavioural responses of green peach aphids, *Myzus persicae* (Sulzer), to the volatile Organic compound emissions from four potato varieties. *Am. J. Potato Res.* 90, 171–178. doi: 10.1007/s12230-012-9282-z
- Rodriguez-Saona, C., Poland, M., Miller, J. R., Stelinski, L. L., Grant, G. G., Groot, D. P., et al. (2006). Behavioral and electrophysiological responses of the emerald ash borer, *Agrilus planipennis*, to induced volatiles of Manchurian ash, *Fraxinus mandshurica. Chemoecology* 16, 75–86. doi: 10.1007/s00049-005-0329-1
- Saad, K. A., Roff, M. N. M., Hallett, R. H., and Idris, A. B. (2015). Aphid-induced defenses in chilli affect preferences of the whitefly, *Bemisia tabaci* (Hemiptera: Aleyrodidae). *Sci. Rep.* 5:13697. doi: 10.1038/srep13697
- Scriber, J. M., and Slansky, F. (1981). The nutritional ecology of immature insects. Annu. Rev. Entomol. 26, 183–211. doi: 10.1146/annurev.en.26.010181.001151
- Shrivastava, G., Rogers, M., Wszelaki, A., Panthee, D. R., and Chen, F. (2010). Plant volatiles-based insect pest management in organic farming. *Crit. Rev. Plant Sci.* 29, 123–133. doi: 10.1080/07352681003617483
- Storer, J. R., Powell, G., and Hardie, J. (1996). Settling responses of aphids in air permeated with non-host plant volatiles. *Entomol. Exp. Appl.* 80, 76–78. doi: 10.1111/j.1570-7458.1996.tb00889.x
- Storey, M. C. (2007). "Preference and performance of the water Lily aphid (*Rhopalosiphum nymphaeae*) among native and Invasive duck weeds (Lemnaceae)," in *Electronic Theses & Dissertations 693*, ed. N. Jack (Statesboro, GA: Georgia Southern University).
- Szafranek, B., Malinski, E., and Szafranek, J. (1998). These squiterpene compositions of leaf cuticular neutral lipids of ten polish cultivars of *Solanum tuberosum*. J. Sci. Food Agric. 76, 588–592. doi: 10.1002/(sici)1097-0010

- Tasin, M., Backman, A. C., Coracini, M., Casado, D., Ioriatti, C., and Witzgall, P. (2007). Synergism and redundancy in a plant volatile blend attracting grapevine moth females. *Phytochemistry* 68, 203–209. doi: 10.1016/j.phytochem.2006. 10.015
- TerSteege, M. W., Stulen, I., and Mary, B. (2001). "Nitrogen in the environment," in *Plant Nitrogen*, eds P. J. Lea and J. F. Morot-Gaudry (Berlin: Springer-Verlag), 379–397.
- Troncoso, A. J., Vargas, R. R., Tapia, D. H., Olivares-Donoso, R., and Niemeyer, H. M. (2005). Host selection by the generalist aphid *Myzus persicae* (Hemiptera: Aphididae) and its subspecies specialized on tobacco, after being reared on the same host. *Bull. Entomol. Res.* 95, 23–28. doi: 10.1079/BER2004334
- Turlings, T. C. J., and Ton, J. (2006). Exploiting scents of distress: the prospect of manipulating herbivore-induce plant odor to enhance the control of agricultural pests. *Curr. Opin. Plant Biol.* 9, 421–427. doi: 10.1016/j.pbi.2006. 05.010
- Van Tol, R. W. H. M., Van, D. N., and Sabelis, M. W. (2004). Host plant preference and performance of the vine weevil Otiorhynchus sulcatus. Agric. For. Entomol. 6, 267–278. doi: 10.1111/j.1461-9555.2004.00232.x
- Vandermoten, S., Mescher, M. C., Francis, F., Haubruge, E., and Verheggen, F. (2012). Aphid alarm pheromone: an overview of current knowledge on biosynthesis and functions. *Insect Biochem. Mol. Biol.* 42, 155–163. doi: 10.1016/ j.ibmb.2011.11.008
- Verheggen, F. J., Arnaud, L., Bartram, S., Gohy, M., and Haubruge, E. (2008). Aphid and plant secondary metabolites induce oviposition in an aphidophagous hoverfly. J. Chem. Ecol. 34, 301–307. doi: 10.1007/s10886-008-9434-2
- Verheggen, F. J., Fagel, Q., Heuskin, S., Lognay, G., Francis, F., and Haubruge, E. (2007). Electrophysiological and behavioral responses of the multicolored Asian lady beetle, *Harmonia axyridis* Pallas, to sesquiterpene Semiochemicals. *J. Chem. Ecol.* 33, 2148–2155. doi: 10.1007/s10886-007-9370-6
- Von Merey, G., Veyrat, N., Mahuku, G., Valdez, R. L., Turlings, T. C. J., and Alessandro, M. D. (2011). Dispensing synthetic green leaf volatiles in maize fields increases the release of sesquiterpenes by the plants, but has little effect on the attraction of pest and beneficial insects. *Phytochemistry* 72, 1838–1847. doi: 10.1016/j.phytochem.2011.04.022
- Wang, H., Guo, W. F., Zhang, P. J., Wu, Z. Y., and Liu, S. S. (2008). Experience-induced habituation and preference towards non-host plant odors

in ovipositing females of a moth. J. Chem. Ecol. 34, 330–338. doi: 10.1007/ s10886-008-9433-3

- Webster, B., Bruce, T., Pickett, J., and Hardie, J. (2010). Volatiles functioning as host cues in a blend become non-host cues when presented alone to the black bean aphid. *Anim. Behav.* 79, 451–457. doi: 10.1016/j.anbehav.2009. 11.028
- Webster, B., Bruce, T. J. A., Dufour, S., Birkemeyer, C., Birkett, M. A., Hardie, J., et al. (2008a). Identification of volatile compounds used in host location by the black bean aphid, *Aphis fabae. J. Chem. Ecol.* 34, 1153–1161. doi: 10.1007/ s10886-008-9510-7
- Webster, B., Bruce, T. J. A., Pickett, J. A., and Hardie, J. (2008b). Olfactory recognition of host plants in the absence of host-specific volatile compounds. *Commun. Integr. Biol.* 1, 167–169. doi: 10.4161/cib.1.2. 7111
- Webster, B., Qvarfordt, E., Olsson, U., and Glinwood, R. (2012). Different roles for innate and learnt behavioral responses to odors in insect host location. *Behav. Ecol.* 24, 366–372. doi: 10.1093/beheco/ars172
- Werner, B. J., Mowry, T. M., Bosque-Pérez, N. A., Ding, H., and Eigenbrode, S. D. (2009). Changes in green peach aphid responses to potato *leafroll* virus-induced volatiles emitted during disease progression. *Environ. Entomol.* 38, 1429–1438. doi: 10.1603/022.038.0511
- Williams, L. III, Rodriguez-Saona, C., Pare, P. W., and Crafts-Brandner, S. J. (2005). The piercing-sucking herbivores *Lygus hesperus* and *Nezara viridula* induce volatile emissions in plants. *Arch. Insect Biochem. Physiol.* 58, 84–96. doi: 10.1002/arch.20035

Conflict of Interest Statement: The authors declare that the research was conducted in the absence of any commercial or financial relationships that could be construed as a potential conflict of interest.

Copyright © 2019 Ahmed, Darshanee, Khan, Zhang and Liu. This is an open-access article distributed under the terms of the Creative Commons Attribution License (CC BY). The use, distribution or reproduction in other forums is permitted, provided the original author(s) and the copyright owner(s) are credited and that the original publication in this journal is cited, in accordance with accepted academic practice. No use, distribution or reproduction is permitted which does not comply with these terms.