



# Modification of the Sensory Profile and Volatile Aroma Compounds of Tomato Fruits by the Scion × Rootstock Interactive Effect

Maja Jukić Špika<sup>1,2</sup>, Gvozden Dumičić<sup>3</sup>\*, Karolina Brkić Bubola<sup>4</sup>, Barbara Soldo<sup>5</sup>, Smiljana Goreta Ban<sup>2,4</sup>, Gabriela Vuletin Selak<sup>1,2</sup>, Ivica Ljubenkov<sup>5</sup>, Marija Mandušić<sup>1</sup> and Katja Žanić<sup>1</sup>

<sup>1</sup> Department of Applied Sciences, Institute for Adriatic Crops and Karst Reclamation, Split, Croatia, <sup>2</sup> Centre of Excellence for Biodiversity and Molecular Plant Breeding, Zagreb, Croatia, <sup>3</sup> Department of Plant Sciences, Institute for Adriatic Crops and Karst Reclamation, Split, Croatia, <sup>4</sup> Department of Agriculture and Nutrition, Institute of Agriculture and Tourism, Poreč, Croatia, <sup>5</sup> Department of Chemistry, Faculty of Science, University of Split, Split, Croatia

#### **OPEN ACCESS**

#### Edited by:

Alessandro Vitale, University of Catania, Italy

#### Reviewed by:

Youssef Rouphael, University of Naples Federico II, Italy Halit Yetisir, Erciyes University, Turkey

> \*Correspondence: Gvozden Dumičić gdumicic@krs.hr

#### Specialty section:

This article was submitted to Crop and Product Physiology, a section of the journal Frontiers in Plant Science

Received: 12 October 2020 Accepted: 28 December 2020 Published: 20 January 2021

#### Citation:

Jukić Špika M, Dumičić G, Brkić Bubola K, Soldo B, Goreta Ban S, Vuletin Selak G, Ljubenkov I, Mandušić M and Žanić K (2021) Modification of the Sensory Profile and Volatile Aroma Compounds of Tomato Fruits by the Scion × Rootstock Interactive Effect. Front. Plant Sci. 11:616431. doi: 10.3389/fpls.2020.616431 Sensory quality is of increasing importance to consumer decisions in choosing a product, and it is certainly an important factor in repurchasing in terms of meeting the necessary aroma quality and taste properties. To better understand the effects of rootstocks and scions on fruit quality, the sensory profile and volatile aroma composition of the fruits of hydroponically grown tomato plants were evaluated. Experiments were established using the tomato cultivars Clarabella and Estatio as scions during two spring-summer seasons. In both experiments, the scion plants were self-grafted or grafted onto rootstocks of cultivars Arnold, Buffon, Emperador, and Maxifort, with the exception that in experiment 1, the Estatio scion was not grafted onto Buffon. The scions and rootstocks caused differences in observed sensory properties in both experiments. For most of the sensory traits, interaction effects between scion and rootstock were observed. Compared to those obtained from self-grafted Clarabella, the fruits obtained from Clarabella grafted onto Buffon in the first experiment and Clarabella grafted onto Arnold in the second experiment were sweeter by one measurement unit. The contents of seven aldehydes, six alcohols, five terpenes and two ketones were determined. A lower accumulation of total aldehydes, 22-45%, due to lower amounts of pentanal, (E)-2-heptanal and (E,E)-2,4-decadienal, was found in the fruits from plants where Estatio was rootstock compared with the other rootstocks treatments. Clarabella as a rootstock increased (Z)-3-hexenal + (E)-2-hexenal accumulation from 35 to 65%. Grafting Clarabella onto the tested rootstocks led to a change in the composition of volatile compounds, while differences between the combinations with Estatio as a scion were generally not recorded. Fruits from self-grafted Clarabella had higher (Z)-3-hexenal + (E)-2-hexenal concentrations than did fruits from Clarabella grafted onto Arnold (for 54%) and Emperador (for 68%), and in the second experiment, grafting onto all commercial rootstocks reduced (Z)-3-hexenal + (E)-2-hexenal concentrations, from 25 to 74%, compared to those from self-grafted Clarabella. Higher (+)-2-carene and

(–)-caryophyllene oxide concentrations were attained in plants in which Clarabella was grafted onto Maxifort (by 56%) and plants in which Estatio was grafted onto Arnold (by 36%) compared to self-grafted plants. This study showed the possibility of altering the composition of volatile aroma compounds and sensory properties of tomato fruits by the use of grafting techniques.

Keywords: Solanum lycopersicum (L.), grafting, firmness, juiciness, hydroponic, sensory quality, volatile aroma compound, texture

## INTRODUCTION

To combat the consequences of climate change and achieve profitability, tomato production techniques undergo continual improvements. Good agronomic performance, such as mitigation of stress effects, fruit size uniformity, color appearance, and high yield, is an important factor in tomato breeding programs (Paolo et al., 2018). Thus, vegetable grafting has gained a great deal of attention for overcoming problems, not only to overcome soil-borne diseases or airborne pests but also to improve crop performance under unfavorable conditions, such as water, salt, nutrient, and temperature stresses (Goreta et al., 2008; Rouphael et al., 2008; Colla et al., 2010; King et al., 2010; Lee et al., 2010; Schwarz et al., 2010; Ban et al., 2014). Moreover, many rehearses reported grafting as a tool to overcome multiple abiotic stresses which usually occur under open field conditions (Khah et al., 2006; Rouphael et al., 2008; Djidonou et al., 2016; Casals et al., 2018). Compared with non-grafted plants, commercially available rootstocks usually have a larger and stronger root system that enables them to absorb water and nutrients much more effectively (Lee et al., 2010). These rootstock characteristics have led to a noticeable increase in fruit yield - one of the major advantages of using grafted vegetable transplants (Lee et al., 2010; Schwarz et al., 2010). However, because agronomic performance has been the focus in most cases, organoleptic characteristics have been neglected (Klee and Tieman, 2013; Paolo et al., 2018), and finding a scion/rootstocks combination that improves fruit quality and reconciled without affecting sensory quality is still a challenge.

The flavor is a combined sensation of taste and aroma, and sugars, acids and volatile compounds are their major determinants (Yilmaz, 2001b; Bennett, 2012; Tieman et al., 2012). A plethora of volatile compounds have been identified, and the volatile profile of tomato has been investigated in depth in numerous studies (Buttery and Ling, 1993; Krumbein and Auerswald, 1998; Maul et al., 1998; Auerswald et al., 1999a; Krumbein et al., 2004; Marković et al., 2007; Viljanen et al., 2011; Oluk et al., 2019). Identified tomato volatiles are metabolically derived from fatty acids, aliphatic amino acids, phenolic compounds and terpenoids such as  $\beta$ -carotene and lycopene (Bertin and Génard, 2018).

Linking chemically assessed volatile compounds with tomato flavor by sensory analysis has been a subject for several studies, while consumer preference studies highlight fruit texture (excluding overall flavor) as an influencing trait for purchasing decisions (Causse et al., 2010). Indeed, an integrated perception of odor and taste is distinctly linked to texture by the mechanism of tissue disruption and the mode of cellular component release, thus influencing juiciness and the overall fruit flavor (Auerswald et al., 1999a; Baldwin et al., 2000; Arefi et al., 2015). Quantitative descriptive analysis can provide a set of attributes describing external appearance and texture-related properties such as skin thickness, pulp firmness, mealiness and juiciness. Additionally, it can be used to integrate the various aromas of food, such as that perceived by smelling through the front of the nose and the retro-nasal cavity and the aroma that is released during chewing.

Grafting has not been primarily used as a method for fruit quality improvement, and in some previous investigations, yield and quality have usually been contradictory traits (Klee and Tieman, 2013; Kyriacou et al., 2017). Little information is available about the sensory property changes influenced by grafting. Di Gioia et al. (2010) found no changes in sensory attributes as influenced by different rootstocks (Mauro et al., 2020), and significant genotype  $\times$  grafting interactions (Casals et al., 2018) were noticed in studies in which trained panels were used. In other experiments, a negative effect of grafting was observed, manifested as a reduction in sweetness, acidity, and flavor attribute intensities. Sweetness is the most frequently examined single quality trait, and contrasting results were found not only in terms of the scion used but also the rootstock used (Turhan et al., 2011; Schwarz et al., 2013; Gajc-Wolska et al., 2015; Riga, 2015). This suggests that, on the basis of the different rootstock/scion combinations, sensory properties can be modified in accordance with the market requirements. Importantly, other non-specific sweetness parameters, such as acidity and aroma volatiles, influence perceived sweet sensation (Tieman et al., 2012).

Several review articles (Rouphael et al., 2010; Fallik and Ilic, 2015; Singh et al., 2017) covered all resent findings of grafting effect on tomato fruit quality, including volatile aroma compounds. However, the interactive effect of the scion × rootstock affecting volatile aroma compounds has not been sufficiently investigate and explained. Krumbein and Schwarz (2013) reported a significant effect of grafting on twothirds of the volatiles detected. Three volatiles (methyl salicylate, guaiacol, and eugenol) increased in abundance in response to grafting, whereas the concentrations of benzaldehyde,  $\beta$ -ionone and geranylacetone decreased. In addition, the scions studied interacted with the rootstocks, leading to different changes in the composition of identified volatile compounds. Similarly, grafting tomato onto three rootstocks commonly used in Mediterranean greenhouse production (Mauro et al., 2020) significantly changed the volatile composition; specifically, each rootstock promoted increases in a different volatile compound (Mauro et al., 2020).

We consider that volatile profile variations in relation to the rootstock, scion and their interactions might be key factors in view of developing strategies of fruit quality management.

The aim of this study was to investigate the rootstock and scion effects on the sensory profile and aroma volatile compound composition of fruits of hydroponically grown tomato plants. The emphasis was on their changes induced by scion x rootstock interaction effects, aiming to preserve or enhance key sensory traits as major interests of consumers. Compared to previous studies, the experiment was established using the two tomato scions differed in type of fruit, Clarabella (beef) and Estatio (cluster), during two spring-summer seasons. The scion plants were self-grafted or grafted onto cultivars Arnold, Buffon, Emperador, and Maxifort, which were used as rootstocks.

## MATERIALS AND METHODS

# Plant Material and the Design of the Experiments

Two experiments with grafted tomato plants were established at the Institute for Adriatic Crops at Split (43°30'17.17"N, 16°29'49.71"E) in the spring-summer season. The cultivars Clarabella (Rijk Zwan, Netherlands) and Estatio (Syngenta Seeds, Switzerland) were used as scions in both experiments. In experiment 1, conducted in 2016, Clarabella and Estatio scions were self-grafted or grafted onto different commercial rootstock cultivars: Arnold (Syngenta Seeds, Switzerland), Emperador (Rijk Zwan) and Maxifort (Seminis, Bayer group, Germany), while Clarabella was also grafted onto Buffon (Syngenta Seeds) rootstock. In experiment 2, conducted in 2017, both of the above mentioned scions were self-grafted or grafted onto the same four rootstocks that were used in experiment 1.

To prepare the tomato plants for both experiments, the seeds of the scions and rootstocks were sown in a heated experimental glasshouse with five separate chambers (50 m<sup>2</sup> each, Schwarzmann, Slovenia) from 08 to 10 February. The seeds were sown in an organic substrate (Brill Substrate Tip 4 GmbH & Co., KG, Germany) using polystyrene plates with 228 sowing places (volume: 20 mL each) and were watered with tap water. During seedling development, the temperature ranged from 22 to 28°C. The seedlings were grafted on 02 March in experiment 1 and on 03 March in experiment 2, via splice grafting, as described by Lee et al. (2010). The grafted seedlings were cultured until callus formation, and after acclimation, they were transplanted, grown in rockwool cubes, and fertigated (in both experiments), as described by Žanić et al. (2018).

Young plants growing in rockwool cubes with five developed leaves were transplanted into rockwool slabs (7.5 cm  $\times$  20 cm  $\times$  100 cm; Kran-izol s.r.o., Czechia) on 08 April in experiment 1 and on 07 April in experiment 2. The experiments were set up in an unheated experimental glasshouse with a total area of 1,200 m<sup>2</sup> (Salco, Italy). In both cases, the experimental design was a randomized block experimental design with four replicates. In both experiments, each treatment included 24 plants. Tomato transplants were arranged in one-row system, 140 cm  $\times$  50 cm, for a total of 1.43 plants/m<sup>2</sup>. Each

plant was grown with two shoots. The plants were fertigated with a tomato nutrient solution prepared according to the methods of Sonneveld and Straver (1994) 3-14 times per day, at doses of 0.6-4.2 L per plant. The amount of nutrient solution (EC 3 dS/m and pH 5.5 - 6.5) was estimated based on the collected drainage from the previous day, which was 20-30% of the applied amount of nutrient solution. Fertigation was performed from 7 a.m. to 7 p.m., and was more frequent from 11 a.m. to 5 p.m. Each added portion included 200 mL of nutrient solution per plant. In first experiment pollination was performed by shaking the plants five time per day while the pollinators, bumblebees (Biobest Group NV, Belgium) were used in experiment 2. To conduct chemical and sensory analyses, fully colored tomato fruits without visible symptoms of physiological or mechanical damage were sampled for each combination (rootstock/scion) from the same cluster and same position (third and fourth cluster) on 27 June in experiment 1 and 04 July in experiment 2. The values of temperature parameters (average, minimal, and maximal temperature) and number of cloudy days registered for the period under observation in year 2016 and 2017 (Supplementary Figure 1) and were obtained from Meteorological and Hydrological Service of Croatia.

## **Quantitative Descriptive Sensory Analyses of Tomato Fruits**

Quantitative descriptive analysis (QDA) of tomato fruits was performed by nine assessors who had extensive experience in sensory analysis of different kinds of foods and who were previously trained for tomato descriptors according to the methods proposed by Auerswald et al. (1999b) and Gajewski et al. (2014). Odor, internal appearance, texture/mouthfeel, and taste/flavor of the tomato fruit were determined according to the methods proposed by Gajewski et al. (2014), using a modified profile sheet expanded with descriptors for external appearance and firmness by touch, as proposed by Auerswald et al. (1999b). Single sensory attributes were quantified using a 10 cm unstructured ordinal intensity rating scale from 0 (no perception) to 10 (the highest intensity). For overall quality evaluation, tomato fruits were graded by points from 0 (the lowest quality) to 10 (the highest quality). The samples were served in two replicates per treatment in plastic plates coded randomly. Sensory analysis was divided into two sessions with an equal number of samples. QDA was performed in a sensory laboratory under temperatureand light-controlled conditions. Each assessor worked in a separate booth, and between each sample, he or she consumed apples, bread and water (as mouthwash). An arithmetic mean of 9 scores (one per assessor) for each sensory attribute was used for subsequent data treatment. The results represent the mean of two mean values per sample obtained at two different sessions.

## Analyses of Tomato Fruit Volatile Compounds

After harvest, the tomato samples used in the study were kept at  $-80^{\circ}$ C until analysis. Prior to the measurements, defrosted tomato fruits (12 g) were homogenized by a Polytron PT 1600 E (Kinematica, Luzern, Switzerland) twice for 30 s at 15,000 rpm,

with a 1 min pause between cycles. The homogenized tissue (4 g) was weighed in 20 mL tubes (Supleco, Inc., Bellefonte, PA, United States), after which a small magnetic stir bar was added, and each tube was closed with silicon septa (PTFE silicone, 20 mm; Alum, United States).

Volatile compounds were extracted from the tomato fruits according to a method previously described by Marković et al. (2007), with a slight modification. Headspace solid-phase microextraction (HS-SPME) was carried out by using 2 cm long divinylbenzene/caboxen/polymethiloxane-coated fiber; the thickness of the absorbent polymer was 50/30  $\mu$ m (Supleco SU 57348U, Supleco, Inc., Bellefonte). Prior to the extraction, the sample was mixed for 25 min in a water bath at 40°C such that the volatile compounds in the headspace reached equilibrium. The volatile compounds were sampled by inserting an SPME needle through the silicon septa for 20 min at 40°C.

Analysis of the volatile compounds in the tomato samples was performed using a Varian GC 3900 (Varian Inc., Palo Alto, CA, United States) gas chromatography system equipped with a split/splitless injector, flame ionization detector (FID) and CP-WAX 57 CB quartz capillary column (length 50 m, inner radius 0.25 mm and 0.2  $\mu$ m film thickness; Varian Inc., Palo Alto, CA, United States). In this study, the conditions for the GC analysis were as follows: helium was used as the carrier gas at a flow rate of 5.0 mL min<sup>-1</sup> and pressure of 22.6 psi (155821.5 Pa; 1 psi = 6894.76 Pa). The injection was carried out according to the splitless technique, and temperature desorption of the SPME needle was performed for 10 min at 250°C.

The starting temperature of the instrument oven was maintained at  $40^{\circ}$ C for 4 min, after which the temperature was raised in intervals of 5° C/min to 190° C, and this temperature was kept constant for 11 min. The temperature was then raised by applying the same temperature increment scheme up to 200° C, and this temperature was maintained for 8 min. The temperature of the flame ionization detector was maintained at 250° C.

The volatile compounds in the tomato fruit samples were identified by comparison with the retention time of standards. The volatile compound standards used were  $\geq$ 97% pure. Given that we found the presence of n-amyl alcohol in our samples, calibration was carried out using the external reference method. The results were expressed as the mass ratio of n-amyl alcohol, in micrograms of n-amyl alcohol per kilogram (Sigma-Aldrich, St. Louis, MO, United States) (Wang et al., 2001; Marković et al., 2007). The standard mass ratio range (0.0625–0.5 mg/kg), with a correlation coefficient of 0.9620, was covered by the calibration curve. The obtained data were analyzed using GC Workstation 6.41 software (Varian Inc.) and the data from three independent measurements were collected.

### **Data Analyses**

By the use of proc glm of SAS software (SAS Institute Inc., Cary, NC, United States), the obtained data from this study were tested for normality and homogeneity of variance and transformed when necessary. They were then subjected to two-way analysis of variance, and when *F*-tests were significant, the means of the

main factors (scion and rootstock) and their interactions were compared using Tukey's honestly significant difference test at  $P \leq 0.05$ .

# RESULTS

#### Sensory Quality Experiment 1

The results of analyses of evaluated tomato fruit sensory attributes and overall quality scores in experiment 1 are presented in **Table 1** and **Supplementary Table 1**. The results of sensory descriptive analysis included the external and internal appearance of the fruit, the flavor properties of the sliced fruit, the impression during chewing, the taste and aftertaste, and the overall fruit quality. Foreign odors and foreign tastes were not detected in any of the evaluated samples.

The sensory properties indicated that *fruit shape* and *fruit firmness* significantly differed between scions, with Estatio scion yielding fruits with a rounded shape but with relatively low *fruit firmness* (**Table 1**). The Clarabella scion yield fruits with a more intense tomato-like odor, while fruits from Estatio had a higher intensity of *fruity* odor characterized by fruit ripeness notes.

Scions also differed in fruit sensory parameters evaluated during chewing (**Table 1**). The fruits of Clarabella were characterized by firmer and mealier flesh. Higher intensities of *tomato*-like and *sweet* sensory characteristics were detected in Clarabella fruits compared with Estatio scion fruits, which were sourer.

Rootstock influenced the intensity of sensory properties related to external appearance, mouthfeel/texture, taste attributes and overall quality score (**Table 1**). Clarabella as a rootstock yielded fruits with thicker skin and firmer flesh compared to those from other rootstocks. The fruits from Buffon rootstock were sweeter and were generally evaluated as having the highest sensory score.

The scion  $\times$  rootstock interaction influenced the intensities of *flesh firmness* and *sweet* taste, as well as the overall quality score (**Table 1** and **Figure 1**). *Flesh firmness* was higher for fruits from self-grafted Clarabella than for fruits from Clarabella grafted onto Buffon and Maxifort and fruits from all combinations with Estatio (**Figure 1A**).

Fruits from Clarabella grafted onto Buffon were sweeter than fruits from self-grafted Clarabella, while no difference in *sweet* taste was found among combinations with Estatio as the scion (**Figure 1B**).

Based on the information in **Figure 1C**, the fruits of Clarabella grafted onto Buffon had a higher overall quality score than did those of the other assessed combinations, with the exception of fruits of Clarabella grafted onto Emperador and Maxifort.

#### Experiment 2

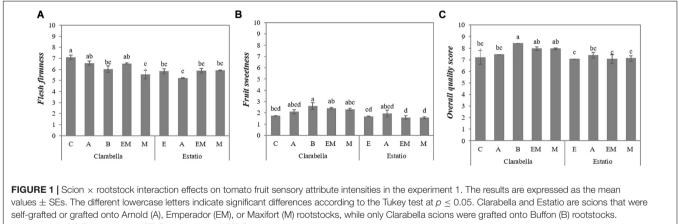
The tomato attributes obtained via quantitative descriptive sensory analysis in experiment 2 are presented in **Table 2** and **Supplementary Table 2**. The scion significantly influenced most of the evaluated sensory characteristics (10 out of 15). Negative

TABLE 1   Effects of scions and rootstocks on the toma	to fruit sensory attribute intensities in the experiment 1.
--	---

Factor			Sensory attributes and scores													
	Fruit appearance				Odor	of the c	ut fruit	Mouthfeel/texture				Taste and after-taste				Overall score
	shape	firm	fr col	fl col	tom	green	fruity	thick	firm	mea	juic	tom	sour	sweet	bitter	
Scion (S)																
Clarabella	7.26 b	7.36 a	7.50	5.95	7.58 a	3.69	1.14 b	7.28	6.36 a	2.89 a	7.08	7.46 a	3.63 b	2.24 a	1.02	7.79 a
Estatio	8.09 a	6.16 b	7.35	6.38	6.98 b	3.55	1.48 a	7.00	5.72 b	2.43 b	7.26	6.96 b	4.13 a	1.70 b	0.93	7.16 b
F-value	17.62	76.07	2.05	1.23	35.08	4.42	6.43	0.91	18.48	38.68	0.12	21.86	10.50	35.47	0.03	25.82
р	0.003	< 0.0001	0.191	0.299	0.000	0.069	0.035	0.369	0.003	0.000	0.734	0.002	0.012	0.0003	0.872	0.001
Rootstock	(R)															
Clarabella	6.48 b	7.40	7.19	5.47	7.40	3.53	0.99	8.00 a	7.10 a	3.01 a	6.40	7.26	4.29 ab	1.74 b	1.14	7.20 bc
Arnold	7.76 a	6.87	7.38	6.02	7.29	3.59	1.31	7.21 b	5.89 bc	2.79 ab	7.12	7.14	3.98 abc	2.03 b	0.93	7.42 bc
Buffon	7.73 a	7.07	7.44	5.77	7.67	3.72	1.18	6.83 b	6.03 bc	2.69 bc	7.48	7.66	3.35 d	2.60 a	1.42	8.39 a
Emperador	7.73 a	7.01	7.59	6.51	7.24	3.63	1.26	7.11 b	6.22 b	2.62 bc	7.20	7.16	3.74 bcd	2.00 b	0.86	7.50 b
Maxifort	7.67 a	6.51	7.42	6.36	7.27	3.46	1.33	6.98 b	5.72 c	2.47 c	7.24	7.25	3.59 cd	1.94 b	0.80	7.53 b
Estatio	8.01 a	6.17	7.27	6.24	7.09	3.81	1.58	6.93 b	5.84 bc	2.65 bc	7.43	7.07	4.39 a	1.69 b	1.07	7.06 c
F-value	3.51	2.21	0.89	1.74	0.66	2.40	0.47	3.78	8.36	3.17	3.24	1.13	3.93	5.58	0.84	7.25
р	0.050	0.153	0.528	0.231	0.661	0.130	0.787	0.047	0.005	0.049	0.068	0.420	0.043	0.017	0,559	0.008
S × R																
F-value	0.42	1.86	2.89	0.36	3.01	1.64	0.55	3.43	16.00	3.23	0.61	2.89	0.04	4.80	0.36	5.32
р	0.671	0.217	0.114	0.711	0.106	0.254	0.596	0.084	0.002	0.094	0.057	0.114	0.957	0.043	0.706	0.034

The means marked with different lowercase letters in row (for each factor) are significantly different (Tukey's test,  $p \le 0.05$ ).

Identification of sensory attributes and scores: fruit appearance, external and internal appearance: shape, fruit shape; firm, fruit firmness by touch; fr col, color of the fruit; fl col, flesh color intensity; odor of the cut fruit: tom, tomato-like odor; green, green/grass odor; mouthfeel/texture attributes: thick, skin thickness; firm, flesh firmness; mea, flesh mealiness; juic, flesh juiciness; taste and after-taste: tom, tomato flavor; overall score, overall quality score.



Identification: (A) Flash firmness; (B) Fruit sweetness; (C) Overall quality score.

sensory properties (foreign odor and taste) were not detected in any of the analyzed samples.

In experiment 2, the Clarabella scion yielded significantly higher scores for *fruit shape* and red color intensity of both *fruit skin* and *flesh*. Among the other sensory properties, differences were observed between scions for *sweet* taste and *tomato odor* features, and both were more intense in fruits from the Clarabella scion. Higher intensity *green* notes reminiscent of the grass, leaves and green fruit were recorded from the fruits of Estatio scion than from those of Clarabella scion cultivar. For the mouthfeel attributes, mealier flesh and more pronounced *tomato* flavor were determined in the fruits from Clarabella scion than from Estatio, which led to an overall better score of Clarabella in relation to Estatio (Table 2).

Rootstock affected the *green* odor attribute, *skin thickness* and *fruit sweetness* (**Table 2**). *Skin thickness* was the highest in fruits from plants where Clarabella was used as the rootstock and the lowest in fruits from plants grafted onto Maxifort rootstock, the latter of which did not differ from that of fruits from plants grafted onto Buffon rootstock.

Compared to the Buffon, Emperador and Maxifort rootstocks, the Estatio rootstock resulted in more intense *green* odor attributes. Moreover, compared with all the other rootstocks, the Estatio rootstock caused reduced pulp sweetness (**Table 2**).

TABLE 2   Effects of scions and rootstocks on the tomato fruit sense	bry attribute intensities in the experiment 2.
--	--

Factor		Sensory attributes and scores														
		Fruit ap	pearanc	e	Odor	of the cut	fruit	Mouthfeel/texture				Taste and after-taste				Overall score
	shape	firm	fr col	fl col	tom	green	fruity	thick	firm	mea	juic	tom	sour	sweet	bitter	
Scion (S)																
Clarabella	7.10 a	7.12	7.25 a	6.98 a	7.19 a	3.19 b	1.20 a	5.81	5.07	3.86 a	6.89	6.59 a	3.27	1.66 a	0.10	7.97 a
Estatio	6.54 b	7.18	6.62 b	6.37 b	5.47 b	3.59 a	0.47 b	5.91	6.13	3.21 b	6.78	5.17 b	3.13	0.71 b	0.11	6.34 b
F-value	5.85	0.56	16.85	25.72	110.18	15.17	71.54	7.74	2.51	7.15	3.77	62.72	0.78	313.13	0.05	74.62
р	0.039	0.472	0.003	0.0007	< 0.0001	0.004	< 0.0001	0.213	0.148	0.025	0.084	< 0.0001	0.401	< 0.0001	0.821	< 0.0001
Rootstock	(R)															
Clarabella	7.23	7.32	7.26	6.79	7.08	3.71 ab	1.17	6.50 a	5.16	4.51	6.29	6.41	3.18	1.43 a	0.10	7.56
Arnold	6.79	7.22	6.80	6.56	6.11	3.46 ab	c 0.80	5.91 c	5.24	3.39	6.78	5.79	3.05	1.43 a	0.09	7.05
Buffon	6.82	6.96	7.07	6.89	6.33	3.12 c	0.87	5.61 de	5.15	3.54	7.03	5.95	3.08	1.23 ab	0.10	7.33
Emperador	6.81	7.29	6.89	6.59	6.40	3.32 bc	0.79	5.83 cd	5.34	3.65	6.87	5.91	3.31	1.09 b	0.08	7.29
Maxifort	6.86	6.94	6.96	6.63	6.45	3.23 c	0.87	5.58 e	7.01	3.28	6.94	6.02	3.49	1.13 b	0.11	7.28
Estatio	6.42	7.33	6.66	6.61	5.68	3.87 a	0.50	6.24 b	5.32	3.11	6.84	5.07	2.98	0.69 c	0.19	6.13
F-value	0.10	2.71	0.36	1.27	0.60	4.15	0.16	19.61	0.85	2.36	2.74	0.34	1.90	6.48	0.25	0.99
p	0.990	0.092	0.861	0.356	0.700	0.031	0.971	< 0.0001	0.549	0.125	0.090	0.877	0.191	0.008	0.930	0.477
S × R																
F-value	0.79	2.05	0.46	1.38	0.92	1.90	1.65	6.97	1.49	2.11	0.27	0.37	5.40	4.51	0.45	1.82
р	0.527	0.178	0.718	0.310	0.470	0.199	0.245	0.010	0.283	0.169	0.844	0.777	0.021	0.034	0.724	0.213

The means marked with different lowercase letters in row (for each factor) are significantly different (Tukey's test,  $p \le 0.05$ ).

Identification of sensory attributes and scores: fruit appearance, external and internal appearance: shape, fruit shape; firm, fruit firmness by touch; fr col, color of the fruit; fl col, flesh color intensity; odor of the cut fruit: tom, tomato-like odor; green, green/grass odor; mouthfeel/texture attributes: thick, skin thickness; firm, flesh firmness; mea, flesh mealiness; juic, flesh juiciness; taste and after-taste: tom, tomato flavor; overall score, overall quality score.

The interaction effects of scion  $\times$  rootstock on the *skin thickness* and *sour* and *sweet* taste attributes are presented in **Figure 2**. The *skin thickness* of fruits from self-grafted Clarabella did not differ only from that of fruits from Clarabella grafted onto rootstock Arnold (**Figure 2A**). Thinner skin was observed for the fruits of Clarabella plants grafted onto other rootstocks (Buffon, Emperador and Maxifort) compared with fruits from self-grafted Clarabella plants. When Estatio was used as a scion, grafting onto only Buffon rootstock decreased the *skin thickness* compared with that of fruits from self-grafted Estatio plants (**Figure 2A**).

The intensity of the *sour* taste increased in fruits from plants in which Estatio was grafted onto Emperador compared with the Estatio grafted onto Buffon; however, there were no differences between the combinations in which Clarabella was used as a scion (**Figure 2B**).

**Figure 2C** shows that the *fruit sweetness* of fruits from Clarabella grafted onto Arnold, Buffon and Emperador rootstocks was higher than that of fruits from self-grafted Clarabella, Clarabella grafted onto Maxifort and all combinations in which Estatio was used as a scion.

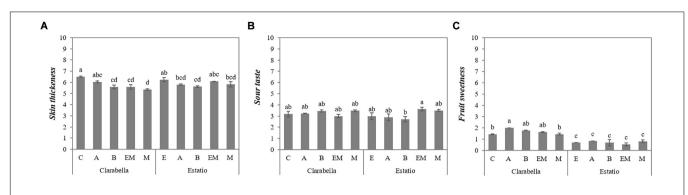
# Volatile Profile Composition

#### Experiment 1

A total of 23 volatile compounds were identified in tomato fruit in experiment 1 (**Table 3** and **Supplementary Table 3**). A higher concentration of total aldehydes, total alcohols and total volatile compounds was detected in the fruits of Clarabella scion compared to the fruits of Estatio scion. The rootstock affected the concentration of volatile compounds in tomato fruits, except that of isovaleraldehyde, (-)-(E)-caryophyllene and  $\beta$ -ionone (**Table 3**). Clarabella as a rootstock yielded fruits with the highest concentration of (Z)-3-hexenal + (E)-2-hexenal. Compared with fruits from plants grafted onto Arnold and Estatio rootstocks, fruits from plants grafted onto Buffon, Emperador, and Clarabella rootstocks had higher (E,E)-2,4-decadienal concentrations. A higher concentration of 3-methyl-2-butanol was found in fruits from Emperador and Estatio rootstocks compared to the other tested rootstocks. Clarabella as a rootstock and Buffon rootstock yielded fruits with the lowest concentration of terpene (+)-2-carene. Furthermore, compared with Arnold and Emperador rootstocks, the Clarabella rootstock caused an increase in the concentration of (R)-(-) $\alpha$ -phellandrene (**Table 3**) in the fruits.

However, for the majority of identified volatile compounds, the main factors significantly interacted (**Table 3**, **Figure 3**, and **Supplementary Table 3**). Grafting Clarabella onto Maxifort increased the concentration of (E)-2-heptanal in the fruits compared with Clarabella grafted onto Arnold and self-grafted Clarabella, while when Estatio was used as scion, grafting did not induce a change in (E)-2-heptanal concentration among the examined rootstocks (**Figure 3B**).

Fruits from Clarabella plants grafted onto Emperador and Maxifort had higher concentrations of 3-methylbutanol than did fruits from Clarabella plants grafted onto Arnold (Figure 3F). While grafting Clarabella onto selected/tested rootstocks led to changes in volatile compound compositions,



**FIGURE 2** Scion × rootstock interaction effects on tomato fruit sensory attributes in the experiment 2. The results are expressed as the mean values  $\pm$  SEs. The different lowercase letters indicate significant differences according to the Tukey test at  $p \le 0.05$ . Clarabella and Estatio are scions that were self-grafted or grafted onto Arnold (A), Buffon (B), Emperador (EM), or Maxifort (M) rootstocks. Identification: **(A)** Skin thickness; **(B)** Sour taste; **(C)** Fruit sweetness.

TABLE 3 Effects of scions and rootstocks on volatile aroma compound concentrations in tomato fruits in the experiment 1.

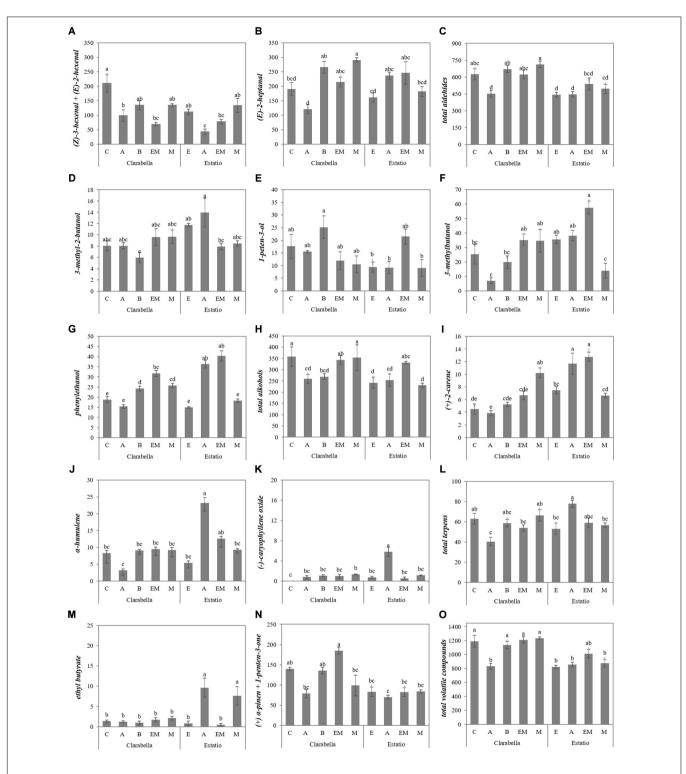
Factor	Volatile compounds (µg/kg)													
	3MBal	Pal	Z3H + E2H	E2Hal	HEX	EE24Dal	TAI	3M2Bol	1P3ol	3MBol	nAol	1Hol	Z3Hol	
Scion (S)														
Clarabella	82.32 a	161.5 a	129.1 a	216.9	4.39	23.39	617.6 a	8.27	16.13	24.37 b	106.4 a	134.1	4.17	
Estatio	49.25 b	111.6 b	91.5 b	206.9	4.81	17.02	481.1 b	10.53	12.29	36.29 a	65.3 b	97.1	15.41	
F-value	44.09	54.94	4.23	0.58	0.89	1.39	11.56	0.90	0.06	4.44	49.08	2.89	0.33	
p	< 0.0001	< 0.0001	0.045	0.449	0.328	0.244	0.001	0.348	0.986	0.040	< 0.0001	0.096	0.568	
<i>F</i> -value	1.29	14.52	9.32	4.92	4.95	3.7	5.11	2.65	2.51	4.81	28.84	4.27	12.66	
р	0.285	< 0.0001	< 0.0001	0.001	0.001	0.007	0.001	0.035	0.044	0.001	< 0.0001	0,003	< 0.000	
R × S														
F-value	1.00	1.04	4.77	15.82	0.53	1.98	4.26	5.48	3.34	16.18	0.72	0.51	0.41	
p	0.376	0.362	0.013	< 0.0001	0.594	0.151	0.020	0.007	0.045	< 0.0001	0.493	0.604	0.604 0.663	
	PHEol	TAol	CAR	PHE	CPhy	ним	CaRox	TTer	ßlon	EtBut	P + 1P3on	TVC		
Scion (S)														
Clarabella	23.19 b	316.6 a	6.09 b	35.66	5.94	7.87 b	0.88 b	56.40	1.15	1.47 b	127.6 a	11:	20.8 a	
Estatio	27.49 a	264.5 b	9.64 a	31.95	5.35	12.61 a	2.07 a	61.62	0.93	4.64 a	80.0 b	89	2.8 b	
F-value	38.62	5.34	32.70	0.29	0.03	20.16	23.51	9.35	0.07	19.36	6.55	2	0.06	
р	< 0.0001	0.002	< 0.0001	0.594	0.859	< 0.0001	< 0.0001	0.054	0.789	< 0.0001	0.014	<0	.0001	
Rootstock (R)														
Clarabella	18.78 c	358.4 a	4.51 c	43.85 a	6.15	8.35 ab	0.00 c	62.85	1.49	1.35 b	139.7 a	118	89.8 a	
Arnold	25.87 b	256.5 c	7.76 b	28.76 bc	6.13	13.17 a	3.31 a	59.15	1.08	5.42 a	74.5 b	84	5.7 c	
Buffon	24.23 b	269.1 bc	5.22 c	37.65 ab	5.49	9.09 ab	1.06 b	58.53	1.03	0.94 b	135.6 a	113	7.3 ab	
Emperador	36.11 a	337.2 ab	9.71 a	28.38 c	6.59	11.03 a	0.78 b	56.49	1.32	1.09 b	133.7 a	111	1.6 ab	
Maxifort	22.01 b	291.9 abc	8.43 ab	37.31 abc	5.19	9.25 ab	1.24 b	61.43	0.78	4.87 a	91.5 b	10	55.5 b	
Estatio	14.93 d	242.3 c	7.49 b	35.73 abc	3.61	5.44 b	0.73 b	53.01	0.61	0.82 b	83.1 b	82	2.8 c	
F-value	52.68	3.87	6.02	3.42	1.80	3.59	16.59	2.10	1.33	7.45	3.81	7	7.97	
p	< 0.0001	0.028	0.0003	0.011	0.132	0.008	< 0.0001	0.090	0.271	< 0.0001	0.006	<0	.0001	
R × S														
F-value	67.13	3.22	34.77	1.94	2.52	12.00	37.36	15.22	1.64	10.85	6.01	8	3.05	
p	< 0.0001	0.006	< 0.0001	0.156	0.095	< 0.0001	< 0.0001	< 0.0001	0.206	0.0002	0.005	0	.001	

The means marked with different lowercase letters in row (for each factor) are significantly different (Tukey's test,  $p \le 0.05$ ).

Identification of volatile compounds, 3MBal, 3-methylbutanal; Pal, pentanal; Z3H + E2H, (Z)-3-hexenal + (E)-2-hexenal; E2Hal, (E)-2-hexenal; HEX, hexanal; EE24Dal, (E,E)-2,4-decadienal; TAl, total aldehydes; 3M2Bol, 3-methyl-2-butanol; 1P3ol, 1-peten-3-ol; 3MBol, 3-methylbutanol; nAol, n-amyl alcohol; 1Hol, 1-hexanol; Z3Hol, (Z)-3-hexen-1-ol; PHEol, phenylethanol; TAol, total alcohols; CAR, (+)-2-carene; PHE, (R)-(-) $\alpha$ -phellandrene; CPhy, (-)-(E)-caryophyllene; HUM,  $\alpha$ -humulene; CaRox - (-)-caryophyllene oxide: TTer, total terpenes;  $\beta$ lon,  $\beta$ -ionon; EtBut, ethyl butyrate: P+1P3on, (+)  $\alpha$ -pinen + 1-penten-3-one; TVC, total volatile compounds.

there were no differences between the combinations with Estatio as a scion for 1-penten-3-ol (Figure 3E), (+)  $\alpha$ -pinen + 1-penten-3-one (Figure 3N), total aldehydes (Figure 3C) or total volatile compounds (Figure 3O).

Likewise, compared with the other combinations, grafting of Clarabella plants onto Arnold decreased the total aldehyde (**Figure 3C**) and total volatile compound concentrations in the fruits (**Figure 3O**).



**FIGURE 3** | Scion × rootstock interaction effects on the concentrations of volatile aroma compounds in tomato fruits in the experiment 1. The results are expressed as the mean values  $\pm$  SEs. The different lowercase letters indicate significant differences according to the Tukey test at  $p \le 0.05$ . Clarabella and Estatio are scions that were self-grafted or grafted onto Arnold (A), Emperador (EM), or Maxifort (M) rootstocks, while only Clarabella scions were grafted onto Buffon (B) rootstocks. Identification: (A) (Z)-3-hexenal + (E)-2-hexenal; (B) (E)-2-heptanal; (C) Total aldehides; (D) 3-methyl-2-butanol; (E) 1-peten-3-ol; (F) 3-methylbutanol; (G) phenylethanol; (H) Total alkohols; (I) (+)-2-carene; (J)  $\alpha$ -humulene; (K) (-)-caryophyllene oxide; (L) Total terpens; (M) ethyl butyrate; (N) (+)  $\alpha$ -pinen + 1-penten-3-one; (O) Total volatile compounds.

#### **Experiment 2**

The scion cultivar influenced 11 of 21 detected aldehydes, volatile compounds, total terpenes, and total volatile compound concentrations (Table 4). The scions in this experiment did not cause differences in concentrations of hexanal, 1-penten-3-ol, 1-hexanol, (Z)-3-hexen-1-ol, (-)-(E)-caryophyllene, (–)-caryophyllene oxide,  $\beta$ -ionone or (+)  $\alpha$ -pinen + 1-penten-3-one fruits (Table 4). The total aldehyde, total in the and total volatile compound concentrations terpene

were higher in Clarabella scion fruits than in Estatio scion fruits.

The majority of the detected volatile compounds were affected by the rootstock cultivar (**Table 4**). The Clarabella as rootstock yielded fruits with twofold higher concentrations of (Z)-3-hexenal + (E)-2-hexenal. Higher concentrations of (E)-2-heptanal were detected in fruits from plants that had Clarabella and Emperador as a rootstock compared with the other rootstocks, except the plants grafted onto Buffon. However, Estatio rootstock and Arnold rootstock caused decreased

Factor	Volatile compound (µg/kg)													
	3MBal	Pal	Z3H + E2H	E2Hal	HEX	EE24Dal	TAI	3M2Bol	1P3ol	3MBol	nAol	1Hol	Z3Hol	
Scion (S)														
Clarabella	75.65 a	179.2 a	57.71 b	525.7 a	22.67	63.80 a	924.7 a	10.38 b	37.78	27.10 b	110.9 b	34.46	43.56	
Estatio	59.36 b	114.1 b	61.70 a	270.2 b	21.92	41.90 b	569.2 b	19.71 a	31.89	38.27 a	121.0 a	32.25	44.01	
F-value	6.55	142.6	27.88	100.1	0.24	16.80	102.2	19.64	0.45	37.57	8.3	0.08	1.08	
р	0.021	< 0.0001	< 0.0001	< 0.0001	0.632	0.0008	< 0.0001	0.0004	0.510	< 0.0001	0.011	0.791	0.315	
Rootstock (R)														
Clarabella	64.08	156.4 b	103.8 a	491.7 a	26.57	69.08 a	911.6 a	5.87 b	44.85 a	26.48 c	126.6 a	50.39 a	54.19	
Arnold	73.10	127.9 c	64.9 b	301.5 c	25.31	40.81 c	633.6 c	18.58 a	26.67 cd	46.29 a	100.3 b	14.47 d	29.04	
Buffon	75.10	184.2 a	47.0 c	436.9 ab	20.61	59.58 ab	823.5 ab	14.68 a	37.64 b	23.44 c	126.2 a	27.16 c	39.38	
Emperador	68.14	110.4 cd	57.0 bc	459.5 a	19.88	59.51 ab	774.6 c	18.10 a	39.82 ab	36.72 b	141.4 a	33.79 c	26.43	
Maxifort	62.32	164.9 b	49.4 c	378.1 b	22.64	45.91 bc	723.4 bc	16.81 a	33.52 bc	35.32 b	99.9 b	46.88 b	62.17	
Estatio	50.31	94.7 d	58.3 bc	238.9 c	19.43	38.70 c	500.5 d	13.50 a	25.11 d	26.41 c	104.1 b	31.66 c	49.11	
F-value	0.97	21.4	27.4	3.3	0.57	2.34	3.54	3.57	9.13	10.35	11.5	37.84	2.44	
р	0.462	< 0.0001	< 0.0001	0.029	0.721	0.089	0.020	0.023	0.0003	0.0001	< 0.0001	< 0.0001	0.080	
R × S														
F-value	2.83	89.67	15.08	23.44	0.80	7.20	43.51	3.21	19.85	1.16	27.28	118.63	3.77	
p	0.071	< 0.0001	< 0.0001	< 0.0001	0.511	0.002	< 0.0001	0.051	< 0.0001	0.356	< 0.0001	< 0.0001	0.055	
	PHEol	TAol	CAR	PHE	CPhy	ним	CaRox	TTer	ßlon	EtBut	P + 1P3on	TVC		
Scion (S)														
Clarabella	19.19 a	283.4	7.76 b	11.44 a	9.57	21.56 a	5.10	55.44 a	1.22	5.07 a	125.7	139	5.6 a	
Estatio	5.76 b	292.9	10.58 a	7.18 b	9.12	11.94 b	5.09	43.94 b	1.03	2.22 b	118.1	102	7.5 b	
F-value	264.25	0.3	8.64	134.19	0.68	8.37	0.56	7.72	0.25	54.59	0.7	94	4.6	
р	< 0.0001	0.324	0.010	< 0.0001	0.422	0.011	0.466	0.013	0.624	< 0.0001	0.392	<0.0	0001	
Rootstock (R)														
Clarabella	16.68 a	335.1 a	7.06 b	10.42 ab	7.44 bc	24.58	5.68 ab	55.20	0.86	4.74 a	73.4 d	138	1.0 a	
Arnold	7.82 c	243.2 c	10.36 a	11.26 a	5.51 d	11.96	6.68 a	45.80	1.11	2.04 cd	139.4 ab	106	5.3 c	
Buffon	15.44 b	283.9 abc	10.57 a	7.21 e	9.41 b	16.71	4.16 ab	48.07	1.14	4.08 ab	170.6 a	133	1.4 a	
Emperador	11.80 c	308.0 ab	5.07 b	9.86 bc	18.11 a	19.77	5.35 ab	58.19	1.71	3.40 bc	108.1 bcd	1254	1.1 bc	
Maxifort	12.21 bc	306.9 ab	10.78 a	8.33 de	7.27 bc	16.38	3.54 b	46.32	1.12	4.84 a	112.5 bc	1195.2 b		
Estatio	7.24 c	257.1 b	11.10 a	8.78 cd	6.86 bc	9.53	6.34 a	42.63	0.39	1.46 d	83.2 cd	885	5.4 d	
F-value	5.79	8.8	8.59	15.20	9.72	0.94	2.90	0.74	2.04	3.69	8.1	7	.2	
р	0.003	0.0007	0.0004	< 0.0001	0.0002	0.482	0.047	0.606	0.127	0.021	0.0005	0.0	001	
R × S														
F-value	7.46	31.54	6.77	3.70	3.03	0.88	3.78	0.47	1.90	46.67	4.98	79	.07	
р	0.002	< 0.0001	0.004	0.033	0.060	0.471	0.032	0.707	0.171	< 0.0001	0.013		2001	

The means marked with different lowercase letters in row (for each factor) are significantly different (Tukey's test,  $p \le 0.05$ ).

Identification of volatile compounds, 3MBal, 3-methylbutanal; Pal, pentanal; Z3H + E2H, (Z)-3-hexenal + (E)-2-hexenal; E2Hal, (E)-2-hexenal; HEX, hexanal; EE24Dal, (E,E)-2,4-decadienal; TAl, total aldehydes; 3M2Bol, 3-methyl-2-butanol; 1P3ol, 1-peten-3-ol; 3MBol, 3-methylbutanol; nAol, n-amyl alcohol; 1Hol, 1-hexanol; Z3Hol, (Z)-3-hexen-1-ol; PHEol, phenylethanol; TAol, total alcohols; CAR, (+)-2-carene; PHE, (R)-( $-\alpha$ -phellandrene; CPhy, (-)-(E)-caryophyllene; HUM,  $\alpha$ -humulene; CaRox, (-)-caryophyllene oxide: TTer, total terpenes;  $\beta$ lon,  $\beta$ -ionon; EtBut, ethyl butyrate: P + 1P3on, (+)  $\alpha$ -pinen + 1-penten-3-one; TVC, total volatile compounds.

contents of volatile compounds in the fruits. Arnold rootstock, followed by Clarabella as rootstock, yielded fruit with highest (R)- $(-)\alpha$ -phellandrene concentration.

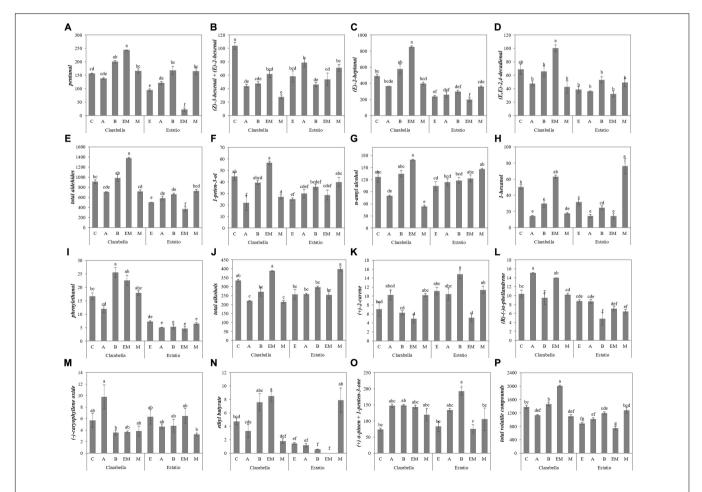
No differences were noticed in the concentrations of 3-methylbutanal, hexenal, (E,E)-2,4-decadienal, (Z)-3-hexen-1-ol, alpha-humulene, or  $\beta$ -ionone among rootstock treatments (**Table 4**).

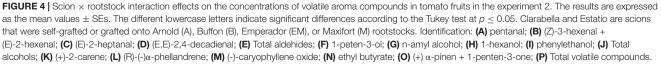
The variations in volatile compound composition caused by the scion  $\times$  rootstock interaction effect are presented in **Figure 4** and **Supplementary Table 4**. Between the 10 combinations, self-grafted Clarabella yielded the fruits with the highest concentration of (Z)-3-hexenal + (E)-2-hexenal (**Figure 4B**). Grafting of Clarabella plants onto Emperador increased the fruit concentration of 1-peten-3-ol and n-amyl alcohol compared to that in Clarabella grafted onto Arnold and Maxifort (**Figures 4F,G**). Fruits with the highest (*R*)-(-) $\alpha$ -phellandrene content were from Clarabella plants grafted onto Arnold, and this concentration did not differ from that of fruits of Clarabella plants grafted onto Emperador (**Figure 4I**). The lowest concentration of this volatile was detected in fruits from Estatio plants grafted onto Buffon, but the concentration did not differ from that of the fruits from Estatio grafted onto Emperador and Maxifort (**Figure 4I**).

## DISCUSSION

Tomato fruit flavor is currently generally described as "classic tomato flavor" or "old-fashioned tomato flavor," referring to the deterioration in the sensory quality of commercial tomato fruits. However, it is unclear how, why and whether fruit quality has truly changed.

The sensory quality of tomato fruit involves a large pool of key visual and organoleptic characteristics that are important from different standpoints in the tomato consumption chain. Nevertheless, sensory attributes assessed by quantitative descriptive sensory analyses have been poorly investigated in grafted tomato (Casals et al., 2018; Mauro et al., 2020).





The Clarabella and Estatio scions tested in the current study differed in *fruit shape* in both experiments (Tables 1, 2). However, the results were not uniform; in the first experiment, the fruits of Estatio were rounder and of more regular shape, while in the second experiment that was observed for Clarabella. Furthermore, compared with the other rootstocks, Clarabella as a rootstock led to irregular fruit shape (Experiment 1, Table 1), while in the second experiment, the effect of the rootstock on fruit shape was not recorded (Table 2). Commonly, the beef tomato type as observed in Clarabella is larger than the cluster tomato type as observed in Estatio. In the first experiment, we did not use bumblebees as pollinators (Yankit et al., 2018), which probably influenced the Clarabella scion yielding fruits of larger size. Regular fruit development in the second experiment when bumblebees were used conceivably caused Clarabella to manifest its genetic predispositions, resulting in generally rounder fruits. It was observed previously that grafting increases fruit indexes depending on scion (Turhan et al., 2011) and alters fruit height (Schwarz et al., 2013). Additionally, different rootstockscion combinations can influence fruit mass (Khah et al., 2006; Kyriacou et al., 2017). However, in our study, where two scions and six rootstocks were tested, no significant scion  $\times$  rootstock interaction effect for *fruit shape* was found (Tables 1, 2 and Supplementary Tables 1,2).

Texture-related attributes, which were assessed by touch and by physical sensations in the mouth, were affected by scion and rootstock (**Tables 1, 2**), and the interaction effect of scion  $\times$  rootstock was significant for *flesh firmness* (**Figure 1A**) and *skin thickness* (**Figure 2A**).

Fruits of tomato plants where Estatio was used as the scion had lower fruit firmness than did those of plants in which Clarabella was used as the scion in experiment 1 (Table 1), which corroborates other reports of tomato fruit firmness diversity (Causse et al., 2010; Piombino et al., 2013). In both experiments, rootstock did not influence fruit firmness (Tables 1, 2), which is in accordance with the results of sensory evaluations on tomato fruits when the scion cultivar Sir Elyan was grafted onto three rootstocks (He-Man, Interpro and Armstrong) (Mauro et al., 2020). Nonetheless, evaluating more mature fruits obtained from the same rootstock-scion combinations led to changes in fruit firmness induced by the rootstock (Mauro et al., 2020). The mechanisms underlying fruit texture are complex and different molecular and biochemical mechanisms lead to changes in fruit firmness (Bertin and Génard, 2018). Reduction in intercellular adhesion, depolymerization and solubilization of cell wall components result in a decrease in firmness (Toivonen and Brummell, 2008), where the grafting impact could have a more pronounced effect. Overall, the grafting/rootstock impact on fruit firmness by mechanical method measurements show contradictory results: increases and no difference compared with those of self-grafted plants (Riga, 2015), reductions compared with those of self-grafted tomato (Schwarz et al., 2013), and no differences between non-grafted and grafted plants (Khah et al., 2006; Grieneisen et al., 2018). A recent meta-analysis study showed that 86% of the included data obtained from grafted tomato trials revealed no differences in fruit firmness (Grieneisen et al., 2018). Since fruit firmness is involved in fruit shelf-life and transport, preserving this sensory trait by grafting could be considered a positive outcome of the present study (**Tables 1, 2**).

Skin thickness is considered to be highly important for consumer acceptance, and relatively low scores are desirable (Causse et al., 2010). In the first experiment, in terms of skin thickness, only Clarabella differed from other rootstocks, while the variability of skin thickness among rootstocks was higher in the second experiment (Table 2). Clarabella as a rootstock yielded fruits with the highest skin thickness in both experiments, while the lowest skin thickness was perceived for fruits from Maxifort rootstock, though this parameter did not differ from that of Buffon (Table 2). This indicates the possibility of modifying this sensory attribute by selecting an appropriate rootstock. In the second experiment, the significant scion  $\times$  rootstock interaction implied a different response of each scion grafted onto rootstocks in the study (Figure 2). Grafting both scions onto Buffon decreased the skin thickness of the fruits compared to that of self-grafted plants, whereas for Clarabella, the same effect was also found for fruits from plants grafted onto Emperador and Maxifort (Figure 2A). Casals et al. (2018) found that a decrease in skin perceptibility of fruits of plants under conventional management was the only positive effect of grafting among the sensory attributes they evaluated. However, pericarp thickness (cm) was not significantly influenced by grafting in soilless media or in soil (Qaryouti et al., 2007).

There is a lack of data on the effect of tomato grafting on flesh mealiness, as assessed by trained panels. In the literature, much attention has been given to understanding the basis and development of mealiness and many questions still need to be answered (Crisosto and Labavitch, 2002; Devaux et al., 2005; Toivonen and Brummell, 2008; Arefi et al., 2015). Fruit mealy texture is most likely caused by cell separation instead of cell rupture (Arefi et al., 2015), as indicated by the high correlation of mealiness and the number of fragments and cells produced (Devaux et al., 2005). Fruit mealy texture is negatively correlated with protein and uronic acid content and positively correlated with pectin content (Brownleader et al., 1999; Devaux et al., 2005). Additionally, as mentioned previously for fruit firmness, several mechanisms and a large amount of compositional remodeling are involved in texture-related sensory properties. In a review by Rouphael et al. (2018), rootstocks might influence fruit texture at the cell and tissue levels, which may be associated with the water and nutritional status of plants (Kyriacou et al., 2017). In our study, the Clarabella as rootstock yielded fruits with mealier flesh compared to those of other rootstocks, except Arnold (Table 1). Since mealiness is considered one of the most challenging attributes to determine, it has been suggested assess it in combination with flesh firmness and flesh juiciness (Barreiro et al., 1998). For the mouthfeel attribute juiciness, the effect of rootstock was not significant (Tables 1, 2), although the obtained data support an opposite relation with tomato fruit *juiciness* and *mealy perception* (Devaux et al., 2005). On the other hand, nearly the same effect of the commercial rootstock cultivars on flesh firmness as for flesh mealiness was noticed; the Clarabella as rootstock yielded the fruits with the firmest flesh (Table 1). The change in mealiness/juiciness can be potentially seen as quite positive, given

that some consumers prefer one while other consumers prefer the other (Causse et al., 2010). In this way, the choice of rootstock and scion-rootstock combinations may influence the increase in diversification of tomato fruit texture-related attributes. In addition, based on the interaction effect, fruits from self-grafted Clarabella had firmer flesh than did those from Clarabella grafted onto Buffon and Maxifort, while differences in *flesh firmness* were not detected between fruits from grafted and self-grafted Estatio (**Figure 1A**).

The grafting/rootstock effect on taste attributes has been a topic of numerous studies [reviewed by Kyriacou et al. (2017) and Rouphael et al. (2010)]. In the present study, rootstocks induced changes in fruit sweetness in both experiments (Tables 1, 2), and in the first experiment, rootstocks additionally altered the fruit sourness intensity (Table 1). Tomato fruits from plants grafted onto Buffon were the sweetest (Table 1). With respect to *fruit sweetness*, an interaction effect between the scion with rootstock was observed in both experiments (Figures 1B, 2C). No differences in *fruit sweetness* were observed between fruits from Estatio grafted on different rootstocks (Figures 1B, 2C). However, in the first experiment, Clarabella grafted onto Buffon had sweeter fruits compared to fruits from self-grafted Clarabella (Figure 1B). Moreover, in experiment 2, compared with self-grafted Clarabella and Clarabella grafted onto Maxifort, Clarabella grafted onto Arnold resulted in increased fruit sweetness (Figure 2C). According to our observations, the Buffon and Maxifort rootstocks were less vigorous than were Clarabella, Arnold and Emperador, but there was no difference in the sweet taste of their fruits (Figure 1B). Thus, the results do not coincide with the outcomes of studies reporting a decrease in sugars when vigorous rootstocks that reduce assimilation flow to the fruits were used (Martínez-Ballesta et al., 2010). It is important to highlight that the results of sensory analyses conducted by panels can be only partially compared with the results of diverse chemical analyses (as was the case with the sugar content comparison above), since many other parameters lead to a real sensation in the mouth.

Product quality properties can be altered with the main intention to improve the quantity and the quality of compounds responsible for nutritive and/or sensory characteristics. Tomato flavor is the result of a diverse set of chemicals (such as sugars and acids) and, particularly, of volatile aroma compounds (Baldwin et al., 2000). Variation in volatile contents is exceptionally high within tomato cultivars (Tieman et al., 2012) and is further influenced by environmental and agronomic factors (Paolo et al., 2018).

In the present study, 23 volatile compounds were identified, including different aldehydes, alcohols, terpenes, ketones, and esters. Scions differed in their volatile compound profiles, and higher concentrations of total volatile compounds were detected in the fruits produced by Clarabella scions (**Tables 3**, **4**). In this paper, we have shown that rootstocks exert a range of effects on tomato fruit volatile profiles (**Tables 3**, **4**). In general, relatively low accumulation of total aldehydes, due to relatively low amounts of pentanal, (*E*)-2-heptanal and (*E*,*E*)-2,4-decadienal, was observed in fruits from plants grafted onto Arnold and Estatio. (*E*)-2-heptenal and (*E*,*E*)-2,4 decadienal are related to the

sensory flavor attribute *tomato-like* (Krumbein et al., 2004), and links between the mentioned volatiles (**Tables 3**, **4**) and *tomato-like* flavor were also confirmed in the present study (**Tables 1**, **2**).

As a rootstock, Clarabella enhanced (Z)-3-hexenal + (E)-2-hexenal accumulation in the fruits (Tables 3, 4). (Z)-3hexenal is among the most odor-active compounds and is described as tomato/citrus (Tandon et al., 2000) and fresh green/sweet (Krumbein and Auerswald, 1998), while (E)-2hexenal is associated with the attributes sweet and fruity (Krumbein et al., 2004). Fruits from self-grafted Clarabella had higher (Z)-3-hexenal + (E)-2-hexenal concentrations than did fruits from Clarabella grafted onto Arnold and Emperador (Figure 3A). However, in the second experiment, grafting on all the commercial rootstocks reduced the fruit (Z)-3-hexenal + (E)-2-hexenal concentration compared to that from self-grafted Clarabella (Figure 4B). On the other hand, enhancement of (E)-2-heptanal was achieved by plants in which Clarabella was grafted onto Maxifort (Figure 3B) and Emperador (Figure 4C) compared to self-grafted Clarabella plants. In contrast, within the Estatio treatments, there was no difference in the concentrations of (Z)-3-hexenal + (E)-2-hexenal or (E)-2-heptanal between selfgrafted plants and plants in which Estatio was grafted onto commercial rootstocks (Figures 3B, 4B,C). Thus, the results are partially in agreement with those of a study of grafting cocktail and conventional round truss tomato plants, where the majority of identified aldehydes did not differ between the fruits from self-grafted plants and plants grafted onto commercial rootstocks (Krumbein and Schwarz, 2013). Differences in responses to rootstocks are presumably due to barriers to metabolism as well as transmission between the rootstock and scion. It is known that previously mentioned volatile compounds are produced through the lipoxygenase (LOX) pathway by the sequential action of several enzymes involving unsaturated fatty acids as substrates (Yilmaz, 2001a). Although the mechanism by which grafting influences the synthesis of LOX-derived volatile compounds is still not clear, a recent transcriptome analysis indicated that physiological profiling and transcripts of aroma flavor-related genes notably changed in response to the different rootstocks, of which some transcripts could be upregulated, while the majority of the measured genes were expressed at lower levels in the self-grafted plants compared with the grafted plants (Zhao et al., 2018).

 $C_6$  compounds, the most abundant tomato fruit volatiles, show various contributions to tomato scents; however, using a metabolomics approach, Tieman et al. (2012) emphasized the contribution of (*Z*)-3-hexen-1-ol to flavor intensity, and Piombino et al. (2013) linked it to consumer acceptability. The (*Z*)-3-hexen-1-ol concentration was found to be rootstockdependent in the study by Mauro et al. (2020), but Krumbein and Schwarz (2013) found no difference in (*Z*)-3-hexen-1-ol concentration between grafted plants and self-grafted plants. In the present study, the fruit concentration of (*Z*)-3-hexen-1-ol did not differ between the two scion cultivars, while in the first experiment, the highest concentration was observed in fruits from plants in which Estatio served as a rootstock (**Tables 3, 4**). Krumbein and Auerswald (1998) related (*Z*)-3hexen-1-ol to *green* sensory attributes. In line with this, fruits with generally higher *green* notes (*grassy, herbal* notes) were recorded from plants having Estatio as a rootstock in both experiments (rootstock influence was non-significant in the first experiment; **Tables 1**, **2**). In the second experiment, the intensity of the *green* sensory attribute of the fruits from plants having Estatio as a rootstock did not differ from that of fruits of plants in which Clarabella and Arnold served as a rootstock (**Table 2**).

Rootstock significantly affected the concentration of all identified alcohols in both experiments; however, no clear rootstock trend was observed (Tables 3, 4). On the other hand, for the majority of alcohols, the main factors significantly interacted in at least one experiment. For 1-penten-3-ol and phenylethanol, which have been described as having pungent/butter and floral/sweet odors and flavors, respectively (Verzera et al., 2011), a significant interaction was recorded in both experiments (Figures 3, 4). In the first experiment, among rootstocks grafted with Clarabella and rootstocks grafted with Estatio, there were no significant differences in 1-penten-3-ol concentration in the fruits (Figure 3E). Nonetheless, in the second experiment, among Clarabella combinations, the lowest concentration of 1-penten-3-ol was detected in fruits from Clarabella plants grafted onto Arnold, while compared with self-grafted Estatio plants, plants in which Estatio was grafted onto Maxifort presented increased fruit 1-penten-3-ol concentrations (Figure 4F). This result may be interesting in relation to consumer preferences for obtaining a less pungent tomato taste.

Many fruit and floral scents are the results of terpenoids (Pichersky et al., 2006), which are synthesized by parallel pathways in the cytosol (the mevalonate pathway) and in plastids (the methylerythritol 4-phosphate pathway) (Rohdich et al., 2003; Rohmer, 2003). Tomato fruits contain low concentrations of monoterpenes and sesquiterpenes (Petró-Turza, 1986; Buttery and Ling, 1993; Marković et al., 2007; Oluk et al., 2019), but due to their numerous roles in plants (they are involved in membrane structure, growth, signaling and defense mechanisms), breeding efforts are being made to increase their concentrations in tomato fruits (Davidovich-Rikanati et al., 2008). Studies on the grafting impact on terpenoids have seldom been performed. From the results presented in Tables 3, 4, it can be seen that rootstocks have similar potential with respect to the accumulation of fruit total terpenes. On the other hand, most of the single compound concentrations were rootstock dependent (the exceptions were (-)-(E)-caryophyllene and  $\alpha$ -humulene in the first and second experiments, respectively), but there was no clear trend (Tables 3, 4). The interaction of scion x rootstock was significant for four out of the five identified terpenoids in the two conducted experiments (Figures 3, 4). Higher (+)-2-carene and (-)-caryophyllene oxide concentrations were observed in plants in which Clarabella was grafted onto Maxifort and plants in which Estatio was grafted onto Arnold compared to self-grafted plants (Figures 3I,K). The combination in which Estatio was grafted onto Arnold also led to increased fruit concentrations of  $\alpha$ -humulene (Figure 3J). In the second experiment, grafting of Estatio onto Emperador induced a decrease in (+)-2-carene in the fruits, and grafting of Estatio onto Buffon decreased (R)- $(-)\alpha$ -phellandrene (**Figures 4K,L**). In terms of fruit sensory perception, terpenoids are associated with fresh citrus-like flavors,

with warm, *peppery notes* of the tomato stem, which complements the aroma and attracts consumer attention (Berna et al., 2005). Several terpenoid concentrations could be enhanced under biotic and abiotic stress (Maes and Debergh, 2003), which is what the graft technique *per se* is (Riga, 2015). According to our data, it is clear that not all graft combinations cause the same response in terms of the accumulation of particular terpenoids; the rootstocks used obviously have different abilities to affect the concentrations of these compounds in the scions (**Figures 3**, **4**).

Among the most common tomato volatiles is the apocarotenoid  $\beta$ -ionone, which is derived from enzymatic cleavage of carotenoids (Krumbein et al., 2004). It is linked to violet-like (Krumbein and Schwarz, 2013), ripe tomato (Buttery and Ling, 1993), and ripe aroma (Maul et al., 1998) scents and is positively correlated with flavor, odor perception and fruit sweetness (Mauro et al., 2020). Tieman et al. (2012) confirmed the contribution of apocarotenoid volatiles (geranial, 6-methyl-5-hepten-2-one, and  $\beta$ -ionone) to sweetness. The presence of  $\beta$ -ionone in the fruit is due to the decomposition of carotenoids, which are compounds responsible for fruit color (Kazeniac and Hall, 1970; Shi and Le Maguer, 2000; Tieman et al., 2006). In both experiments, we found no effect of scion, rootstock or their interactions on  $\beta$ -ionone concentrations (Tables 3, 4). This was confirmed by the results of the sensory analyses, where no effect of grafting on the color of the fruit or flesh color intensity was observed (Tables 1, 2).

In conclusion, the highest concentration of total volatile compounds was detected in tomato fruits from plants where Clarabella was used as rootstock, although this concentration did not differ from that in fruits of plants grafted onto Buffon or Emperador (Table 3). Similarly, in the second experiment, the highest fruit total volatile concentration was confirmed in fruits from scions grafted onto Clarabella and Buffon rootstocks (Table 4). Moreover, the results indicate a genotypic-dependent response, whereas in the first experiment, only plants in which Clarabella was grafted onto Arnold presented a decrease in fruit total volatile concentration compared that of self-grafted plants (Figure 3O). In the second experiment, differences among the tested combinations were greater, where Clarabella grafted onto Emperador stood out in terms of total volatile compound accumulation, followed by self-grafted Clarabella and Clarabella grafted onto Buffon (Figure 4P).

Among the combinations where Estatio was used as a scion, grafting onto Buffon and Maxifort induced an increase in total volatile compounds in the fruits, while compared with self-grafted Estatio plants, plants involving combinations of Arnold and Emperador did not present a decrease (Figure 4P).

Quantitative descriptive sensory analyses unite odor, flavor, retro-nasal attributes and senses that are exhibited during chewing and thus provide insight for elucidation of the high complexity of perception of tomato texture, flavor and aroma. As such, compared with fruits from self-grafted Clarabella plants, only fruits from Clarabella grafted onto Buffon had a better overall quality score (**Figure 1C**). Changes in fruit sensory traits induced by the rootstocks, scions or scion-rootstock combinations in this study show possibilities of increasing the variability of specific organoleptic properties of tomato fruits. Our data reveal that rootstocks did not negatively affect the overall quality score.

The differences that were observed among the studied properties between the experiments could be partially explained by the fact that the experiments were set up in production-like conditions. The influence of growing conditions on the results of this study also cannot be excluded, knowing that both volatile compounds and sensory properties are highly dependent on external climatic conditions.

These results could contribute to the knowledge about the effect of grafting on fruit volatile composition and sensory attributes, since, generally, the role of grafting in changes in fruit quality is poorly understood.

### CONCLUSION

It was demonstrated that modulation of the volatile compound composition and sensory profile could be achieved by using different rootstocks, scions and scion-rootstock combinations, and thus, tomato plants of these different combinations could be directed to a particular market as well as for the consumers' desires and preferences. We have demonstrated that volatile compounds and sensory profiles were altered by the use of different rootstocks, scions and scion-rootstock combinations, which opens the possibility of testing particular combinations to fulfill consumer preferences in specific markets.

## REFERENCES

- Arefi, A., Moghaddam, P. A., Mollazade, K., Hassanpour, A., Valero, C., and Gowen, A. (2015). Mealiness detection in agricultural crops: destructive and nondestructive tests: a review. *Compr. Rev. Food Sci. Food Saf.* 14, 657–680. doi: 10.1111/1541-4337.12152
- Auerswald, H., Peters, P., Brückner, B., Krumbein, A., and Kuchenbuch, R. (1999a). Sensory analysis and instrumental measurements of short-term stored tomatoes (*Lycopersicon esculentum* Mill.). *Postharvest Biol. Technol.* 15, 323–334. doi: 10.1016/S0925-5214(98)00094-5
- Auerswald, H., Schwarz, D., Kornelson, C., Krumbein, A., and Brückner, B. (1999b). Sensory analysis, sugar and acid content of tomato at different EC values of the nutrient solution. *Sci. Hortic.* 82, 227–242. doi: 10.1016/S0304-4238(99)00058-8
- Baldwin, E. A., Scott, J. W., Shewmaker, C. K., and Schuch, W. (2000). Flavor trivia and tomato aroma: biochemistry and possible mechanisms for control of important aroma components. *HortScience* 35, 1013–1022. doi: 10.21273/ hortsci.35.6.1013
- Ban, S. G., Žanić, K., Dumičić, G., Raspudić, E., Selak, G. V., and Ban, D. (2014). Growth and yield of grafted cucumbers in soil infested with root-knot nematodes. *Chil. J. Agric. Res.* 74, 29–34. doi: 10.4067/S0718-58392014000100005
- Barreiro, P., Ortiz, C., Ruiz-Altisent, M., Schotte, S., Andani, Z., Wakeling, I., et al. (1998). Comparison between sensory and instrumental measurements for mealiness assessment in apples. a collaborative test. *J. Texture Stud.* 29, 509–525. doi: 10.1111/j.1745-4603.1998.tb00180.x
- Bennett, A. B. (2012). Taste: unraveling tomato flavor. Curr. Biol. 22, R443–R444. doi: 10.1016/j.cub.2012.04.017
- Berna, A. Z., Buysens, S., Di Natale, C., Grün, I. U., Lammertyn, J., and Nicolaï, B. M. (2005). Relating sensory analysis with electronic nose and headspace fingerprint MS for tomato aroma profiling. *Postharvest Biol. Technol.* 36, 143– 155. doi: 10.1016/j.postharvbio.2004.12.006

## DATA AVAILABILITY STATEMENT

The original contributions generated for this study are included in the article/**Supplementary Material**, further inquiries can be directed to the corresponding author.

## **AUTHOR CONTRIBUTIONS**

KŽ, GD, and SGB conceived and designed the study. GD, MM, GVS, MJŠ, and KŽ conducted the experiments. KBB conducted the sensory analyses. BS and ILJ analyzed the volatile aroma compounds. SGB and MJŠ analyzed the data. MJŠ drafted the manuscript. All authors read and approved the final manuscript.

### FUNDING

This study was supported by the Croatian Science Foundation; Grant 3365-IP-09-2014.

## SUPPLEMENTARY MATERIAL

The Supplementary Material for this article can be found online at: https://www.frontiersin.org/articles/10.3389/fpls.2020. 616431/full#supplementary-material

- Bertin, N., and Génard, M. (2018). Tomato quality as influenced by preharvest factors. Sci. Hortic. 233, 264–276. doi: 10.1016/j.scienta.2018.01.056
- Brownleader, M. D., Jackson, P., Mobasheri, A., Pantelides, A. T., Sumar, S., Trevan, M., et al. (1999). Molecular aspects of cell wall modifications during fruit ripening. *Crit. Rev. Food Sci. Nutr.* 39, 149–164. doi: 10.1080/ 10408399908500494
- Buttery, R. G., and Ling, L. C. (1993). Volatile components of tomato fruit and plant parts. ACS Symposium Ser. 525, 23–34. doi: 10.1021/bk-1993-0525.ch003
- Casals, J., Rull, A., Bernal, M., González, R., del Castillo, R. R., and Simó, J. (2018). Impact of grafting on sensory profile of tomato landraces in conventional and organic management systems. *Hortic. Environ. Biotechnol.* 59, 597–606. doi: 10.1007/s13580-018-0086-z
- Causse, M., Friguet, C., Coiret, C., LéPicier, M., Navez, B., Lee, M., et al. (2010). Consumer preferences for fresh tomato at the European scale: a common segmentation on taste and firmness. *J. Food Sci.* 75, S531–S541. doi: 10.1111/ j.1750-3841.2010.01841.x
- Colla, G., Rouphael, Y., Leonardi, C., and Bie, Z. (2010). Role of grafting in vegetable crops grown under saline conditions. *Sci. Hortic.* 127, 147–155. doi: 10.1016/j.scienta.2010.08.004
- Crisosto, C. H., and Labavitch, J. M. (2002). Developing a quantitative method to evaluate peach (Prunus persica) flesh mealiness. *Postharvest Biol. Technol.* 25, 151–158. doi: 10.21273/hortsci.33.3.533c
- Davidovich-Rikanati, R., Lewinsohn, E., Bar, E., Iijima, Y., Pichersky, E., and Sitrit, Y. (2008). Overexpression of the lemon basil α-zingiberene synthase gene increases both mono- and sesquiterpene contents in tomato fruit. *Plant J.* 56, 228–238. doi: 10.1111/j.1365-313X.2008.03599.x
- Devaux, M. F., Barakat, A., Robert, P., Bouchet, B., Guillon, F., Navez, B., et al. (2005). Mechanical breakdown and cell wall structure of mealy tomato pericarp tissue. *Postharvest Biol. Technol.* 37, 209–221. doi: 10.1016/j.postharvbio.2005. 04.013
- Di Gioia, F., Serio, F., Buttaro, D., Ayala, O., and Santamaria, P. (2010). Influence of rootstock on vegetative growth, fruit yield and quality in "Cuore di Bue", an

heirloom tomato. J. Hortic. Sci. Biotechnol. 85, 477–482. doi: 10.1080/14620316. 2010.11512701

- Djidonou, D., Simonne, A. H., Koch, K. E., Brecht, J. K., and Zhao, X. (2016). Nutritional quality of field-grown tomato fruit as affected by grafting with interspecific hybrid rootstocks. *HortScience* 51, 1618–1624. doi: 10.21273/ HORTSCI11275-16
- Fallik, E., and Ilic, Z. (2015). Grafted vegetables the influence of rootstock and scion on postharvest quality. *Folia Hortic*. 26, 79–90. doi: 10.2478/fhort-2014-0008
- Gajc-Wolska, J., Kowalczyk, K., Marcinkowska, M., Radzanowska, J., and Bujalski, D. (2015). Influence of growth conditions and grafting on the yield, chemical composition and sensory quality of tomato fruit in greenhouse cultivation. *J. Elem.* 20, 73–81. doi: 10.5601/jelem.2014.19.4.565
- Gajewski, M., Mazur, K., Radzanowska, J., Kowalczyk, K., Marcinkowska, M., Ryl, K., et al. (2014). Sensory quality of "Cherry" tomatoes in relation to 1-MCP treatment and storage duration. *Not. Bot. Horti Agrobot. Cluj-Napoca* 42, 30–35. doi: 10.15835/nbha4219418
- Goreta, S., Bucevic-Popovic, V., Selak, G. V., Pavela-Vrancic, M., and Perica, S. (2008). Vegetative growth, superoxide dismutase activity and ion concentration of salt-stressed watermelon as influenced by rootstock. J. Agric. Sci. 146, 695– 704. doi: 10.1017/S0021859608007855
- Grieneisen, M. L., Aegerter, B. J., Scott Stoddard, C., and Zhang, M. (2018). Yield and fruit quality of grafted tomatoes, and their potential for soil fumigant use reduction. A meta-analysis. *Agron. Sustain. Dev.* 38:29. doi: 10.1007/s13593-018-0507-5
- Kazeniac, S. J., and Hall, R. M. (1970). Flavor chemistry of tomato volatiles. *J. Food Sci.* 35, 519–530. doi: 10.1111/j.1365-2621.1970.tb04799.x
- Khah, E. M., Kakava, E., Mavromatis, A., Chachalis, D., and Goulas, C. (2006). Effect of grafting on growth and yield of tomato (*Lycopersicon esculentum* Mill.) in greenhouse and open-fiel. *J. Appl. Hortic.* 8, 3–7. doi: 10.20546/ijcmas.2018. 702.309
- King, S. R., Davis, A. R., Zhang, X., and Crosby, K. (2010). Genetics, breeding and selection of rootstocks for solanaceae and cucurbitaceae. *Sci. Hortic.* 127, 106–111. doi: 10.1016/j.scienta.2010.08.001
- Klee, H. J., and Tieman, D. M. (2013). Genetic challenges of flavor improvement in tomato. *Trends Genet.* 29, 257–262. doi: 10.1016/j.tig.2012.12.003
- Krumbein, A., and Auerswald, H. (1998). Characterization of aroma volatiles in tomatoes by sensory analyses. *Nahrung Food* 42, 395–399. doi: 10.1002/(sici) 1521-3803(199812)42:06<395::aid-food395<3.3.co;2-z</p>
- Krumbein, A., Peters, P., and Brückner, B. (2004). Flavour compounds and a quantitative descriptive analysis of tomatoes (*Lycopersicon esculentum* Mill.) of different cultivars in short-term storage. *Postharvest Biol. Technol.* 32, 15–28. doi: 10.1016/j.postharvbio.2003.10.004
- Krumbein, A., and Schwarz, D. (2013). Grafting: a possibility to enhance healthpromoting and flavour compounds in tomato fruits of shaded plants? *Sci. Hortic.* 149, 97–107. doi: 10.1016/j.scienta.2012.09.003
- Kyriacou, M. C., Rouphael, Y., Colla, G., Zrenner, R., and Schwarz, D. (2017). Vegetable grafting: the implications of a growing agronomic imperative for vegetable fruit quality and nutritive value. *Front. Plant Sci.* 8:741. doi: 10.3389/ fpls.2017.00741
- Lee, J. M., Kubota, C., Tsao, S. J., Bie, Z., Echevarria, P. H., Morra, L., et al. (2010). Current status of vegetable grafting: diffusion, grafting techniques, automation. *Sci. Hortic.* 127, 93–105. doi: 10.1016/j.scienta.2010.08.003
- Maes, K., and Debergh, P. C. (2003). Volatiles emitted from in vitro grown tomato shoots during abiotic and biotic stress. *Plant Cell. Tissue Organ Cult.* 75, 73–78. doi: 10.1023/A:1024650006740
- Marković, K., Vahcic, N., Ganic, K. K., and Banovic, M. (2007). Aroma volatiles of tomatoes and tomato products evaluated by solid-phase microextraction. *Flavour Fragrance J.* 22, 395–400. doi: 10.1002/ffj.1811
- Martínez-Ballesta, M. C., Alcaraz-López, C., Muries, B., Mota-Cadenas, C., and Carvajal, M. (2010). Physiological aspects of rootstock-scion interactions. *Sci. Hortic.* 127, 112–118. doi: 10.1016/j.scienta.2010.08.002
- Maul, F., Sargent, S. A., Balaban, M. O., Baldwin, E. A., Huber, D. J., and Sims, C. A. (1998). Aroma volatile profiles from ripe tomatoes are influenced by physiological maturity at harvest: an application for electronic nose technology. *J. Am. Soc. Hortic. Sci.* 123, 1094–1101. doi: 10.21273/jashs.123.6.1094
- Mauro, R. P., Rizzo, V., Leonardi, C., Mazzaglia, A., Muratore, G., Distefano, M., et al. (2020). Influence of harvest stage and rootstock genotype on

compositional and sensory profile of the elongated tomato cv " Sir Elyan". *Agriculture* 10:82. doi: 10.3390/agriculture10030082

- Oluk, A. C., Ata, A., Ünlü, M., Yazici, E., Karaşahin, Z., Eroğlu, E. Ç, et al. (2019). Biochemical characterisation and sensory evaluation of differently coloured and shaped tomato cultivars. Not. Bot. Horti Agrobot. Cluj Napoca 47, 599–607. doi: 10.15835/nbha47311382
- Paolo, D., Bianchi, G., Lo Scalzo, R., Morelli, C. F., Rabuffetti, M., and Speranza, G. (2018). The chemistry behind tomato quality. *Nat. Prod. Commun.* 13, 1225–1232. doi: 10.1177/1934578x1801300927
- Petró-Turza, M. (1986). Flavor of tomato and tomato products. *Food Rev. Int.* 2, 309–351. doi: 10.1080/87559128609540802
- Pichersky, E., Noel, J. P., and Dudareva, N. (2006). Biosynthesis of plant volatiles: nature's diversity and ingenuity. *Science* 311, 808–811. doi: 10.1126/science. 1118510
- Piombino, P., Sinesio, F., Moneta, E., Cammareri, M., Genovese, A., Lisanti, M. T., et al. (2013). Investigating physicochemical, volatile and sensory parameters playing a positive or a negative role on tomato liking. *Food Res. Int.* 50, 409–419. doi: 10.1016/j.foodres.2012.10.033
- Qaryouti, M. M., Qawasmi, W., Hamdan, H., and Edwan, M. (2007). Tomato fruit yield and quality as affected by grafting and growing system. *Acta Hortic*. 741, 199–206. doi: 10.17660/actahortic.2007.741.22
- Riga, P. (2015). Effect of rootstock on growth, fruit production and quality of tomato plants grown under low temperature and light conditions. *Hortic. Environ. Biotechnol.* 56, 626–638. doi: 10.1007/s13580-015-0042-0
- Rohdich, F., Hecht, S., Bacher, A., and Eisenreich, W. (2003). Deoxyxylulose phosphate pathway of isoprenoid biosynthesis. Discovery and function of ispDEFGH genes and their cognate enzymes<sup>\*</sup>. Pure Appl. Chem. 75, 393–405. doi: 10.1351/pac200375020393
- Rohmer, M. (2003). Mevalonate-independent methylerythritol phosphate pathway for isoprenoid biosynthesis. Elucidation and distribution. *Pure Appl. Chem.* 75, 375–387. doi: 10.1351/pac200375020375
- Rouphael, Y., Cardarelli, M., Colla, G., and Rea, E. (2008). Yield, mineral composition, water relations, and water use efficiency of grafted miniwatermelon plants under deficit irrigation. *HortScience* 43, 730–736. doi: 10. 21273/HORTSCI.43.3.730
- Rouphael, Y., Kyriacou, M. C., Petropoulos, S. A., De Pascale, S., and Colla, G. (2018). Improving vegetable quality in controlled environments. *Sci. Hortic.* 234, 275–289. doi: 10.1016/j.scienta.2018.02.033
- Rouphael, Y., Schwarz, D., Krumbein, A., and Colla, G. (2010). Impact of grafting on product quality of fruit vegetables. *Sci. Hortic.* 127, 172–179. doi: 10.1016/j. scienta.2010.09.001
- Schwarz, D., Öztekin, G. B., Tüzel, Y., Brückner, B., and Krumbein, A. (2013). Rootstocks can enhance tomato growth and quality characteristics at low potassium supply. *Sci. Hortic.* 149, 70–79. doi: 10.1016/j.scienta.2012.0 6.013
- Schwarz, D., Rouphael, Y., Colla, G., and Venema, J. H. (2010). Grafting as a tool to improve tolerance of vegetables to abiotic stresses: thermal stress, water stress and organic pollutants. *Sci. Hortic.* 127, 162–171. doi: 10.1016/j.scienta.2010.09. 016
- Shi, J., and Le Maguer, M. (2000). Lycopene in tomatoes: chemical and physical properties affected by food processing. *Crit. Rev. Biotechnol.* 20, 293–334. doi: 10.1080/07388550091144212
- Singh, H., Kumar, P., Chaudhari, S., and Edelstein, M. (2017). Tomato grafting: a global perspective. *HortScience* 52, 1328–1336. doi: 10.21273/HORTSCI11 996-17
- Sonneveld, C., and Straver, N. (1994). Nutrient solutions for vegetables and flowers grown in water or substrates. Ser. Voedingsoploss. Glastuinb 8:45.
- Tandon, K. S., Baldwin, E. A., and Shewfelt, R. L. (2000). Aroma perception of individual volatile compounds in fresh tomatoes (*Lycopersicon esculentum*, Mill.) as affected by the medium of evaluation. *Postharvest Biol. Technol.* 20, 261–268. doi: 10.1016/S0925-5214(00)00143-5
- Tieman, D., Bliss, P., McIntyre, L. M., Blandon-Ubeda, A., Bies, D., Odabasi, A. Z., et al. (2012). The chemical interactions underlying tomato flavor preferences. *Curr. Biol.* 22, 1035–1039. doi: 10.1016/j.cub.2012.04.016
- Tieman, D. M., Zeigler, M., Schmelz, E. A., Taylor, M. G., Bliss, P., Kirst, M., et al. (2006). Identification of loci affecting flavour volatile emissions in tomato fruits. *J. Exp. Bot.* 57, 887–896. doi: 10.1093/jxb/erj074

- Toivonen, P. M. A., and Brummell, D. A. (2008). Biochemical bases of appearance and texture changes in fresh-cut fruit and vegetables. *Postharvest Biol. Technol.* 48, 1–14. doi: 10.1016/j.postharvbio.2007.09.004
- Turhan, A., Ozmen, N., Serbeci, M. S., and Seniz, V. (2011). Effects of grafting on different rootstocks on tomato fruit yield and quality. *Hortic. Sci.* 38, 141–149. doi: 10.3906/tar-1101-1716
- Verzera, A., Dima, G., Tripodi, G., Ziino, M., Lanza, C. M., and Mazzaglia, A. (2011). Fast quantitative determination of aroma volatile constituents in melon fruits by headspace-solid-phase microextraction and gas chromatography-mass spectrometry. *Food Anal. Methods* 4, 141–149. doi: 10.1007/s12161-010-9159-z
- Viljanen, K., Lille, M., Heiniö, R. L., and Buchert, J. (2011). Effect of high-pressure processing on volatile composition and odour of cherry tomato purée. *Food Chem.* 129, 1759–1765. doi: 10.1016/j.foodchem.2011.06.046
- Wang, C., Xing, J., Chin, C. K., Ho, C. T., and Martin, C. E. (2001). Modification of fatty acids changes the flavor volatiles in tomato leaves. *Phytochemistry* 58, 227–232. doi: 10.1016/S0031-9422(01)00233-3
- Yankit, P., Rana, K., Kumar Sharma, H., Thakur, M., and Thakur, R. K. (2018). Effect of bumble bee pollination on quality and yield of tomato (*Solanum lycopersicum* Mill.) Grown Under Protected Conditions. *Int. J. Curr. Microbiol. Appl. Sci.* 7, 257–263. doi: 10.20546/ijcmas.2018.701.028
- Yilmaz, E. (2001a). Oxylipin pathway in the biosynthesis of fresh tomato volatiles. *Turk. J. Biol.* 25, 351–360.

- Yilmaz, E. (2001b). The chemistry of fresh tomato flavor. Turkish J. Agric. For. 25, 149–155. doi: 10.3906/tar-0007-14
- Žanić, K., Dumičić, G., Mandušić, M., Selak, G. V., Bočina, I., Urlić, B., et al. (2018). Bemisia tabaci MED population density as affected by rootstock-modified leaf anatomy and amino acid profiles in hydroponically grown tomato. *Front. Plant Sci.* 9:86. doi: 10.3389/fpls.2018.00086
- Zhao, L., Liu, A., Song, T., Jin, Y., Xu, X., Gao, Y., et al. (2018). Transcriptome analysis reveals the effects of grafting on sugar and α-linolenic acid metabolisms in fruits of cucumber with two different rootstocks. *Plant Physiol. Biochem.* 130, 289–302. doi: 10.1016/j.plaphy.2018.07.008

**Conflict of Interest:** The authors declare that the research was conducted in the absence of any commercial or financial relationships that could be construed as a potential conflict of interest.

Copyright © 2021 Jukić Špika, Dumičić, Brkić Bubola, Soldo, Goreta Ban, Vuletin Selak, Ljubenkov, Mandušić and Žanić K. This is an open-access article distributed under the terms of the Creative Commons Attribution License (CC BY). The use, distribution or reproduction in other forums is permitted, provided the original author(s) and the copyright owner(s) are credited and that the original publication in this journal is cited, in accordance with accepted academic practice. No use, distribution or reproduction is permitted which does not comply with these terms.