Check for updates

OPEN ACCESS

EDITED BY Pedro Morgado, University of Minho, Portugal

REVIEWED BY

Antonio Clavenna, Mario Negri Institute for Pharmacological Research (IRCCS), Italy Anne-Cecile Petit, Le Groupe Hospitalier Universitaire Paris, France

*CORRESPONDENCE Frédéric Dutheil frederic.dutheil@uca.fr

SPECIALTY SECTION This article was submitted to Anxiety and Stress Disorders, a section of the journal Frontiers in Psychiatry

RECEIVED 15 August 2022 ACCEPTED 24 November 2022 PUBLISHED 15 December 2022

CITATION

Benistand P, Vorilhon P, Laporte C, Bouillon-Minois J-B, Brousse G, Bagheri R, Ugbolue UC, Baker JS, Flaudias V, Mulliez A and Dutheil F (2022) Effect of the COVID-19 pandemic on the psychotropic drug consumption. *Front. Psychiatry* 13:1020023.

doi: 10.3389/fpsyt.2022.1020023

COPYRIGHT

© 2022 Benistand, Vorilhon, Laporte, Bouillon-Minois, Brousse, Bagheri, Ugbolue, Baker, Flaudias, Mulliez and Dutheil. This is an open-access article distributed under the terms of the Creative Commons Attribution License (CC BY). The use, distribution or reproduction in other forums is permitted, provided the original author(s) and the copyright owner(s) are credited and that the original publication in this journal is cited, in accordance with accepted academic practice. No use, distribution or reproduction is permitted which does not comply with these terms.

Effect of the COVID-19 pandemic on the psychotropic drug consumption

Paul Benistand¹, Philippe Vorilhon², Catherine Laporte³, Jean-Baptiste Bouillon-Minois⁴, Georges Brousse³, Reza Bagheri⁵, Ukadike Chris Ugbolue⁶, Julien S. Baker⁷, Valentin Flaudias⁸, Aurélien Mulliez⁹ and Frédéric Dutheil⁴*

¹Département de Médecine Générale, Université Clermont Auvergne, Clermont–Ferrand, France, ²Research Unit AutomédiCation aCcompagnement Pluriprofessionnel PatienT (ACCePPT), Université Clermont Auvergne, Clermont–Ferrand, France, ³Clermont Auvergne INP, Centre Hospitalo-Universitaire (CHU) Clermont-Ferrand, Centre National de Recherche Scientifique (CNRS), Institut Pascal, Université Clermont Auvergne, Clermont–Ferrand, France, ⁴Centre National de Recherche Scientifique (CNRS), Laboratoire de Psychologie Sociale et Cognitive (LaPSCo), Physiological and Psychosocial Stress, Centre Hospitalo-Universitaire (CHU) Clermont-Ferrand, WittyFit, Université Clermont Auvergne, Clermont-Ferrand, France, ⁵Department of Exercise Physiology, University of Isfahan, Isfahan, Iran, ⁶School of Health and Life Sciences, University of the West of Scotland, Glasgow, United Kingdom, ⁷Department of Physical Education and Health, Centre for Health and Exercise Science Research, Hong Kong Baptist University, Kowloon, Hong Kong SAR, China, ⁸Laboratoire de Psychologie des Pays de la Loire, Université de Nantes, Nantes, France, ⁹Direction de la Recherche Clinique et Innovations Biostatistics, Centre Hospitalo-Universitaire (CHU) Clermont-Ferrand, Clermont-Ferrand, France

Importance: Although the COVID-19 pandemic has had a negative impact on mental health, there is no comprehensive longitudinal study of the entire population of a country without selection bias.

Objective: The objective of this study was to evaluate the prescription of psychotropic drugs during the COVID-19 pandemic, using data from the French national health data system (SNDS).

Design, settings, and participants: Prescriptions for psychotropic drugs (antidepressants, anxiolytics, hypnotics, and antipsychotics) from 1 January 2015 to 30 September 2021 were collected from administrative data provided by the SNDS. This database includes more than 99% of the French population, i.e., 67 million people. The data were analyzed using an interrupted time series analysis (ITSA) model.

Main outcomes and measures: Consumption of psychotropic drugs was aggregated in months and expressed in number of boxes per thousand inhabitants.

Results: During the study period, more than 1.3 billion boxes of psychotropic medications were dispensed. Comparison of psychotropic drug dispensing before and after the pandemic showed a relative increase of 0.76

(95 Cl 0.57 to 0.95, p < 0.001) boxes per month per thousand inhabitants, all classes of psychotropic drugs combined. Three classes saw their consumption increase in an almost similar proportion, respectively, by 0.23 (0.15 to 0.32, p < 0.001) boxes for antidepressants, 0.27 (0.20 to 0.34, p < 0.001) boxes for anxiolytics and 0.23 (0.17 to 0.30, p < 0.001) boxes for hypnotics. The change in antipsychotic consumption was very small, with an increase of 0.04 boxes (0.02 to 0.06, p = 0.001) per month per thousand population.

Conclusion and relevance: The COVID-19 pandemic had led to an increase in the consumption of psychotropic drugs, confirming the significant impact of the pandemic on the mental health of the general population.

KEYWORDS

COVID-19, mental health, psychotropic drug, anxiety, sleep disorder

Introduction

Mental health is a global public health issue (1). The onset of the COVID-19 pandemic in March 2020 has led to major changes in the daily lives of populations with the implementation of government measures to contain the spread of the disease (2). This resulted in the lockdown of billions of people around the world for the first time in human history. Proofs from previous epidemics showed that these isolation measures in an outbreak context were a source of severe mental problems and psychological distress (3, 4). The COVID-19 pandemic, by its magnitude, is no exception, with an increase in depressive symptoms, anxiety, and sleep disorders from the first phase of the pandemic (5-10). However, most studies were cross-sectional, on selected population, and explored mainly the short-term effects of the pandemic. Consumption of anxiolytics, antidepressants, hypnotics, and antipsychotics using administrative data provided by the French National Health System is an alternative method for assessing the mental health of the population (11-13). This method also has the benefits of studying the whole population of an entire country, without any selection bias, using repeated long-term longitudinal data. Considering that several epidemiological studies showed an increase in the consumption of psychotropic drugs following wide-ranging psychological distress such as during natural, (14) industrial, (15) or economic disasters, (16) we hypothesized that the pandemic has led to an increase in the use of medication linked to stress-related disorders.

Therefore, our main objective was to demonstrate the increase in the use of psychotropic drugs following the pandemic, using nation-wide data. More specifically, we intended to describe the delivery of psychotropic drugs in city pharmacies during the 18 months following the onset of the pandemic, in comparison with the previous 5 years.

Materials and methods

Database for medication

Data were extracted from National Health Insurance (Sécurité sociale). More precisely, we used the Medic'AM open database, which is part of the SNDS (Système National de Données de Santé) (17). This database is exhaustive, anonymized, and gathers the drugs delivery in city pharmacieshospital deliveries are not considered. The Medic'AM database, due to its "open status," only provides aggregated data, with no socio-demographic details. The Medic'AM database collect only the number of boxes delivered per month and per drug classified according to their Anatomical Therapeutic Chemical (ATC) class. Consequently, the Medic'AM database do not have details on the medication packaging (number of pills, dosage, neither posology) preventing us to retrieve the number of defined daily doses (DDD) per 1,000 inhabitants for estimating the medication consumption. Therefore, we decided to consider the number of boxes delivered per habitant as the main indicator of the evolution of psychotropic drugs consumption.

The Anatomical Therapeutic Chemical classification for medications

The ATC is a pharmaceutical coding system of drugs based on five levels of classification according to the target organ(s) and the therapeutic, pharmacological and chemical properties of each drug (18). The general form of the code for a molecule is LDDLLDD, where L is a letter and D is a digit/number (example: A01AA01). Each letter and each digit doublet represent a successive level. The first level (first letter) defines one of 14 anatomical groups. The second level (first two digits) gives the main pharmacological or therapeutic subgroup. The third and fourth levels (second and third letters) correspond to chemical, pharmacological or therapeutic subgroups. The fifth and last level (last two digits) indicates the chemical substance. The ATC system is controlled by the World Health Organization Collaborating Centre for Drug Statistics Methodology (WHOCC).

Selected psychotropic medication

In our study, we selected the psychotropic medications based on the fourth level of the ATC. We focused on psychotropic medications including antidepressants (ATC code N06A), anxiolytics (ATC code N05B), hypnotics (ATC code N05C), and antipsychotics (ATC code N05A). We included monthly medication from January 1st, 2015, to September 30th, 2021.

We decided to divide the study period into two time periods. The first, from January 2015 to March 2020, is our control, prepandemic period. The second phase, from March 2020 to the end of September 2021, is our COVID-19 pandemic part of the study period.

All persons who had a reimbursed delivery of a psychotropic molecule (ATC code N05A, N05B, N05C, and N06A) in the period from January 2015 to September 2021 were included in this study.

Statistical analysis

We chose to analyze the data using a long-term Interrupted Series Analysis (ITSA) in order to evaluate the impact of the COVID-19 pandemic on psychotropic's drug delivery. ITSA has historically been used to evaluate policy impacts and recently often used in studies evaluating COVID-19 pandemic impacts. The main interest of ITSA, is to modelize the pre-pandemic trend and to project it into the pandemic and to use it as counterfactual.

The equation of the model can be written as follows:

 $Y_t = \beta_0 + \beta_1 T_t + \beta_2 X_t + \beta_3 X_t T_t + \varepsilon_t$

With Y_t the outcome variable measured the month t. T_t is the time since the first measurement (baseline) of the study. X_t is the indicator representing the period (pre-pandemic = 0, pandemic = 1), X_tT_t is the interaction term (time x period). β_0 is the intercept (baseline level of the outcome), β_1 is the slope of the outcome before the pandemic period, β_2 is the immediate change of the outcome following the start of the pandemic (considered in April 2020), β_3 is the difference between prepandemic and pandemic slopes. This latter parameter represents the main effect tested in our study that should allow to verify if COVID-19 pandemic durably altered psychotropic reimbursement and if so to which extent.

For each psychotropic molecule, crude numbers of boxes reimbursed per months were divided per the total French population according to the INSEE references, in order to adjust medication delivery per month and per habitant. Data was then deseasonalized according to monthly seasonal coefficients (specially for each molecule) calculated from 2010 to 2019. Then analyses were performed-for each molecule of interestusing a long-term Interrupted Series Analysis (ITSA) model using the Stata command ITSA (19) with the deseasonalized number of boxes per 1,000 inhabitants as the outcome (20-22). The data before the 1st lockdown (from 2015 to March 2020) was used to modelized the counterfactual evolution after in order to test changes in trends of medication delivery. Trends coefficient before and after the 1st lockdown, and coefficients of change after relative to before the pandemic are expressed with their 95% confidence interval and plotted accordingly. All tests were two-sided and a P-value < 5% was considered significant. Statistics were computed using Stata 15 (StataCorp, College Station, TX, USA).

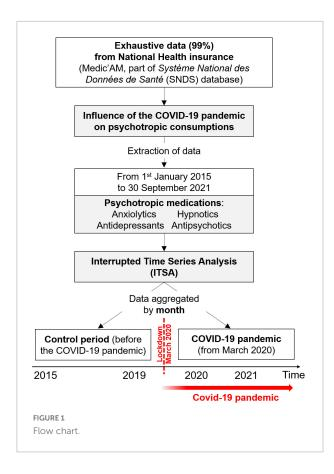
Results

Participants

The database includes more than 99% of the French population, i.e., 67 million people. All persons covered by the health insurance system were included. Since all patients are extracted from a national database, there is no study selection bias or attrition bias. Over the study period, more than 1.3 billion boxes of psychotropic drug were delivered (Figure 1).

The influence of the pandemic on overall psychotropic medication

In January 2015, there were around a total of 250 boxes of psychotropic medication delivered per month and per thousand inhabitants, with a progressive decrease to reach around 232 boxes in March 2020. Statistically, the delivery of all psychotropic drugs was decreasing by -0.29 (95 CI -0.40 to -0.18, p < 0.001) boxes per month per thousand inhabitants between January 2015 and March 2020, whereas there was an increase of 0.47 (0.32 to 0.62, p < 0.001) boxes per month per thousand inhabitants following the first lockdown in March 2020. The differences between slopes before and after the first lockdown is a relative increase of 0.76 (0.57 to 0.95, p < 0.001) boxes per month and per thousand inhabitants. In September 2021, the total number of boxes delivered nearly reached the level of 2015 (**Figure 2**).



The influence on each class of psychotropic medication

In January 2015, there were around 77 boxes of antidepressants delivered per month per thousand inhabitants, with a slight increase to reach 82 boxes in March 2020. Statistically, the prescription of antidepressants was growing by 0.08 (0.05 to 0.11, p < 0.001) boxes per month per thousand inhabitants from January 2015 to March 2020, whereas there was an increase of 0.31 (0.23 to 0.39, p < 0.001) boxes per month per thousand inhabitants from March 2020. The difference between slopes before and after the first lockdown is a relative increase of 0.23 (0.15 to 0.32, p < 0.001) boxes per month per thousand inhabitants. In September 2021, 88 boxes were delivered per month per thousand inhabitants.

In January 2015, there were around 93 boxes of anxiolytics delivered per month per thousand inhabitants, with a decrease to reach 86 boxes in March 2020. Statistically, there was a decrease of -0.12 (-0.16 to -0.08, p < 0.001) boxes per month per thousand inhabitants before the pandemic, followed by an increase of 0.15 (0.09 to 0.21, p < 0.001) boxes after the first lockdown, and therefore a relative increase of 0.27 (0.20 to 0.34, p < 0.001) boxes per month per thousand inhabitants. In September 2021, the dispensing rate of anxiolytics was 89 boxes per month per thousand inhabitants.

In January 2015, there were around 56 boxes of hypnotics delivered per month per thousand inhabitants, with a decrease to reach 40 boxes in March 2020. Statistically, there was a decrease by -0.27 (-0.31 to -0.22, p < 0.001) boxes per month per thousand inhabitants before the pandemic, following by a flattening of delivery at -0.03 (-0.070 to 0.005, p = 0.086) boxes from the first lockdown. The difference between slopes before and after the first lockdown is a relative increase of 0.23 (0.17 to 0.30, p < 0.001) boxes per month per thousand inhabitants. In September 2021, the dispensing rate of hypnotics was 39 boxes per month per thousand inhabitants.

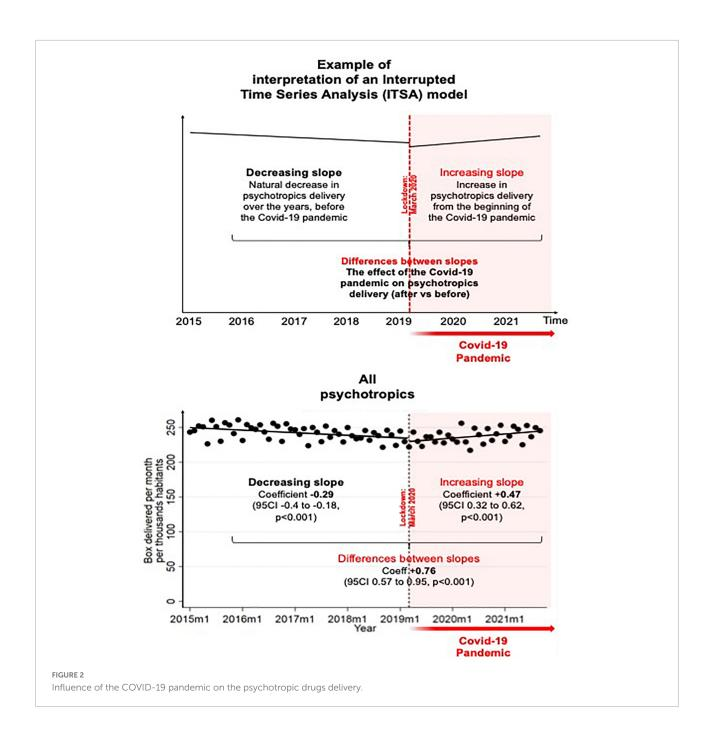
In January 2015, there was around 26 boxes of antipsychotics delivered per month per thousand inhabitants, with nearly the same rate in March 2020. Statistically, there was a slight increase of 0.01 (0.002 to 0.020, p = 0.023) boxes before the pandemic, followed by an increase of 0.05 (0.03 to 0.07, p < 0.001) boxes per month per thousand inhabitants after March 2020. The difference between slopes before and after the first lockdown is a relative increase of 0.04 (0.02 to 0.06, p = 0.001) boxes per month per thousand inhabitants. In September 2021, the dispensing rate of antipsychotics was 28 boxes per month per thousand inhabitants (Figures 3, 4).

Discussion

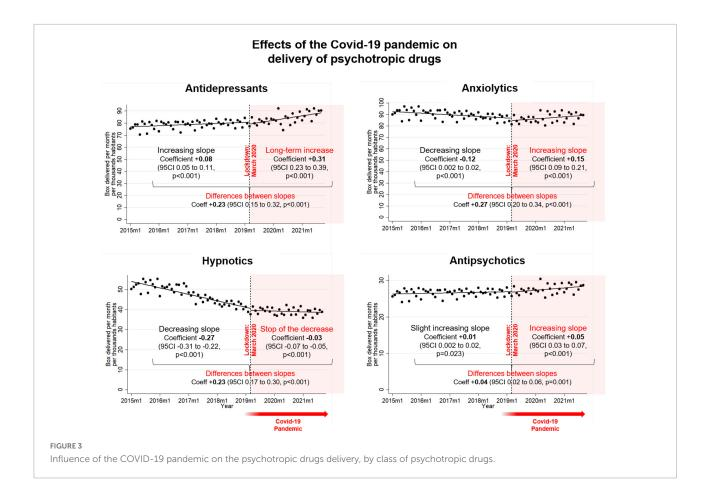
The main findings were characterized by a clear break in the long-term delivery of psychotropic drugs. Antidepressants, anxiolytics, and hypnotics had the strongest change in trend marked by an increase in delivery after the pandemic, relative to the long-term trend before. In the other hand, antipsychotics underwent a very slight and perceptible increase.

Psychotropic consumption

Our results showed a decrease in the prescription of anxiolytics and hypnotics during the pre-pandemic period, whereas antidepressants were on the rise. The decrease in anxiolytics and hypnotics and the increase in antidepressants could correspond to better compliance with good practice recommendations (23). Many studies have been conducted since the beginning of the pandemic on mental health. These studies showed an upsurge in anxiety, stress, and depressive symptoms, directly linked with the health situation (4-8). Our results corroborate these data at a national level. Moreover, the delivery of psychotropic drugs was objectively measurable and independent of any observer. Despite two studies showing an increase in the delivery of psychotropic drugs during the COVID-19 pandemic, our study had an exhaustive sample size (24) and a long-term follow-up (25). On the opposite, some studies did not find significant variation in the prescription of psychotropic drugs following the pandemic (26-30) that



may be explained by specificities of the lockdown in each country. For example, Sweden, (30) Poland, (26) or Northern California (29) showed only an isolated peak in March 2020. The discordance of results between countries may be explained by difference in the severity of lockdown restrictions, with a variable impact on daily life. (31) The French government imposed several measures to limit the spread of the disease such as strict containment, with schools closed and non-essential activities halted (32). Certainly, the first lockdown has left its mark by the violence of the changes it has caused in the daily life of the general population (2). In France, mental health assessment indicators showed an approximatively 13% increase in anxiety when comparing a test period in 2017 and the COVID-19 pandemic. Depression increases by 10%, especially during periods of lockdown. Sleep disturbance, meanwhile, increases by 12% at the beginning of the pandemic to a 14% increase by the end of our study period in September 2021 (33). Our results showed the increase in the delivery of psychotropic drugs, in line with the increase in the prevalence of these symptoms in the French population. Several studies on containment measures implemented during past epidemics showed that these social isolation measures increased anxiety,



V	Variables				Coefficient (95% CI)	
All psychotropic	medications					
Before COVID	— ○ —			-0.29	(-0.40 to -0.18)	<0.001
After COVID		_	— —	0.47	(0.32 to 0.62)	<0.001
COVID effect				0.76	(0.57 to 0.95)	<0.001
Antidepressants						
Before COVID		0		0.08	(0.05 to 0.11)	<0.001
After COVID				0.31	(0.23 to 0.39)	<0.001
COVID effect				0.23	(0.15 to 0.32)	<0.001
Anxiolytics						
Before COVID	· · -			-0.12	(-0.16 to -0.08)	<0.001
After COVID		-0-		0.15	(0.09 to 0.21)	<0.001
COVID effect		-		0.27	(0.20 to 0.34)	<0.001
Hypnotics						
Before COVID	- - -			-0.27	(-0.31 to -0.22)	<0.001
After COVID	-	>		-0.03	(-0.07 to 0.005)	<0.001
COVID effect		→		0.23	(0.17 to 0.30)	<0.001
Antipsychotics						
Before COVID		þ		0.01	(0.002 to 0.02)	0.023
After COVID		0		0.05	(0.03 to 0.07)	<0.001
COVID effect				0.04	(0.02 to 0.06)	0.001
	-0.5	0	0.5	1		

(41 - 43).

stress, and depressive symptoms (3). A frequent increase in the delivery of stress-related medication has also been shown in the aftermath of a traumatic or stressful event affecting the general population (14–16). The global lockdown of more than 4 billion people simultaneously, with alarming media coverage centered on the pandemic (daily number of COVID-19 cases and daily deaths), can surely be considered as a traumatic event (34-36). The extensive use of social media further accentuated this psychological distress (37). The novelty of our results also lies in the long-term increase of psychotropic drugs delivery. The months that followed the first lockdown maintained a climate of anxiety with successive waves of contamination and restrictions. During the time of our study, France experienced three strict lockdowns, interspersed with curfew periods, that where somewhat anxiogenic. These long-time measures have undermined the resilience of the population, with a feeling of endless situation and contributed to the development of COVID-19 psychological fatigue (38). The fear of an economic crisis due to the pandemic also contributed to this anxiety (39, 40). This prolonged exposure to a state of high stress led to the development of post-traumatic stress disorder (PTSD) in some patients, health care workers, and even in the general population

Disparities between classes of psychotropic drugs

Our results showed an increase in the delivery of psychotropic drugs since the beginning of the pandemic. Nevertheless, there were some disparities according to the therapeutic class studied. Indeed, the increase in antidepressants, anxiolytics and hypnotics delivery were similar in proportion. Some studies already demonstrated the negative impact of the COVID-19 pandemic on mental health, using self-administrated questionnaires or medical interview-based epidemiological surveys. (31, 42, 44-46) These studies showed the increase in depressive symptoms, anxiety and sleep disorders. (10, 33, 44, 47) Our study confirmed the severity of those symptoms, that were translated into a global increase in the delivery of antidepressants, anxiolytics, and hypnotics. Most effective public health measures to prevent depressive symptoms, anxiety and sleep disorders are behavioral such as practicing a regular physical activity, (48, 49) and having social interaction. Both were particularly limited during the first lockdown (50-52). Therefore, despite the fear of the COVID-19 itself, the lockdown and its associated behavioral restriction might have increase prevent depressive symptoms, anxiety, and sleep disorders. For the most severe patients, some non-medication approach exists to treat depressive symptoms, anxiety and sleep disorders, such as intervention of a mobile psychiatric team, a close follow-up by a psychiatric nurse, or psychotherapy (53, 54). However, the first lockdown was marked by a limitation in the access to psychiatric structures (55, 56). Access to care and medical prescriptions was extremely difficult in this period, as patients had no possibility to consult in outpatient facilities. Only patients requiring hospitalization were treated in psychiatric structures. However, our study does not consider hospital prescriptions. The increase in antidepressants, anxiolytics, and hypnotics may be explain by the prescription from private practice medical doctors, particularly general practitioners who were also in front-line during the first lockdown (57). Then, the rise in antidepressants, anxiolytics, and hypnotics may be explained by the addition of telephone hotlines, that took some time to set up, even if they could not replace structures. Alarmingly, despite the reopening of those structure in the following months, the symptoms were judged sufficiently severe by medical doctors to require a drug treatment. The pandemic may in fact have been composed of several consecutive periods, each of them having some specificities that might have impacted psychotropic drug delivery. Further studies with daily data (and not monthly as in our study), should analyze the different periods of the pandemic separately. Despite we did not have data on symptoms, the analysis of the administrative databases of drug delivery is a complementary and necessary approach to follow mental health of population (11). Our study did not show a significant change in the delivery of antipsychotics. A recent systematic review of case reports and case series of psychosis onset during the COVID-19 pandemic discussed rare cases (58). Therefore, the pandemic did not seem to have massively increased new-onset psychosis. However, even psychotic patients had a significant increase in symptoms of depression and anxiety (59). Moreover, the difficulties of follow-up associated with the health situation made these patients more sensitive than the general population to the deterioration of mental health secondary to the pandemic (60).

Limitations

Our study may suffer from some limitations. We do not have basic information such as sociodemographic (age, sex), delivery localization, prescribers or details about medication packaging allowing us to compute a defined daily dose (DDD). However, we used a massive database derived from the SNDS, that include more than 99% of the French population. Since all patients are extracted from a national database, there is no study selection bias, nor attrition or generalizability bias. Our database gives us information on the delivery and not on the consumption of psychotropic drugs and does not include hospital dispensing. The French population being a large consumer of psychotropic drugs, (61) several individuals may have taken medications already at home. Despite an increase in the use of these stocks would go unnoticed in our study, our results provide a high level of evidence for an increase of delivery of psychotropic drugs because of the pandemic. We chose to use an international classification to gather drugs, which may have hidden variations specific to certain drugs. Moreover, the data at our disposal were aggregated by months, therefore preventing to study precisely particular periods such as the effects of the three lockdowns on treatment delivery. Further studies should compare national databases from different countries, in the light of specific restrictions measures.

Conclusion

The COVID-19 pandemic resulted in a significant increase in the dispensing of psychotropic drugs to the general population in France. The increase was most noticeable for antidepressants, anxiolytics, and hypnotics. Further studies are needed to explain the increase in psychotropic drug dispensing during the pandemic, as well as the population most at risk, in order to build effective preventive strategies.

Data availability statement

Publicly available datasets were analyzed in this study. This data can be found here: https://assurance-maladie.ameli.fr/ etudes-et-donnees/medicaments-classe-atc-medicam-2021.

References

1. Patel V, Saxena S, Lund C, Thornicroft G, Baingana F, Bolton P, et al. The lancet commission on global mental health and sustainable development. *Lancet.* (2018) 392:1553–98. doi: 10.1016/S0140-6736(18)31612-X

2. Nicola M, Alsafi Z, Sohrabi C, Kerwan A, Al-Jabir A, Iosifidis C, et al. The socio-economic implications of the coronavirus pandemic (COVID-19): a review. *Int J Surg.* (2020) 78:185–93. doi: 10.1016/j.ijsu.2020.04.018

3. Brooks SK, Webster RK, Smith LE, Woodland L, Wessely S, Greenberg N, et al. The psychological impact of quarantine and how to reduce it: rapid review of the evidence. *Lancet.* (2020) 395:912–20. doi: 10.1016/S0140-6736(20)30460-8

4. Cénat JM, Felix N, Blais-Rochette C, Rousseau C, Bukaka J, Derivois D, et al. Prevalence of mental health problems in populations affected by the ebola virus disease: a systematic review and meta-analysis. *Psychiatry Res.* (2020) 289:113033. doi: 10.1016/j.psychres.2020.113033

5. Li S, Wang Y, Xue J, Zhao N, Zhu T. The impact of COVID-19 epidemic declaration on psychological consequences: a study on active weibo users. *Int J Environ Res Public Health.* (2020) 17:2032. doi: 10.3390/ijerph17062032

6. Wang H, Xia Q, Xiong Z, Li Z, Xiang W, Yuan Y, et al. The psychological distress and coping styles in the early stages of the 2019 coronavirus disease (COVID-19) epidemic in the general Mainland Chinese population: a web-based survey. *PLoS One.* (2020) 15:e0233410. doi: 10.1371/journal.pone.0233410

7. Mengin A, Allé MC, Rolling J, Ligier F, Schroder C, Lalanne L, et al. [Psychopathological consequences of confinement]. *Encephale*. (2020) 46:S43–52. doi: 10.1016/j.encep.2020.04.007

8. Jin Y, Sun T, Zheng P, An J. Mass quarantine and mental health during COVID-19: a meta-analysis. *J Affect Disord.* (2021) 295:1335–46. doi: 10.1016/j.jad.2021.08. 067

9. Xiong J, Lipsitz O, Nasri F, Lui LMW, Gill H, Phan L, et al. Impact of COVID-19 pandemic on mental health in the general population: a systematic review. *J Affect Disord.* (2020) 277:55–64. doi: 10.1016/j.jad.2020.08.001

Author contributions

FD: conceptualization, methodology, formal analysis, visualization, and supervision. PB: investigation and writing—original draft preparation. AM: data curation. PV, GB, J-BB-M, VF, AM, and FD: writing—review and editing. All authors have read and agreed to the published version of the manuscript.

Conflict of interest

The authors declare that the research was conducted in the absence of any commercial or financial relationships that could be construed as a potential conflict of interest.

Publisher's note

All claims expressed in this article are solely those of the authors and do not necessarily represent those of their affiliated organizations, or those of the publisher, the editors and the reviewers. Any product that may be evaluated in this article, or claim that may be made by its manufacturer, is not guaranteed or endorsed by the publisher.

10. Kokou-Kpolou CK, Megalakaki O, Laimou D, Kousouri M. Insomnia during COVID-19 pandemic and lockdown: prevalence, severity, and associated risk factors in french population. *Psychiatry Res.* (2020) 290:113128. doi: 10.1016/j. psychres.2020.113128

11. Filipovic-Pierucci A, Samson S, Fagot J-P, Fagot-Campagna A. Estimating the prevalence of depression associated with healthcare use in France using administrative databases. *BMC Psychiatry.* (2017) 17:1. doi: 10.1186/s12888-016-1163-4

12. Fiest KM, Jette N, Quan H, St Germaine-Smith C, Metcalfe A, Patten SB, et al. Systematic review and assessment of validated case definitions for depression in administrative data. *BMC Psychiatry*. (2014) 14:289. doi: 10.1186/s12888-014-0289-5

13. Latry P, Molimard M, Bégaud B, Martin-Latry K. How reimbursement databases can be used to support drug utilisation studies: example using the main french national health insurance system database. *Eur J Clin Pharmacol.* (2010) 66:743–8. doi: 10.1007/s00228-010-0819-0

14. Motreff Y, Pirard P, Goria S, Labrador B, Gourier-Fréry C, Nicolau J, et al. Increase in psychotropic drug deliveries after the Xynthia Storm, France, 2010. *Prehosp Disaster Med.* (2013) 28:428–33. doi: 10.1017/S1049023X1300 8662

15. Diène E, Geoffroy-Perez B, Cohidon C, Gauvin S, Carton M, Fouquet A, et al. Psychotropic drug use in a cohort of workers 4 years after an industrial disaster in France. *J Trauma Stress.* (2014) 27:430–7. doi: 10.1002/jts.21940

16. Barceló MA, Coll-Negre M, Coll-de-Tuero G, Saez M. Effects of the financial crisis on psychotropic drug consumption in a cohort from a semi-urban region in Catalonia, Spain. *PLoS One.* (2016) 11:e0148594. doi: 10.1371/journal.pone. 0148594

17. Bezin J, Duong M, Lassalle R, Droz C, Pariente A, Blin P, et al. The national healthcare system claims databases in France, SNIIRAM and EGB: powerful tools

for pharmacoepidemiology. Pharmacoepidemiol Drug Saf. (2017) 26:954-62. doi: 10.1002/pds.4233

18. Andersen AH, Hvidberg E. [New classification of drugs: ATC-code introduced]. Sygeplejersken. (1981) 81, 24–26.

19. Linden A. Conducting interrupted time-series analysis for singleand multiple-group comparisons. *Stata J.* (2015) 15:480–500. doi: 10.1177/ 1536867X1501500208

20. Langnas E, Bishara A, Croci R, Rodriguez-Monguio R, Wick EC, Chen CL, et al. Opioid prescribing practices at hospital discharge for surgical patients before and after the centers for disease control and prevention's 2016 opioid prescribing guideline. *BMC Anesthesiol.* (2022) 22:141. doi: 10.1186/s12871-022-01678-6

21. Heydarian M, Behzadifar M, Chalitsios CV, Keshvari M, Omidifar R, Ghanbari MK, et al. Effect of COVID-19 on the number of CT-scans and MRI services of public hospitals in Iran: an interrupted time series analysis. *Ethiop J Health Sci.* (2021) 31:1109–14. doi: 10.4314/ejhs.v31i6.5

22. Collings AT, Farazi M, Van Arendonk KJ, Fallat ME, Minneci PC, Sato TT, et al. The COVID-19 pandemic and associated rise in pediatric firearm injuries: a multi-institutional study. *J Pediatr Surg.* (2022) 57:1370–6. doi: 10.1016/j.jpedsurg. 2022.03.034

23. Briot M. Assemblée nationale no 3187 rapport sur le bon usage des médicaments psychotropes. (2006). Available online at: https://www.assemblee-nationale.fr/12/rap-off/i3187.asp#P9686_647655 (accessed 2022 Nov 2).

24. Antonazzo IC, Fornari C, Maumus-Robert S, Cei E, Paoletti O, Ferrara P, et al. Antidepressants drug use during COVID-19 Waves in the tuscan general population: an interrupted time-series analysis. *J Pers Med.* (2022) 12:178. doi: 10.3390/jpm12020178

25. Levaillant M, Wathelet M, Lamer A, Riquin E, Gohier B, Hamel-Broza J-F. Impact of COVID-19 pandemic and lockdowns on the consumption of anxiolytics, hypnotics and antidepressants according to age groups: a french nationwide study. *Psychol Med.* (2021): [Epub ahead of print]. doi: 10.1017/S0033291721004839

26. Krupa D, Czech M, Pinkas J, Mosiołek A. Impact of COVID-19 pandemic on the use of antidepressant and antianxiety pharmaceuticals as well as sick leave in Poland. *Int J Environ Res Public Health*. (2022) 19:2135. doi: 10.3390/ ijerph19042135

27. Jacob L, Smith L, Koyanagi A, Oh H, Tanislav C, Shin JI, et al. Impact of the coronavirus 2019 (COVID-19) pandemic on anxiety diagnosis in general practices in Germany. *J Psychiatr Res.* (2021) 143:528–33. doi: 10.1016/j.jpsychires.2020. 11.029

28. Uthayakumar S, Tadrous M, Vigod SN, Kitchen SA, Gomes T. The effects of COVID-19 on the dispensing rates of antidepressants and benzodiazepines in Canada. *Depress Anxiety.* (2022) 39:156–62. doi: 10.1002/da.23228

29. Hirschtritt ME, Slama N, Sterling SA, Olfson M, Iturralde E. Psychotropic medication prescribing during the COVID-19 pandemic. *Medicine.* (2021) 100:e27664. doi: 10.1097/MD.000000000027664

30. Wolfschlag M, Grudet C, Håkansson A. Impact of the COVID-19 pandemic on the general mental health in Sweden: no observed changes in the dispensed amount of common psychotropic medications in the region of scania. *Front Psychiatry.* (2021) 12:731297. doi: 10.3389/fpsyt.2021.731297

31. Benke C, Autenrieth LK, Asselmann E, Pané-Farré CA. Lockdown, quarantine measures, and social distancing: associations with depression, anxiety and distress at the beginning of the COVID-19 pandemic among adults from Germany. *Psychiatry Res.* (2020) 293:113462. doi: 10.1016/j.psychres.2020.11 3462

32. Dutheil F, Baker JS, Navel V. COVID-19 as a factor influencing air pollution? *Environ Pollut*. (2020) 263:114466. doi: 10.1016/j.envpol.2020.114466

33. Santé publique France. CoviPrev?: une enquête pour suivre l'évolution des comportements et de la santé mentale pendant l'épidémie de COVID-19. (2022). Available online at: https://www.santepubliquefrance.fr/etudes-et-enquetes/ coviprev-une-enqu\protect\T1\textbraceright^{e}te-pour-suivre-l'évolution-des-comportements-et-de-la-sante-mentale-pendant-l-epidemie-de-covid-19 (accessed 2022 Nov 2).

34. Neria Y, Sullivan GM. Understanding the mental health effects of indirect exposure to mass trauma through the media. *JAMA*. (2011) 306:1374–5. doi: 10. 1001/jama.2011.1358

35. Su Z, McDonnell D, Wen J, Kozak M, Abbas J, Šegalo S, et al. Mental health consequences of COVID-19 media coverage: the need for effective crisis communication practices. *Glob Health.* (2021) 17:4. doi: 10.1186/s12992-020-00654-4

36. Giri SP, Maurya AK. A neglected reality of mass media during COVID-19: effect of pandemic news on individual's positive and negative emotion and psychological resilience. Pers Individ Dif. (2021) 180:110962. doi: 10.1016/j.paid. 2021.110962

37. Gao J, Zheng P, Jia Y, Chen H, Mao Y, Chen S, et al. Mental health problems and social media exposure during COVID-19 outbreak. *PLoS One.* (2020) 15:e0231924. doi: 10.1371/journal.pone.0231924

38. Ruiz F-J, Sáiz PA, García-Portilla MP, González-Blanco L, García-Álvarez L, Madera PZ, et al. Does COVID-19 psychological fatigue exist? results of three online cross-sectional studies conducted in Spain from april 2020 to march 2021. *J Glob Health.* (2022) 12:05001. doi: 10.7189/jogh.12.05001

39. Pinilla J, Barber P, Vallejo-Torres L, Rodríguez-Mireles S, López-Valcárcel BG, Serra-Majem L. The economic impact of the SARS-COV-2 (COVID-19) pandemic in Spain. *Int J Environ Res Public Health.* (2021) 18:4708. doi: 10.3390/ ijerph18094708

40. Matsubayashi T, Ishikawa Y, Ueda M. Economic crisis and mental health during the COVID-19 pandemic in Japan. J Affect Disord. (2022) 306:28–31. doi: 10.1016/j.jad.2022.03.037

41. Forte G, Favieri F, Tambelli R, Casagrande M. COVID-19 pandemic in the Italian population: validation of a post-traumatic stress disorder questionnaire and prevalence of PTSD symptomatology. *Int J Environ Res Public Health.* (2020) 17:4151. doi: 10.3390/ijerph17114151

42. E Kalaitzaki A, Tsouvelas G, Tamiolaki A, Konstantakopoulos G. Posttraumatic stress symptoms during the first and second COVID-19 lockdown in Greece: rates, risk, and protective factors. *Int J Ment Health Nurs*. (2022) 31:153–66. doi: 10.1111/inm.12945

43. Yuan K, Gong Y-M, Liu L, Sun Y-K, Tian S-S, Wang Y-J, et al. Prevalence of posttraumatic stress disorder after infectious disease pandemics in the twenty-first century, including COVID-19: a meta-analysis and systematic review. *Mol Psychiatry*. (2021) 26:4982–98. doi: 10.1038/s41380-021-01036-x

44. Ozamiz-Etxebarria N, Idoiaga Mondragon N, Dosil Santamaría M, Picaza Gorrotxategi M. Psychological symptoms during the two stages of lockdown in response to the COVID-19 outbreak: an investigation in a sample of citizens in northern Spain. *Front Psychol.* (2020) 11:1491. doi: 10.3389/fpsyg.2020. 01491

45. Wathelet M, Duhem S, Vaiva G, Baubet T, Habran E, Veerapa E, et al. Factors associated with mental health disorders among university students in France confined during the COVID-19 pandemic. *JAMA Netw Open.* (2020) 3:e2025591. doi: 10.1001/jamanetworkopen.2020.25591

46. Mazza C, Ricci E, Biondi S, Colasanti M, Ferracuti S, Napoli C, et al. A Nationwide survey of psychological distress among Italian people during the COVID-19 pandemic: immediate psychological responses and associated factors. *Int J Environ Res Public Health.* (2020) 17:3165. doi: 10.3390/ijerph1709 3165

47. Cénat JM, Blais-Rochette C, Kokou-Kpolou CK, Noorishad PG, Mukunzi JN, McIntee SE, et al. Prevalence of symptoms of depression, anxiety, insomnia, posttraumatic stress disorder, and psychological distress among populations affected by the COVID-19 pandemic: a systematic review and meta-analysis. *Psychiatry Res.* (2021) 295:113599. doi: 10.1016/j.psychres.2020.11 3599

48. Schultchen D, Reichenberger J, Mittl T, Weh TRM, Smyth JM, Blechert J, et al. Bidirectional relationship of stress and affect with physical activity and healthy eating. *Br J Health Psychol.* (2019) 24:315–33. doi: 10.1111/bjhp.12355

49. Dunn AL, Trivedi MH, O'Neal HA. Physical activity dose-response effects on outcomes of depression and anxiety. *Med Sci Sports Exerc.* (2001) 33(Suppl. 6):S587–97. doi: 10.1097/00005768-200106001-00027

50. Maltagliati S, Rebar A, Fessler L, Forestier C, Sarrazin P, Chalabaev A, et al. Evolution of physical activity habits after a context change: the case of COVID-19 lockdown. *Br J Health Psychol.* (2021) 26:1135–54. doi: 10.1111/bjhp. 12524

51. Tornaghi M, Lovecchio N, Vandoni M, Chirico A, Codella R. Physical activity levels across COVID-19 outbreak in youngsters of northwestern Lombardy. *J Sports Med Phys Fit.* (2021) 61:971–6. doi: 10.23736/S0022-4707.20.11600-1

52. Nguyen TT, Nguyen MH, Pham TTM, Le VTT, Nguyen TT, Luong TC, et al. Negative impacts of COVID-19 induced lockdown on changes in eating behavior, physical activity, and mental health as modified by digital healthy diet literacy and ehealth literacy. *Front Nutr.* (2021) 8:774328. doi: 10.3389/fnut.2021.774328.

53. Cervello S, Pulcini M, Massoubre C, Trombert-Paviot B, Fakra E. Do home-based psychiatric services for patients in medico-social institutions reduce hospitalizations? pre-post evaluation of a french psychiatric mobile team. *Psychiatr* Q. (2019) 90:89–100. doi: 10.1007/s11126-018-9603-6

54. Lecardeur L, Meunier-Cussac S, Dollfus S. Mobile intensive care unit: a case management team dedicated to early psychosis in France. *Early Interv Psychiatry.* (2018) 12:995–9. doi: 10.1111/eip.12674

55. Bocher R, Jansen C, Gayet P, Gorwood P, Laprévote V. [Responsiveness and sustainability of psychiatric care in France during COVID-19 epidemic]. *Encephale.* (2020) 46:S81-4. doi: 10.1016/j.encep.2020. 05.004

56. Abbas MJ, Kronenberg G, McBride M, Chari D, Alam F, Mukaetova-Ladinska E, et al. The Early Impact of the COVID-19 Pandemic on Acute Care Mental Health Services. *Psychiatr Serv.* (2021) 72:242–6. doi: 10.1176/appi.ps.20200 0467

57. Couarraze S, Delamarre L, Marhar F, Quach B, Jiao J, Avilés Dorlhiac R, et al. The major worldwide stress of healthcare professionals during the first wave of the COVID-19 pandemic - the international COVISTRESS survey. *PLoS One.* (2021) 16:e0257840. doi: 10.1371/journal.pone.025 7840

58. Chaudhary AMD, Musavi NB, Saboor S, Javed S, Khan S, Naveed S. Psychosis during the COVID-19 pandemic: a systematic review of case reports and case series. *J Psychiatr Res.* (2022) 153:37–55. doi: 10.1016/j.jpsychires.2022.06.041

59. Wynn JK, McCleery A, Novacek DM, Reavis EA, Senturk D, Sugar CA, et al. The impact of the COVID-19 pandemic on mental health and functional outcomes in veterans with psychosis or recent homelessness: a 15-month longitudinal study. *PLoS One.* (2022) 17:e0273579. doi: 10.1371/journal.pone.0273579

60. Jay JA, Garrels E, Korenis P. Psychiatric decompensation during the COVID-19 Pandemic: a literature review and case series. *Prim Care Companion CNS Disord.* (2021) 23:21cr02955. doi: 10.4088/PCC.21cr02955

61. Legrain M, Lecomte T. [Psychotropic drug consumption in France and several European countries]. *Bull Acad Natl Med.* (1997) 181:1073–84.