

OPEN ACCESS

Elena Fernández-Martínez, University of León, Spain

REVIEWED BY

María Cristina Martínez-Fernández, University of León, Spain Agustin Rodriguez Esteban, University of León, Spain

*CORRESPONDENCE

Víctor J. Villanueva-Blasco

vivillanueva@universidadviu.com

RECEIVED 16 February 2024 ACCEPTED 11 March 2024 PUBLISHED 26 March 2024

CITATION

Villanueva-Blasco VJ, González Amado B, Colomo Magaña E and Puig-Perez S (2024) Model of structural equations on the perception of aspects of school life and substance consumption as predictors of problem behavior in adolescents. Front. Psychiatry 15:1386927. doi: 10.3389/fpsyt.2024.1386927

COPYRIGHT

© 2024 Villanueva-Blasco, González Amado, Colomo Magaña and Puig-Perez. This is an open-access article distributed under the terms of the Creative Commons Attribution License (CC BY). The use, distribution or reproduction in other forums is permitted, provided the original author(s) and the copyright owner(s) are credited and that the original publication in this journal is cited, in accordance with accepted academic practice. No use, distribution or reproduction is permitted which does not comply with these terms.

Model of structural equations on the perception of aspects of school life and substance consumption as predictors of problem behavior in adolescents

Víctor J. Villanueva-Blasco^{1,2*}, Bárbara González Amado^{1,2}, Ernesto Colomo Magaña³ and Sara Puig-Perez^{1,4}

¹Faculty of Health Sciences, Valencian International University, Valencia, Spain, ²Research Group on Health and Psycho-Social Adjustment (GI-SAPS), Valencian International University, Valencia, Spain, ³Faculty of Science Education, University of Malaga, Malaga, Spain, ⁴Research Group in Psychology and Quality of Life (PsiCal), Valencian International University, Valencia, Spain

Introduction: Problematic behavior and drug use are behaviors of social concern, especially in adolescence. There are school factors that can contribute to their development or prevent them. The objective was to establish explanatory models of the relationship between various school variables with the consumption of alcohol, tobacco and cannabis; determining its direct and/or indirect relationship with problematic behaviors.

Materials and methods: The study was cross-sectional with a sample of 346 students (Main Age=14.81; 54% women) from secondary education. Structural Equation Model (SEM) were carried to analyze the relationship between the dimensions of the Scale of perception of aspects of school life and alcohol, tobacco and cannabis consume with the presence of Problematic Behavior.

Results: Problem behavior was predicted by alcohol, tobacco and cannabis consume, and binge drinking. Different aspects of school life differentially predicted problem behavior and drug use. Sense of challenge was observed as having a reciprocal predictive relationship with problem behavior. Perception of oneself at school predicts both alcohol and tobacco use; while the value given to school predicts binge drinking.

Discussion: These findings suggests that, when addressing problem behavior and drug use that affect minors in school and have repercussions on class dynamics and academic outcomes, we should not focus exclusively on these problem areas, but rather take a more integrated approach that includes modifying different school-related aspects that act as risk factors for these types of problems.

KEYWORDS

alcohol, tobacco, cannabis, problematic behaviors, school, sense of challenge, perception of oneself at school, value given to school

Introduction

Antisocial behavior is one of the most common problems in adolescence (1). Although it tends to decrease with age (2), it can lead to antisocial behavior disorders if it persists into adulthood (3).

Several studies have highlighted the connection between antisocial behavior in minors and the use of alcohol, tobacco, and cannabis (4–8). Behaviors such as deliberately damaging public property and theft have been associated with risky substance use or using multiple drugs (6, 8). The meta-analysis conducted by Bennet et al. (4) concluded that users of certain drugs were 2.8 to 3.8 times more likely to engage in criminal behavior compared to non-users, and marijuana users were 1.5 times more likely to engage in criminal behavior. Rocca et al. (9) showed a clear link between cannabis use in the past month and criminal behavior in minors aged 12 to 16, suggesting a higher tendency for diverse criminal activities compared to alcohol consumers and a 2.6 times higher likelihood of committing some form of aggression.

Scientific evidence has shown that school and family are the most influential agents of primary socialization. School can either protect or pose a risk to the development of problem behaviors (10, 11) and the use of alcohol, tobacco, and cannabis (12, 13). Greater school commitment has been negatively related to substance use and being involved in fights (14). A good relationship between teachers and students, a student's relationship with his or her classmates, opportunities for autonomy, and the clarity and consistency of rules are related to fewer behavioral problems (15, 16), given that they increase school satisfaction (17). In this regard, a positive school environment serves as a protective factor against the onset of substance use (18). Likewise, attachment or a sense of belonging to school (school attachment), a positive connection to it, and greater academic performance constitute protective factors against tobacco (19, 20) and cannabis consumption in adolescents (13, 19).

However, adolescence is a period in which academic motivation and achievement usually decrease (11). This lack of motivation, along with the punishments imposed by the school such as expulsions or suspensions, permanently affects the adolescent's sense of identity and their belief in their academic abilities (11). This favors a progressive disengagement from school and can lead to them dropping out. In this sense, low academic achievement and early school failure increase the likelihood of the onset of substance use (21) and exhibiting problematic or criminal behaviors in early adulthood (22). Likewise, these school problems are associated with issues such as loss of motivation (23), high student-to-teacher ratio (24), school and classroom environment (25), grade repetition policies (26), disciplinary measures (27), or negative peer influence and bullying experienced at school (19, 28).

Decades ago, Wight (29) proposed the need for a change from traditional teaching methods that do not foster student involvement and from the idea that not meeting competencies required by the educational system labels a student as incapable. Wight (29) argued that the existing reality had enormous repercussions on motivation, given that the teaching model laid the entire load of guilt on the students themselves. The importance of careful attention to aspects

of school life has been made evident in different studies, where analyses have linked a sense of achievement to motivation (27), school experiences (30), and student engagement with their studies (31) and where parental expectations and opinions about the role of the school are a proven factor in influencing the value that the student gives to schooling (32).

Consequently, the objective of the present study was to establish models that explain the relationship between different school variables (perception of oneself at school, the value given to school, and the sense of academic challenge) and the consumption of alcohol, tobacco, and cannabis, as well as their direct and/or indirect connection to problem behaviors. In this regard, two different explanatory models were proposed: one for alcohol consumption and binge drinking (as a pattern of abusive alcohol consumption) and another for the consumption of tobacco and cannabis. This decision was based on the high rate of alcohol consumption among adolescents compared to the lower rates of tobacco and cannabis consumption, as shown by epidemiological studies (33). In addition, there is a significant relationship between the consumption of tobacco and cannabis. Findings indicate that nine out of 10 individuals who have consumed cannabis in the last month have also consumed tobacco during this period, and four of 10 daily tobacco users have also consumed cannabis in the past 30 days (33).

Method

Study design

The study was cross-sectional with a sample of students from different schools and different grade levels of secondary education in Teruel (Spain). Four compulsory secondary education public schools were randomly selected (73.5% of the student population were enrolled in public schools). The directors of three of these four schools agreed to be part of the study.

Participants

A total of 346 participants were recruited. The age span was 13 to 17 years (M = 14.81; SD = 0.68). Sex distribution was 46% (n = 159) boys and 54% (n = 187) girls.

Instruments

Sociodemographic questionnaire

Developed ad hoc, it included data on the school, sex, and age.

Scale of perception of aspects of school life

The general scale (34) is composed of 25 items and three subscales that assess the following: a) perception of oneself at school or PO (items *a-i*, e.g., "Sometimes I am not sure about what is expected of me at school"), b) sense of challenge or SC (items

j-r, e.g., "I get a lot of satisfaction from solving the hard problems in class"), and c) value given to school or VG (items s-y, e.g., "A lot of what I do at school has nothing to do with real life"). These subscales were measured on a 5-Likert-type scale according to the level of agreement with the statements given, where 0 means totally agreed and 4 totally disagree. Cronbach's alpha in this sample was 0.73 for the PO subscale, 0.84 for the SC subscale, and 0.75 for the VG subscale.

Scale of problem behavior

The instructions of the scale (34) provide a total score of problem behavior (PB) by requesting participants to indicate the answer that best matches how often, over the past 12 months, they have done each action expressed in the statements. The variable is measured on a Likert-type scale with five choices according to the level of agreement with the statements given. Scores range from 8 to 40 points, where a higher score indicates greater problem behavior. Cronbach's alpha was 0.86 with the sample of this study.

Questionnaire on frequency of drug use

This was an *ad hoc* questionnaire that incorporated different scales to assess the frequency of alcohol consumption and binge drinking behavior over a 30-day time period. Alcohol consumption was registered using a 7-point Likert scale, as follows: 1 day (1), 2 days (2), 3 days (3), from 4 to 5 days (4), from 6 to 9 days (5), from 10 to 19 days (6), and 20 days or more (7). Regarding binge drinking behavior (BD), the 7-point Likert scale was used, as follows: none (0), one (1), two (2), three (3), four (4), five (5), and more than five times (6). Tobacco consumption (TC) was registered using a 4-point Likert scale, as follows: never (0), less than once a week (1), once a week, but not daily (2), and daily (3). Cannabis consumption (CC) was registered using a 6-point Likert scale, as follows: no day (0), 1 or 2 days (1), 3 to 5 days (2), 6 to 9 days (3), 10 to 19 days (4), and 20 or more days (5).

Procedure

The data were collected during the 2019–2020 school year, between November and December 2019. Prior to administering the questionnaires, the schools were provided with an informational letter to be used for requesting informed consent from students' legal guardians. The letter explained the voluntary nature of participation and that data were kept confidential through the use of an alphanumeric code. In the beginning, the students' teacher was asked to confirm the guardians' authorizations. Next, the study was presented to the students, briefly explaining the research and requesting their collaboration. The protocol for administering the battery of instruments was a 30- to 40-minute duration, carried out in the regular classroom during normal class hours, under supervision by the researcher.

Participation in this study was subject to the ethical standards of the Declaration of Helsinki (35) and the Spanish Organic Law 3/ 2018, dated December 5, Protection of Personal Data and the Guarantee of Digital Rights (36). The data were treated confidentially, respecting participants' privacy. The study was approved by the Ethics Committee of the University of Santiago de Compostela (Spain) and the Ethics Committee of Clinical Research of Aragon (Spain).

Statistical analysis

The data were introduced into SPSS version 26.0, from which reliability analyses were carried out for all the scales and subscales, as well as partial correlations in order to explore statistical models of the possible relationships between variables explored.

Structural equation modeling (SEM) was carried out through AMOS v.26 to analyze the relationship between the dimensions of the scale of perception of aspects of school life (VG, SC, and PO) and consumption of alcohol, tobacco, and cannabis with the presence of problem behavior. Structural equation model sensitivity was tested following Harring et al. (37) adding sex (boys vs. girls), age, and interculturality (ethnical minority yes vs. no) variables due to previous studies highlighting their relevance on alcohol, tobacco, and/or cannabis consumption (8, 38). To evaluate the fit of the SEM, the following were checked: the goodness-of-fit indices of γ^2 / df value, the comparative fit index (CFI), the goodness-of-fit index (GFI), the incremental fit index (IFI), the non-normalized fit index [Tucker-Lewis index (TLI)], the normalized fit index (NFI), and the root mean square error of approximation (RMSEA). Although the rest of the indices were examined, they are not presented in this study. It was set that a value lower than 3 shows a good fit of χ^2/df value. Moreover, the cut-off point for the other indices examined was >0.95 for the CFI, GFI, IFI, and TLI to show an optimal fit; greater than 0.90 for the NFI value (39); and less than 0.06 for the RMSEA (39).

All p-values reported are two-tailed, and the level of significance was marked at p < 0.05. When not otherwise specified, results shown are means \pm standard error of means.

Results

Correlation analyses

Results from the correlation analyses (Table 1) showed that the subscales of perception of aspects of school life (VG, SC, and PO) were correlated positively with each other. PB correlated positively with AC and BD and negatively with SC (all p < 0.01). PO and SC were negatively correlated with PB, TC, and CC within the last 30 days. Likewise, TC was positively correlated with CC in the last 30 days and with PB (all p < 0.05). Finally, the VG subscale of perception of aspects of school life was negatively correlated with PB (p < 0.01) and TC (p < 0.05) within the last 30 days, but not with CC.

TABLE 1 Descriptive data and correlation analyses between perception of aspects of school life; alcohol, tobacco, and cannabis consumption; binge drinking; and problem behaviors.

	М	SD	Perception of oneself	Sense of challenge	Value given to school	Problem behavior
Perception of oneself	34.09	4.70	-	-	-	-
Sense of challenge	31.80	6.18	0.42**	-	-	-
Value given to school	24.38	4.18	0.48**	0.68**	-	-
Problem behavior	13.88	5.63	-0.21**	-0.31**	-0.18**	-
Alcohol consumption	5.57	4.04	-0.00	-0.01	-0.01	0.18**
Binge drinking	2.22	4.62	-0.03	0.05	0.09	0.21**
Tobacco consumption	0.61	1.11	-0.23**	-0.12*	-0.12*	0.47**
Cannabis consumption	0.24	0.82	-0.17**	-0.13*	-0.10	0.35**

M. mean; SD, standard deviation.

Structural equation model with alcohol and binge drinking variables

A SEM was tested on which the subscales of perception of aspects of school life (VG, SC, and PO) and alcohol behavior (AC and BD) predict PB. Considering the direct relationship observed between SC and PB on correlation analyses, the possible mediatory role of alcohol behavior (AC and BD) was explored only in the relationship of VG and PO with PB. Considering that the chisquared test $[\chi^2(4) = 3.54, p = 0.47]$ can be biased due to sample size or other factors, the corrected measure was used considering the degrees of freedom ($\chi^2/df = 0.886$), which showed a good model fit, as it was less than 3. In this line, the other fit indices confirmed an optimal fit model with a CFI value > 0.999, a GFI of 0.997, an IFI > 0.999, a TLI > 0.999, and an NFI of 0.994. Therefore, all of them showed values higher than the cut-off stated. Regarding the RMSEA, it showed a value < 0.01, which reflects a good model fit. The model tested was explored based on correlation analyses performed previously and is shown in Figure 1. No significant changes were observed in the model estimates when sex, age, and interculturality were introduced as control variables. Therefore, we

Perception of Oneself Alcohol Consumption (e2 Value Given to Schoo Binge Drinking Sense of Challenge Problem Behavior (e3) Structural equation model (SEM): aspects of school life, alcohol consumption, binge drinking, and problem behavior

can infer that there are no confounding effects. The covariance estimated between the three subscales of the Scale of perception of aspects of school life (VG, SC and PO) showed a positive and significant correlation (see Table 2).

Table 3 shows the weight of the hypothesized regression in detail. All significant relationships shown in the table are those indicated in Figure 2, meaning that only SC showed a negative direct relationship with PB. There was no significant direct relationship of VG and PO with PB. Notwithstanding, SC, VG, and PO showed a significant and negative join effect over PB. Regarding indirect relationships, PO was indirectly related to PB in two ways: i) being negatively related to AC, which in turn was positively related to PB, and ii) being negatively related to AC, which was positively related to BD, which in turn was positively related to PB. In contrast, VG was related to PB only through its positive relationship to BD, which was positively related to PB. No significant relationships were found between VG and AC.

Structural equation model with tobacco and cannabis variables

The SEM tested the direct and indirect relationships of the scale of perception of aspects of school life (VG, SC, and PO) to PB through TC and CC through three paths: i) direct relationship of VG, SC, and PO with PB; ii) indirect relationship of VG, SC, and PO with PB through TC; and iii) indirect relationship of PB through TC and CC. Considering that the chi-squared test $[\chi^2(3) = 2.66, p = 0.45]$ can be biased due to sample size or other, the corrected measure was used taking into account the degrees of freedom ($\chi^2/df = 0.888$), which showed a good model fit, as it was less than 3. In this line, the other fit indices confirmed an optimal fit model with a CFI value >0.999, a GFI of 0.997, an IFI >0.999, a TLI >0.999, and an NFI of 0.995. Therefore, all of them showed values higher than the cut-off stated. Regarding the RMSEA, it showed a value of <0.001, which reflects a good model fit. The model tested was explored based on correlation analyses performed previously and is shown in Figure 3. No significant changes were observed in the model estimates when

^{*}p < 0.05. **p < 0.01.

TABLE 2 Covariance weights of the hypothesized relationships.

Relationships between covariances			Covariance weight				
			Estimate	SE	CR	р	
Sense of challenge	↔	Perception of oneself	9.480	1.171	8.099	***	
Perception of oneself	↔	Value given to school	17.570	1.677	10.476	***	
Sense of challenge	↔	Value given to school	12.290	1.692	7.262	***	

SE standard error: CR critical ratio

sex, age, and interculturality were introduced as control variables. Therefore, we can infer that there are no confounding effects.

Figure 4 shows the model tested with values of the estimated parameters in the model after its re-specification. The correlation parameters, covariance, regression weights, and percentage of variance were collected. Only significant relationships were marked in the figure, with all of them significantly different from zero.

Table 4 shows covariance estimated between the three subscales of the scale of perception of aspects of school life (VG, SC, and PO). All correlations showed were significant.

Table 5 shows the weight of the hypothesized regression in detail. All the relationships shown in Table 5 are those indicated in Figure 4, and all of them were significant, meaning that only SC showed a negative direct relationship with PB. There was no significant direct relationship of VG and PO with PB. However, VG, PO, and SC had a significant and negative join effect over PB. Regarding indirect relationships, PO was indirectly related to PB in two ways: i) being negatively related to TC, which in turn was positively related to PB, and ii) being negatively related to TC, which was positively related to CC, which in turn was positively related to PB. In contrast, there were no significant indirect relationships of VG and SC with PB through TC and/or CC.

TABLE 3 Regression weights of the hypothesized relationships.

Discussion

The objective of the present study was to establish models that explain the relationship between different school variables (perception of oneself at school, the value given to school, and the sense of academic challenge) and the consumption of alcohol, tobacco, and cannabis, as well as their direct and/or indirect connection to problem behaviors. The findings confirm the relevance of various aspects of school life that predict both drug use and problem behavior. This finding clearly highlights the need to complement student-focused interventions with structural interventions related to the prevailing educational model as well as with school environmental characteristics, such as school policy.

In consonance with previous literature, problem behavior was predicted by alcohol, tobacco, and cannabis consumption and binge drinking (3, 5, 40, 41). However, different aspects of school life differentially predicted problem behavior and drug use. Our results thus concur with findings from other studies, where sense of challenge was observed as having a reciprocal predictive relationship with problem behavior (17, 42, 43). For its part, selfperception at school predicts both alcohol and tobacco consumption, while the value given to school predicts binge

Relationships between variables			Regression weight				
			Estimate	SE	CR	p	
РВ	←	SC	-0.245	0.040	-6.044	***	
AC	←	РО	-0.046	0.022	-2.028	*	
AC	←	VG	-0.004	0.025	-0.161	0.872	
BD	←	AC	0.203	0.020	9.957	***	
BD	←	VG	0.019	0.010	1.987	*	
BD	←	РО	-0.017	0.009	-1.984	*	
РВ	-	AC	0.755	0.165	4.580	***	
РВ	(BD	2.450	0.381	6.423	***	

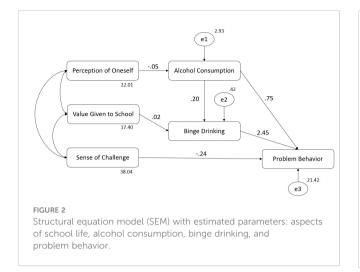
PB, problem behavior; SC, sense of challenge; VG, value given to school; PO, perception of oneself at school; AC, alcohol consumption in the last 30 days; BD, binge drinking in the last 30 days; SE, standard error; CR, critical ratio

Meaning of arrow: direction of the relationship.

^{***}p < 0.001.

^{*}p < 0.05.

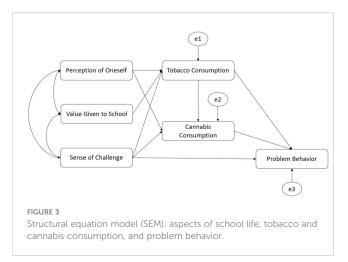
^{***}p < 0.001

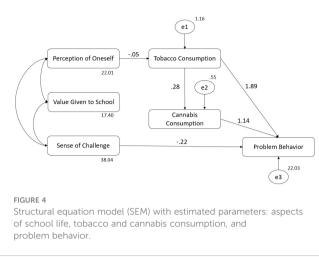


drinking. These findings are new compared to the existing literature. It would be interesting to further study and confirm this relationship, as well as explore its explanation.

These findings suggest that, when addressing problem behavior and drug use that affect minors in school and have repercussions on class dynamics and academic outcomes, we should not focus exclusively on these problem areas but rather take a more integrated approach that includes modifying different school-related aspects that act as risk factors for these types of problems.

If perception of school-related aspects is a factor that favors or discourages the presence of antisocial behaviors and drug use, then the educational act cannot focus only on (cognitive) academic achievement and outcomes. This would be a partial view of educational reality; in the case of school failure, it contributes to a loss of expectations and rejection toward school (44), encouraging the appearance of antisocial behaviors in the educational context. Instead, one should work on students' identity construction (45) through the implementation of attitudes that create a positive predisposition toward education and give priority to students' perceived self-efficacy (46) and interests (47). However, as Wang and Eccles (48) maintain, schools are not always able to satisfy the psychological needs of adolescents.





Concerning how to foster student engagement in school, Sciarra and Seirup (49) indicated that this is strongly related to context variables, such as a) the size of the school, where small is preferable; b) class size, where a smaller number of students per classroom is beneficial; c) the type of teaching methodology and relational dynamics in the classroom, with preference to cooperative dynamics that emphasize shared responsibility, common goals, and decisions by consensus; d) power relations in the classroom, where there is clarity and flexibility of rules, and student–teacher roles are oriented toward cooperation and teacher support; and e) other aspects like acceptance of classmates, and assignments and learning that relate to real life.

The job of the school, then, is not limited exclusively to propaedeutic purposes pertaining to academic achievement and the acquisition of practical capacities of a vocational sort (50), but it involves learning that prepares one for life and makes life meaningful (51-53). If school is to provide training for life, it cannot be detached from it. Schools face the challenge of consolidating educational designs that are founded on a community-wide morality (54). In this way, our aim is to incorporate educational theories that encourage students' involvement in the formative process from a whole-person perspective (considering social, affective, and cognitive aspects), including theories of participatory education (29), education for social change (55), personalized education (56), and education adapted to the 21st century (57). For learners to have a share in their own progress and achievement has a positive impact on the selfimage they acquire in the educational sphere, in their motivation toward the teaching-learning process, and in their perception of school. This fact encourages a positive evaluation of the school context, benefitting social reality in two realms: the academic, where society becomes equipped with greater competencies, tools, and skills for dealing with the different problems and difficulties that life presents; and the ethical-moral, reducing behaviors that negatively affect peaceful coexistence between persons and the values that they hold (freedom, tolerance, justice, respect, etc.).

In the face of substance use or problem behavior, educational institutions tend to implement measures aimed at modifying students' behavior. These measures place the students themselves as the focus of the problem, as the sole responsible parties for their conduct, thus fostering the development of stigma as problematic

TABLE 4 Covariance weights of the hypothesized relationships.

Relationships between covariances			Covariance weight				
			Estimate	SE	CR	р	
Sense of challenge	↔	Perception of oneself	12.290	1.692	7.262	***	
Perception of oneself	↔	Value given to school	9.480	1.171	8.099	***	
Sense of challenge	↔	Value given to school	17.570	1.677	10.476	***	

SE, standard error; CR, critical ratio.

TABLE 5 Regression weights of the hypothesized relationships.

Relationships between va	Regression weight					
			Estimate	SE	CR	р
Tobacco consumption	(Perception of oneself	-0.051	0.014	-3.577	***
Tobacco consumption	(Value given to school	0.002	0.020	0.101	0.920
Tobacco consumption	(Sense of challenge	-0.007	0.013	-0.530	0.596
Cannabis consumption	(Tobacco consumption	0.278	0.037	7.493	***
Cannabis consumption	(Perception of oneself	-0.011	0.010	-1.124	0.261
Cannabis consumption	(Sense of challenge	-0.008	0.007	-1.126	0.260
Problem behavior	(Tobacco consumption	1.887	0.250	7.556	***
Problem behavior	(Cannabis consumption	1.138	0.339	3.357	***
Problem behavior	(Sense of challenge	-0.218	0.041	-5.257	***

SE, standard error; CR, critical ratio.

Meaning of arrow: direction of the relationship.

students. However, educational institutions have a significant responsibility in deciding which preventive programs to incorporate into their policy. A recent systematic review of school-based preventive programs in Spain (58) indicates that only 37.5% are evaluated. This translates into an inadequate response or unknown effect regarding a health issue, such as substance use, which also predicts problem behavior. Consequently, educational institutions should only incorporate classroom interventions with proven efficacy in preventive programs. Likewise, antismoking school policies were considered a relevant factor in reducing the relationship between antisocial peers and tobacco consumption. It moderates that relationship through monitoring and sanctioning smoking behaviors while students are on campus and influencing their attitudes toward tobacco consumption (20).

In conclusion, interventions in the school context must focus not only on the subjective or personal characteristics of students but also on school environment factors.

Regarding study limitations, on the one hand, there are limitations relating to the sample, its size, and geographic origin. It would be interesting to obtain results from other geographic regions, as well as work with a larger sample. On the other hand, while we have realized a cross-sectional study, it would be useful to carry out longitudinal studies that provide an understanding of the

relational dynamics of these variables throughout the entire developmental period of adolescence. Critical approaches sustain that research on learning and school cannot overlook questions such as school values and activities, even though this creates enormous difficulties for analysis. For this reason, we consider it equally important to include these variables in future studies.

Data availability statement

The raw data supporting the conclusions of this article will be made available by the authors, without undue reservation.

Ethics statement

The studies involving humans were approved by Committee of Ethics of the University of Santiago de Compostela (Spain) and the Ethics Committee of Clinical Research of Aragon (CEICA) (Spain). The studies were conducted in accordance with the local legislation and institutional requirements. Written informed consent for participation in this study was provided by the participants' legal guardians/next of kin.

^{***}p < 0.001.

^{***}p < 0.001.

Author contributions

VV: Conceptualization, Data curation, Investigation, Writing – original draft, Writing – review & editing, Funding acquisition, Methodology, Project administration, Resources, Software, Supervision, Validation, Visualization. BG: Visualization, Writing – original draft, Writing – review & editing. EC: Writing – original draft, Writing – review & editing, Conceptualization. SP: Writing – original draft, Writing – review & editing, Data curation, Formal analysis, Software, Supervision, Validation, Visualization.

Funding

The author(s) declare that no financial support was received for the research, authorship, and/or publication of this article.

References

- 1. Sawyer AM, Borduin CM, Dopp AR. Long-term effects of prevention and treatment on youth antisocial behavior: A meta-analysis. *Clin Psychol Rev.* (2015) 42:130–44. doi: 10.1016/j.cpr.2015.06.009
- 2. Moffitt T. Male antisocial behaviour in adolescence and beyond. *Nat Hum Behav.* (2018) 2:177–86. doi: 10.1038/s41562-018-0309-4
- 3. Goldstein RB, Chou SP, Saha TD, Smith SM, Jung J, Zhang H, et al. The epidemiology of antisocial behavioral syndromes in adulthood: Results from the National Epidemiological Survey on Alcohol and Related Conditions-III. *J Clin Psychiatry.* (2017) 78:90–8. doi: 10.4088/JCP.15m10358
- 4. Bennet T, Holloway K, Farrington D. The statistical association between drug misuse and crime: A meta-analysis. *Agress Violent Behav.* (2008) 13:107–18. doi: 10.1016/j.avb.2008.02.001
- 5. Mason MJ, Zaharakis NM, Rusby JC, Westling E, Light JM, Mennis J, et al. A longitudinal study predicting adolescent tobacco, alcohol and cannabis use by behavioral characteristics of close friends. *Psychol Addict Behav.* (2017) 31:712–20. doi: 10.1037/adb0000299
- 6. Pérez E, Ruiz S. El consumo de sustancias como factor de riesgo para la conducta delictiva: Una revisión sistemática. *Acción Psicológica*. (2017) 14:33–50.
- 7. Tielbeek JJ, Vink JM, Polderman TJC, Popma A, Posthuma D, Verweij KJH. Genetic correlation of antisocial behavior with alcohol, nicotine and cannabis use. *Drug Alcohol Depend.* (2018) 187:296–9. doi: 10.1016/j.drugalcdep.2018.03.020
- 8. Villanueva VJ, Eslava D, Vázquez A, González-Amado B. Perfiles de menores policonsumidores de drogas y su relación con la conducta antisocial: Orientaciones para la prevención. *Informació Psicològica*. (2019) 117:17–31.
- 9. Rocca G, Verde A, Gatti U. Impact of alcohol and cannabis use on juvenile delinquency: Results from an International Multi-City study (ISRD3). *Eur J Crim Pol Res.* (2019) 25:259–71. doi: 10.1007/s10610-019-09413-7
- 10. Kilgus SP, Izumi JT, von der Embse NP, Van Wie MP, Eklund K, Taylor CN, et al. Co-occurrence of academic and behavioral risk within elementary schools: Implications for universal screening practices. *Sch Psychol Q.* (2019) 34:261–70. doi: 10.1037/spq0000314
- 11. Wang C, Xia Y, Li W, Wilson SM, Bush K, Gary P. Parenting behaviors, adolescent depressive symptoms and problem behavior: The role of self-esteem and school adjustment difficulties among Chinese adolescents. *J Fam Issues.* (2014) 37:520–42.
- 12. Frobel W, Grafe N, Meigen C, Vogel M, Hiemisch A, Wieland K, et al. Substance use in childhood and adolescence and its associations with quality of life and behavioural strengths and difficulties. *BMC Public Health*. (2022) 22:275. doi: 10.1186/s12889-022-12586-2
- 13. Novak M, Maglica T, Paic MR. School, family, and peer predictors of adolescent alcohol and marijuana use. *Drugs Educat Prev Policy*. (2022) 30:486–96. doi: 10.1080/09687637.2022.2073869
- 14. Mihic J, Skinner M, Novak M, Feric M, Kranzelic V. The importance of family and school protective factors in preventing the risk behaviors of youth. *Int J Environ Res Public Health*. (2022) 19:1630. doi: 10.3390/ijerph19031630
- 15. Duong MT, Pullmann MD, Buntain-Ricklefs J, Lee K, Benjamin KS, Nguyen L, et al. Brief teacher training improves student behavior and student–teacher relationships in middle school. *Sch Psychol.* (2019) 34:212–21. doi: 10.1037/spq0000296

Conflict of interest

The authors declare that the research was conducted in the absence of any commercial or financial relationships that could be construed as a potential conflict of interest.

Publisher's note

All claims expressed in this article are solely those of the authors and do not necessarily represent those of their affiliated organizations, or those of the publisher, the editors and the reviewers. Any product that may be evaluated in this article, or claim that may be made by its manufacturer, is not guaranteed or endorsed by the publisher.

- 16. Prince D, Nurius PS. The role of positive academic self-concept in promoting school success. *Child Adolesc Ment Health.* (2014) 43:145–52. doi: 10.1016/j.childyouth.2014.05.003
- Varela JJ, Zimmerman MA, Ryan AM, Stoddard SA, Heinze JE, Alfaro J. Life satisfaction, school satisfaction and school violence: A mediation analysis for Chilean adolescent victims and perpetrators. *Child Indic Res.* (2018) 11:487–505. doi: 10.1007/ s12187-016-9442-7
- 18. Daily SM, Mann MJ, Lilly CL, Bias TJ, Smith ML, Kristjansson AL. School climate as a universal intervention to prevent substance use initiation in early adolescence: A longitudinal study. *Health Educ Behav*. (2020) 47:402–11. doi: 10.1177/1090198120914250
- 19. Gaete J, Araya R. Individual and contextual factors associated with tobacco, alcohol, and cannabis use a mong Chilean adolescents: A multilevel study. *J Adolesc*. (2017) 56:166–78. doi: 10.1016/j.adolescence.2017.02.011
- 20. Harris H-SK, Chun J. Analyzing multilevel factors underlying adolescent smoking behaviors: The roles of friendship network, family relations, and school environment. *J Sch Health*. (2018) 88:434–43. doi: 10.1111/josh.12630
- 21. Piko BF, Kovács E. Do parents and school matter? Protective factors for adolescent substance use. *Addict Behav.* (2010) 35:53–6. doi: 10.1016/j.addbeh.2009.08.004
- 22. Henry KL, Knight KE, Thornberry TP. School disengagement as a predictor of dropout, delinquency, and problem substance use during adolescence and early adulthood. *J Youth Adolesc.* (2012) 41:156–66. doi: 10.1007/s10964-011-9665-3
- 23. Martín JC, Alemán JA, Marchena R, Santana R. El contexto familiar del alumnado en riesgo de abandono escolar temprano según la tipología familiar. *Profr Rev Curric Forma Profr.* (2015) 19:246–63.
- 24. Benito A. La LOE ante el fracaso, la repetición y el abandono escolar. Rev Iberoamericana Educación. (2007) 43:1–7.
- 25. Mora AJ. Determinantes del abandono escolar en Cataluña: más allá del nivel socio-económico de las familias. *Rev Educación*. (2010) 1:171–90.
- 26. Recio M, de la Cruz M. El abandono educativo temprano (AET): Evolución y colectivos afectados. Avances Supervisión Educativa. (2011) 14):1–17.
- 27. Montes A. En la encrucijada. Factores de desenganche y reenganche educativo en la trayectoria de seis jóvenes en Cataluña (España). *Inguruak*. (2016) 61:1–22. doi: 10.18543/inguruak-61-2016
- 28. Horcas V, Bernard JC, Martínez I. ¿Sueña la juventud vulnerable con trabajos precarios? La toma de decisiones en los itinerarios de (In/ex)clusión educativa. *Profr Rev Curric Forma Profr.* (2015) 19:210–25.
- 29. Wight AR. Participative education and the inevitable revolution. US: Colorado: Center for Research and Education (1970). doi: 10.1002/j.2162-6057.1970.tb00864.x
- 30. López A, Porres A, Durán N, Moltó OJ, Díaz G, Simó N, et al. Tránsitos epistemológicos y metodológicos en una investigación sobre el abandono escolar en la Educación Secundaria a partir del encuentro con los jóvenes. *Rev Educación*. (2013) 360:624–44.
- 31. Antelm AM, Gil AJ, Cacheiro ML, Pérez E. Causas del fracaso escolar: un análisis desde la perspectiva del profesorado y del alumnado. *Enseñanza Teaching*. (2018) 36:129–49.

- 32. Rodríguez C, Blanco N. Diferencias de género, abandono escolar y continuidad en los estudios. *Rev Iberoamericana Educación*. (2015) 68:59–78.
- 33. Observatorio Español de las Drogas y las Adicciones. In: *Informe 2023. Alcohol, tabaco y drogas ilegales en España.* Ministerio de Sanidad. Delegación del Gobierno para el Plan Nacional sobre Drogas, Madrid. 270 p.
- 34. Agencia Antidroga de la Comunidad de Madrid & Observatorio Europeo de Drogas y Toxicomanias. Banco de instrumentos para la evaluación de intervenciones preventivas. Madrid: Agencia Antidroga de la Comunidad de Madrid (2003).
- 35. World Medical Association. Declaration of Helsinki. Ethical principles for medical research involving human subjects. *JAMA*. (2013) 310:2191–4. doi: 10.1001/jama.2013.281053
- 36. Spanish Organic Law 3/2018, dated December 5th, Protection of Personal Data and the Guarantee of Digital Rights. Available at: https://www.boe.es/eli/es/lo/2018/12/05/3 (Accessed 14 May 2021).
- 37. Harring JR, McNeish DM, Hancock GR. Using phantom variables in structural equation modeling to assess model sensitivity to external misspecification. *psychol Methods*. (2017) 22:616–21. doi: 10.1037/met0000103
- 38. Fisher S, Zapolski TC, Sheehan CH, Barnes-Najor J. Pathway of protection: Ethnic identity, self-esteem, and substance use among multiracial youth. *Addictive Behav.* (2017) 72:27–32. doi: 10.1016/j.addbeh.2017.03.003
- 39. Hu LT, Bentler PM. Cutoff criteria for fit indexes in covariance structure analysis: Conventional criteria versus new alternatives. *Struct Equation Modeling*. (1999) 6:1–55. doi: 10.1080/10705519909540118
- 40. Matuszka B, Bácskai E, Czobor P, Gerevich J. Physical Aggression and concurrent alcohol and tobacco use among adolescents. *Int J Ment Health Addict*. (2016) 15:90–9. doi: 10.1007/s11469-015-9630-6
- 41. Weiss B, Nguyen T, Trung L, Ngo V, Lau A. Tobacco smoking and antisocial deviance among Vietnamese, Vietnamese-American, and European-American adolescents. *J Abnorm Child Psychol.* (2019) 47:59–69. doi: 10.1007/s10802-018-0416-8
- 42. Smokowski PR, Guo S, Evans C, Wu Q, Rose RA, Bacallao M, et al. Risk and protective factors across multiple microsystems associated with internalizing symptoms and aggressive behavior in rural adolescents: modeling longitudinal trajectories from the rural adaptation project. *Am J Orthopsychiatry*. (2016) 87:94–108. doi: 10.1037/ort0000163

- 43. Wang MT, Fredricks J. The reciprocal links between school engagement, youth problem behaviors and school dropout during adolescence. *Child Dev.* (2014) 85:722–37. doi: 10.1111/cdev.12138
- 44. Adame MT, Salvá F. Abandono escolar prematuro y transición a la vida activa en una economía turística: el caso de Baleares. *Rev Educación*. (2010) 351):185–210.
- 45. Nodding N. Philosophy of Education. New York: Routledge (2016). 304p.
- 46. Britner SL, Pajares F. Sources of science self-efficacy beliefs of middle school students. J Res Sci Teach. (2006) 43:485–99. doi: 10.1002/(ISSN)1098-2736
- 47. Swarat S, Ortony A, Revelle W. Activity matters: Understanding student interest in school science. *J Res Sci Teach*. (2012) 49:515–37. doi: 10.1002/tea.21010
- 48. Wang MT, Eccles JS. School context, achievement motivation, and academic engagement: A longitudinal study of school engagement using a multidimensional perspective. *Learn Instr.* (2013) 28:12–23. doi: 10.1016/j.learninstruc.2013.04.002
- 49. Sciarra D, Seirup H. The multidimensionality of school engagement and math achievement among racial groups. *Prof Sch Cours.* (2008) 11:218–28. doi: 10.5330/PSC.n.2010-11.218
- 50. Prieto B. El camino desde la vulnerabilidad escolar hacia el desenganche educativo. El papel de las escuelas de segunda oportunidad en la estrategia contra el abandono educativo. *Profr Rev Curric Forma Profr.* (2015) 19:110–25.
- 51. Bermejo J. El sentido de la vida en clave educativa. Propuestas pedagógicas. Bordón. (2019) 71:9–21.
- $52.\ Freedman\ P.\ Flow$ and educating for life. Encounter: Educ Mean Soc Justice. (2010) 10:17–22.
- 53. Schinkel A, Reuyter DJ, Aviram A. Education and life's meaning. *J Philosophy Educ.* (2015) 50:398–418.
 - 54. Esteban F. Ética del profesorado, Barcelona; Herder (2018), p. 152.
 - 55. Freire P. Pedagogía del oprimido. Madrid: Siglo XXI (1970). p. 232.
 - 56. García Hoz V. Educación personalizada en la familia. Madrid: Rialp (1988). 380 p.
- 57. Brown B. Twenty first century skills: A Bermuda college perspective. $Voices\ Education.\ (2015)\ 1:58-64.$
- 58. Medina-Martínez J, Villanueva-Blasco VJ. Prevention versus pseudo-prevention: a systematic review of school drug prevention and its indexing in best practice portals. *Int J Ment Health Addict.* (2023). doi: 10.1007/s11469-023-01122-x